
# THE ATTITUDE OF THE SECOND GRADE STUDENTS TOWARD THE USE OF WORKSHEET IN LEARNING ENGLISH AT SMK KOMPUTER MUTIARA ILMU MAKASSAR



#### **A Thesis**

Submitted in Partial Fulfillment of the Requirements for the Degree of Sarjana Pendidikan in English Education Department of Tarbiyah and Teaching Science Faculty of

**UIN Alauddin Makassar** 

UNIVERSITAS ISLAM NEGERI

ALAUBY: DIN

**MUHAMMAD BUDYATNA S** 

Reg. Number: 20400112036

ENGLISH EDUCATION DEPARTMENT
TARBIYAH AND TEACHING SCIENCE FACULTY
ALAUDDIN STATE ISLAMIC UNIVERSITY
MAKASSAR
2016

#### PERNYATAAN KEASLIAN SKRIPSI

Mahasiswa yang bertanda tangan di bawah ini:

Nama : Muhammad Budyatna S

NIM : 20400112036

Tempat/Tgl.Lahir : Sinjai, 22 Mei 1994

Jur/ Prodi/ Konsentrasi : Pendidikan Bahasa InggrisFakultas/ Program : Tarbiyah and Keguruan/ S1

Judul : The Attitude of the Second Grade Students toward

the Use of Worksheet in Learning English at SMK

Komputer Mutiara Ilmu Makassar

Menyatakan dengan sesungguhnya dan penuh kesadaran bahwa skripsi ini adalah hasil karya sendiri. Jika di kemudian hari terbukti bahwa skripsi ini merupakan duplikat, tiruan, plagiat, atau buatan orang lain, sebagian atau seluruhnya, maka gelar yang diperoleh karenanya batal demi hukum.



Muhammad Budyatna S NIM. 20400112036

#### PERSETUJUAN PEMBIMBING

Pembimbing penulisan skripsi saudara Muhammad Budyatna S, NIM. 20400112036, mahasiswa Jurusan Pendidikan Bahasa Inggris pada Fakultas Tarbiyah dan Keguruan UIN Alauddin Makassar, setelah dengan seksama meneliti dan mengoreksi skripsi yang bersangkutan dengan judul "The Attitude of the Second Grade Students toward the Use of Worksheet in Learning English at SMK Komputer Mutiara Ilmu Makassar", memandang bahwa skripsi tersebut telah memenuhi syarat-syarat ilmiah dan dapat disetujui untuk diajukan ke sidang munaqasyah.

Demikian persetujuan ini diberikan untuk dipergunakan dan diproses selanjutnya.

Makassar, Februari 2017

**Pembimbing I** 

UNIVERSITAS ISLAM NEGER Pembimbing II

ALAUDDU M A K A S S A R

<u>Dr. H. Wahyuddin Naro, M.Hum.</u> NIP. 19671231 199303 1 030 Andi Asmawati, S.Pd., M.Pd. NUPN. 9920100351

#### ACKNOWLEDGEMENT



Alhamdulillahi Robbil Alamin. The researcher praises his highest gratitude to the almighty Allah SWT., who has given His blessing, mercy, health, and inspiration to complete this thesis. Salam and Shalawat are due to the highly chosen Prophet Muhammad saw., His families and followers until the end of the world.

Further, the researcher also expresses sincerely unlimited thanks and his beloved parents (**Drs. Syamsul Bahri – Rosmiati**) for their affection, prayer, financial, motivation and sacrificed for his success, and their sincere and pure love. The researcher considers that in carrying out the research and writing this thesis, many people have also contributed their valuable guidance, assistance, and advices for his completion of this thesis. They are:

- 1. **Prof. Dr. H. Musafir Pababbari, M. Si.,** as the Rector of Alauddin State Islamic University of Makassar, who has given a big inspiration for the researcher.
- 2. **Dr. H. Muhammad Amri, Lc., M. Ag.,** the Dean of Tarbiyah and Teaching Science Faculty of UIN Alauddin Makassar, who has given motivation for the researcher.
- 3. Dr. Kamsinah, M. Pd.I and Sitti Nurpahmi, S. Pd., M. Pd. as the Head and Secretary of English Education Department of Tarbiyah and Teaching Science Faculty of UIN Alauddin Makassar, who has given guidance and advice for the researcher.

- 4. Dr. H. Wahyuddin Naro, M.Hum. as the first consultant and Andi Asmawati, S. Pd., M. Pd. as the second consultant who have given their really valuable time and patience, support, assistance, advices and guided the researcher during this thesis writing
- 5. The most profound thanks delivered to all the lecturers of English Education Department and all the staffs of Tarbiyah and Teaching Sciences faculty at Alauddin State Islamic University of Makassar for their multitude of lesson, lending a hand, support and guidance during the researcher's studies.
- 6. **Dr. H. Akmal Umar, S.E., M.M.** as the Headmaster and **Rahmat Raeh Wahyudi, S.Pd.** as the English teacher of SMK Komputer Mutiara Ilmu

  Makassar, who give his time, guidance, and advice during the research and also big thanks to all the second grade students of SMK Komputer Mutiara

  Ilmu Makassar in academic year 2016-2017 who gave their time so willingly to participate in his research.
- 7. The researcher's beloved brother and sister **Arman**, **Sudirman**, **Syamsinar**, **Lutfiah Intan S** and all of his family for their attention, support, and love.
- 8. The researcher's best friends Umie Kalsum Salpidata, Eka Fitriani, Syarifah Nurul Mulyana, Syarif al-Qadri, Surya Andi Pasingringi, Muh. Rizky Fadhil, Arif Budianto, Yusri Mustamin, Nur Fadhilah SM, and Andi Muhammad Qadri for their support and solidarity.

- 9. Special thanks to researcher's beloved classmates in PBI 1-2 and all my friends in PBI 2012 (Invincible) who could not be mentioned here. Thanks for sincere friendship and assistance during the writing of this thesis
- 10. The researcher's brothers and sisters in **New Generation Club** (**NGC**) thanks for brotherhood and solidarity in studying English.
- 11. All of the people around the researcher's life whom could not be mentioned one by one by researcher who has given a big inspiration, motivation, spirit, *do'a* for him.

The researcher realizes that, the writing of this thesis is far from perfect. Remaining errors are the researcher's own; therefore, constructive criticisms and suggestions will be highly appreciated. May all our efforts are blessed by Allah SWT. Amin.

Makassar, Februari 2017

INIVERSITAS ISLAM NEGE The researcher,




Muhammad Budyatna S NIM,20400112036

# TABLE OF CONTENTS

TITLE PAGE		i
PERNYATAAN KE	ASLIAN SKRIPSI	ii
PERSETUJUAN PE	EMBIMBING	iii
ACKNOWLEDGEN	MENT	iv
TABLE OF CONTE	ENTS	vii
LIST OF TABLES.		ix
LIST OF APENDIC	CES	хi
ABSTRACT		xii
CHAPTER I INT	RODUCTION	1
	A. Background	1
	B. Research Problems	
	C. Research Objectives	4
	D. Research Significances	
	E. Research Scope	5
	F. Operational Definition of Term	5
CHAPTER II RE	VIEW OF RELATED LITERATURE	6
	A. Previous Related Research Findings	6
Λ	B. Some Pertinent Ideas	
	The Concept of Attitude	7
	2. The Concept of Worksheet	12
CHAPTER III RI	ESEARCH METHOD	17
	A. Research Design	
	B. Research Participants	
	C. Research Instrument	
	D. Data Collection Procedure	18
	E. Data Analysing Technique	19

CHAPTER IV FIND	INGS AND DISCUSSIONS	22
A.	Findings	22
	Discussions	
CHAPTER V CONC	LUSION AND SUGGESTION	41
A.	Conclusion	41
B.	Suggestion	41
BIBLIOGRAPHY		42
APPENDICES		44
CURRICULUM VITAE.		58



# LIST OF TABLES

	Pag	e
Table 4.1	Like studying English by using worksheet	22
Table 4.2	Did not like studying English by using worksheet	23
Table 4.3	Like studying the part of mastering the materials which	
	are presented in the worksheet	23
Table 4.4	Did not like studying the part of mastering the materials which	
	are presented in the worksheet	24
Table 4.5	Prefer to study the part of students' exercising which	
	are presented in the worksheet	25
Table4.6	Did not likes to study the part of students' exercising which	
	are presented in the worksheet	26
Table4.7	Will be easier to understand the materials' examples	
	in the worksheet	27
Table 4.8	Would not is easier to understand the materials' examples	
	in the worksheet	28
Table 4.9	Like doing exercises in the form of arranging words	
	and multiple choice	29
<b>Table 4.10</b>	MAKASSAR	
	and multiple choices	30
<b>Table 4.11</b>	Like doing exercises in the form of filling the tables	30
Table 4.12	Did not like doing exercises in the form of filling the table	31
<b>Table 4.13</b>	Like studying English by using worksheet because it can	
	increasethe ability in vocabulary	32

<b>Table 4.14</b>	Did not like studying English by using worksheet because it can		
	increase the ability in vocabulary	33	
<b>Table 4.15</b>	Like studying English by using worksheet because it can		
	Increase the skill in reading and writing	34	
<b>Table 4.16</b>	Did not like studying English by using worksheet because it		
	can increase the skill in reading and writing	35	
<b>Table 4.17</b>	Like studying English by using worksheet because it		
	can increase theskill in speaking and listening	.36	
<b>Table 4.18</b>	Did not like studying English by using worksheet because it		
	can increase the skill in speaking and listening	37	
<b>Table 4.19</b>	Like the teacher's way in explaining the materials in		
	the worksheet shortly and clearly	38	
<b>Table 4.20</b>	Did not like the teacher's way in explaining the materials in the		
	worksheet shortly and clearly	39	



# LIST OF APPENDICES

APPENDIX A. Instrument of the Research
APPENDIX B. Questionnaire result of the students
APPENDIX C.Table of The Students' Score
APPENDIX D.Documentation



#### **ABSTRACT**

Name : Muhammad Budyatna S

**Reg. Number** : 20400112036

Department : English Education Department Faculty : Tarbiyah and Teaching Science

Title : The Attitude of the Second Grade Students toward the

Use of Worksheet in Learning English at SMK Komputer

Mutiara Ilmu Makassar

Consultant I : Dr. H. Wahyuddin Naro, M.Hum.

Consultant II : Andi Asmawati, S.Pd., M.Pd.

The purpose of this study is to find out the students' attitude toward the use of worksheet in learning English at the second grade students of SMK Komputer Mutiara Ilmu Makassar in academic year 2016/2017. The method used in this study was descriptive quantitative method. The data collected were analyzed by usingformula P=F/N x 100% to look for the students response percentage, and then presented in thetable percentage of students' attitude.

The population of this research wasthe second grade students of SMK Komputer Mutiara Ilmu Makassar which consisted of 102 students. The sample of the research consisted of 30 students (IX RPL I) which were taken by using cluster sampling. The instrument used to get data in this research was a questionnaire about the students' response to the second grade of SMK Komputer Mutiara Ilmu Makassar. The questionnaire was in the form of positive statement (consists of 10 items) and negative statement (consists of 10 items), so the total of the questionnaire was 20 items.

According to the questionnaire result, the research found that the students had positive attitude toward the use of worksheet, it showed that students of the SMK Komputer Mutiara Ilmu Makassar like studying English by using worksheet, because among 30 students there 16 (53%) were strongly agree. The result of data analysis showed that the mean score was 75.06.

Based on those result, theresearcher concludes that the students in the second grade of SMK Komputer Mutiara Ilmu Makassar had positive attitude toward the use of worksheet in learning English.

#### **CHAPTER I**

#### **INTRODUCTION**

#### A. Background

English is one of the most popular kind of language used by people nowadays. Most of the countries around the world have used English as their second or first language. In this globalization era, English is an important language and has an important role for communication in many part of the world. Many people use it as a mean of international communication such as in science, technology, art, and social relation. Beside that, McKay (2004) stated "English is the product of a world econocultural system, and is the preferred medium of the international communities of business, science, culture and intellectual life In countries where English is neither the first nor the second language, which is taught or learned as the first foreign language for practical necessary use of communication. English can serve as the language of instruction in higher education or as a lingua franca among those whose native is not English.

According to Harmer (2001:1) a lingua franca can be defined as a language widely adopted for communication between two speakers whose native languages are different from each other and where one or both speakers is using it as a second language. In other words, it is used for communication between two speakers who have different native languages and they use it more than one language as a second language. English language is a mean of international communication. Therefore, the government of Indonesia has placed this language

in the curriculum not only at the junior high school or senior high schools, but also at the universities. This is applied to enable Indonesian students to understand English.

In our country, teaching English especially at Senior High School is not easy. Maybe some of the students like and eager to study, but some others are possibly not. In this case, the teacher must be creative and innovative to create material and new strategy in teaching. Beside that, as a teacher who has a big role to motivate all of them to have the same perception about the importance of English today.

Talking about the use of English textbook or worksheet in teaching for Indonesian students then connecting it with the orientation of English curriculum that is applied not onlyin mastering four proponent skills in English, but also in broading their views. The students are demanded to comprehend what they read and the use of English textbooks and worksheet which is expected to support the orientation of English curriculum.

According to Kurikulum Tingkat Satuan Pendidikan 2006 (KTSP, 2006:278) the goals of teaching English in Indonesian are mainly to enable the students to use English in communication and can read many scientific books which are written in English.

Mappaewa in Maya (2015:3) stated that two of the factors that affected the teacher's success in conducting teaching and learning process are: the ability of the teacher in mastering and applying the sort of suitable learning methods, and the ability of the teacher in facilitating the students to learn. The objective of

English teaching is to equip students with the four basic language skills: listening, speaking, reading, and writing. To achieve that objective, it is necessary to consider the students' attitudes toward the lesson.

Spolsky in Juanda (2000:2) stated that, the students' success in second language learning involves the students' attitude toward the target language. The students' attitude whether favorable or unfavorable will affect the learning outcomes. The students' attitude is their reaction or tendency to respond something positively or negatively, especially the use of worksheet in teaching English. The students' positive attitude means that they agree and enthusiastic in learning English through worksheet.

Worksheet is instructional materials playing an important role in ensuring the effectiveness of teaching and learning activities. Besides, worksheet is a kind of printed instructional material that is prepared and frequently used by teachers in order to help students to gain knowledge, skills, and values by providing helpful comments about the course objectives and enabling students to engage in active learning and learning-bydoing in and out of the school (Kaymakc, 2006:5). Moreover, the use of facilities in learning process should be proved and optimal and one of the facilities is the use of media, including worksheet. Therefore, as the unit of learning; worksheet must be socialized because it has many benefits for the learners.

Based on Hanatang (2001:1) stated that, one way to involve students in learning English actively is by using worksheet, the students' activity can be increased. Using students' worksheet in learning and teaching process needs long

time. But the time which is prepared by school is very limited, that is why, the use of worksheet seems monotonous and it is not various.

Therefore, as material designers, they have to be more creative in conducting the worksheet materials, so with the limited time which is given by the school, the students can be favored with the worksheet. Because of worksheet has been used and applied at many schools in Indonesia, especially in Makassar and from the explanation above, the researcher would like to do a research under the title of *The Students' Attitude towards the Use of Worksheet in Learning English in the Second Grade at SMK Komputer Mutiara Ilmu Makassar*.

#### B. Problem Statement

Based on the title and the background above, the researcher formulated the research question as follow:

"How is the students' attitude towards the use of worksheet in learning English at SMK Komputer Mutiara Ilmu Makassar?"

### C. Research Objective

The main objective of this research was the researcher's attempts to find out the students' attitude in using worksheet in learning English at SMK Komputer Mutiara Ilmu Makassar.

#### D. Research Significance

This research was expected to be beneficial for students, teacher, and other research. For the students, the result of this research gave them the appropriate instrument (worksheet) to help students in learning English. For the teacher, it

wasexpected to give alternative contribution and information about a worksheet in teaching English. For the other research, it could benefit regarding the worksheet in the education quality.

## E. Research Scope

The scope of the research was limited to the students' attitude. The students' attitude was the students' response, either it was positive, neutral, or negative towards the use of worksheet to the second grade students at SMK Komputer Mutiara Ilmu in academic years 2016/2017.

# F. Operational Defenition of Term

- 1. Attitude is the students' behavior that relates to psychology in responding something and people positively, negatively, or in neutral.
- 2. Worksheet is a learning sheet which is given to the students in the class to be operated in the teaching-learning process.



# CHAPTER II REVIEW OF RELATED LITERATURE

This section provides an overview of some previous findings related to research findings about the students' attitude toward the use of worksheet and some pertinent ideas related to this research.

#### A. Previous Related Research Findings

To compose this thesis, these are some previous researcher related to this study that can be described as follows:

Palepong (2002) in his study, *Improving English vocabulary by Using the Worksheet*, concluded that using worksheet for improving the students' vocabulary was effective. He did his research at SMP Rajawali Makassar with the population 270 students (6 classes) but only 45 students (1 class) was taken as sample. Based on the result from Palepong' calculation of students' score, it indicated that there was a significant difference of the students' mastering vocabulary before and after applying worksheet. The mean score, 8.5 can be classified as good classification and based on data analysis, the researcher concluded that worksheet was effective and can be used to improve students' English vocabulary.

Maya (2015) had conducted a research about *The Attitude of the Eleventh Grade Students of SMA Negeri 2 Takalar toward the Use of Worksheet in Teaching English.* She concluded that the students' attitude toward the use of worksheet in teaching English was positive based on the result of her questionnaire. The students strongly agreed with the positive statements about the

use of worksheet and the result of her data analysis showed that the mean score was 79.5. It means that the students were very enthusiastic to learn English through the students' worksheet.

Based on the explanation above, the research were slightly different from the previous research. The first research had similiarity with this research in using worksheet but the different was this research use descriptive quantitave method and only focus on students' attitude toward the use of worksheet. The second research also had similiarity in students' attitude towards the use of worksheet, but in source of data was different because this research had different subject.

#### B. Some Partinent Ideas

1. The Concept of Attitude

#### a. Definition of Attitude

There are some concepts about expressed by some linguistics as follows:

- 1) Aiken (1980:303) defined attitude as learned predisposition to respond positively or negatively to a certain objects, situation, institution, or person.
- 2) Arkinson and Hilgard (1981:543) defined the attitude as like or dislikes, affinities and aversion in situation, objects, groups, and any other identifiable aspects of the environment including abstract ideas and polities.
- 3) Gord (11973: 43) defined attitude as the predisposition or tendency to read specifically toward and objects, situation, or value usually accompanied by feeling and emotions.

- 4) Travers (1982: 376) defined attitudes as a positive approach or negative avoidance of ideas and objects.
- 5) Baker (1992:10) stated attitude is a hypothetical construction used to explain the direction and persistence of human behavior.
- 6) Crano and Lawrence (1982:15) defined the attitude as the personal internal behavior, which goes in someone's mind.

Morgan in Maya (2015:5) stated that, an attitude is usually defined as a tendency to respond positively (favorably) or negatively (unfavorably) to certain objects, person, or situation.

The importance of attitude in learning English that, the degree success that a learner can be aspects to attain in learning activities depends in great measure upon his own attitude and contemporary and persistent interest. Nurhidayani (1999: 73) copied Crow's opinion (1958: 240) that attitude offers great possibilities for successfully achievement as well as failure in life.

# b. The Characteristics of Attitude

Richard G (1983:153) listed several important characteristics of attitude as follows:

- 1) Attitude has an emotional element. Emotions are part of attitudes. The student cannot have an attitude without some sorts of positive or negative feeling.
- 2) Attitude is an incitement to action, they tell us to move either toward an object or away from it.
- 3) Attitude is amazingly persistent. Once we have learned an attitude about something, we tend to stick with it.

#### c. Components of Attitude

Zanden (1984:161) stated that, there are 3 components of attitude, they are:

#### 1) Cognitive

Cognitive component of attitude is the way we percept the objects, events or situation, beliefs or ideas about something around us. Cognitive is what we can see or feel and employ in our thinking.

#### 2) Affective

It consists of the feeling or emotions that the actual object, events or its symbolic representation evoke within an individual, such as sympathy, pity, anger, and love.

#### 3) Behavioral

Behavioral component is a tendency or disposition to act in certain ways with reference to some objects, events, and person acts in a formal meeting which show his formal behavior.

While Hornby in Habe (1999:11) divided attitude into three components, they are:

MAKASSAR

## 1) Need

Need is something lacking on an existing set of conditions which is necessary to do or to process. Someone who needs something will use efforts to do everything which may support him/her to find what he/she need.

#### 2) Demand

Demand is an act of demanding or something demanded (something important to do) because someone who feels demanded to do something will always try to fulfill it so that she or he will free of demand.

#### 3) Interest

Interest is a state or a desire to learn or to know about something, somebody, or to feel enjoy to do something.

# d. Some Factors Affecting Students' Attitude

#### 1) Interest

Interest cannot be separated with human feeling because it is a part of human personality.

- a) Sukardi (1988:61) stated that, interest is a positive attitude of feelingtowardsactivities, people, experience, or other things.
- b) Sahabuddin in Fahmy (2010:15) stated that, interest refers to thekind of things UNIVERSITAS ISLAM NEGERI we are appreciating and enjoying. Human interest will appear when the human feels the activities or other things are useful, pleasured, or value for their life.

MAKASSAR

## 2) Motivation

Motivation can be influent the learning success and can appear through the good teaching technique from the teacher. Here are the two points of view about motivation:

a) Santrock (1980:390) stated that, motivation involves the questionfrom individuals when they behave, think, and feel the way to do.

b) Harmer (1991:3) stated that, motivation is some kind of internal drive that encourages somebody to pursue a course of action.

#### e. How to Measure Attitude

Morgan in Maya (2015:7) stated that, to describe attitude and study, the researcher needed ways of measuring them. To measure it, the resercher can use self-report method and behavioral measure.

### 1) Self-Report Method

It is divided into two parts:

# a) Attitude scale

Attitude scale is to measure a single attitude. Based on Aswar in Erlinah (1998:8), since behavior cannot be associated with the attitude, the most important and basic way to assess the attitude is written statement and the written statement is based on the attitude scale which will indicate whether she or he responds positively or negatively towards an object.

# b) Public opinion (attitude) polls

It is to obtain a rough indication of attitudes in a large sample of population and it will be positive or negative attitude.

#### 2) Behavioral Measure

Behavioral measurement is used especially when there is a reason to believe that people may be either unwilling or unable to report their own attitudes.

#### 2.The Concept of Worksheet

#### a. What is a Worksheet

Worksheet is one of the most important materials for achieving the goals of educational activities. Worksheet is a kind of printed instructional material that is prepared and frequently used by teachers in order to help students to gain knowledge, skills and values by providing helpful comments about the course objectives and enabling students to engage in active learning and learning-by-doing in and out of the school (Kaymakc, 2006: 5).

In line with Davies (1981:326) who stated that, the definition of worksheet is a sheet which is given to the students in the class to act the teaching-learning process. Worksheet could support the students to learn by them selves based on thepassages in the paper.

Same with Bull (2008: 514) defined of worksheet is a sheet with question to be answered, usually in the spaces provided. According to Palepong (2001:12), the definition of the worksheet is sheet given to the students in the class or act the teaching learning activity. It is a paper that provides information and instruction from teacher or application of learning value to get the objective.

The students' worksheet is learning medium because by it, the students could apply their learning process to get any objectives. Beside that, the student's worksheet also could support them to learn English based on the passage in the paper. Learning value of the students in this activity gave satisfaction to students and it was unforgettable thing in their life.

#### b. Part of the students' worksheet

Mickulecly (1990:7) stated that, the students' worksheet had the following parts. They are:

# 1) Objectives

The objectives state the students' behavior which was expected after learning paper.

#### 2) Description

In this part, students were given high chance to find concepts of principles.

### 3) Procedure of activities

Activities in the students' worksheet objects were to practice students' skill such as to operate tools, observation, and investigation, get conclusion, and so on. In this part, it also provides the tools or goods which are used in each activity.

#### 4) Evaluation

Evaluation object was to measure how far the objectives had been found, involved of evaluation to the processes. By application this part in a students' worksheet, the researcher hoped it could improve the value in learning and teaching process.

#### c. Material of students worksheet

As a material designer, who facilitated the students with the material which was appropriate and beneficial for the students and also met the worksheet with the curriculum objectives. By making the close observation to the students,

activities, their needs and interest, the designer could know what was appropriate and beneficial materials for the students. The teacher should supply them with his or her own self-prepared assignment which was especially adapted to suit the students' need and interest. The teacherhad to take a part in preparation for self-made material, which was in this case was the worksheet.

Asmawati (2008:7) stated that to enhance students' active participation depends on the teachers' creativity in preparing and providing the students with meaningful worksheet.

Kurniawati (2011) in her module statedthere were two things that were very important in worksheet, they were:

- 1) Mastering the material. It consisted of explanation about the material and the materials' examples, for example; giving invitation, bargaining, expressing opinions, and so on.
- 2) Students' exercises consisted of rewriting sentences using the particular words, choosing the correct form in brackets or choosing the correct answer, arranging jumble words into good sentence, completing the table or dialogue, make dialogue, and so on.

# d. The Application of Worksheet

Teacher's role was as a manager. The teacher had to plan, select, prepare, supervise, and evaluate the use of worksheet for students. Davies (1981:330) stated that, worksheet assignment should fill some conditions as follows:

- 1) They should be a necessary part of the course.
- 2) They are clearly assigned, with clear instruction for the completion.

- 3) They are limited in length. A definite time limit should be placed for their completion.
- 4) They should be planned and constructed properly so that, the students are able to complete the task independently.
- 5) They should be corrected or assessed soon after they have been completed.

To be successful in teaching English subject by using worksheet, the teacher should pay attention about the criteria in constructing or selecting good worksheet before applying it in his classes.

UNESCO (United Nations of Education, Science, and Culture) in Asmawati (2008:13) stated that a good worksheet should contain:

- 1) the objective of the activities
- 2) a list of the skill to be develop
- 3) a list of apparatus and material required
- 4) essential instruction procedure
- 5) some necessary safety precautions
- 6) questions leading students to make a relevant observation and deduction
- 7) questions and problems that can guide students to think
- 8) open-ended question involving further development of application and idea.
- 9) appropriate space for writing the answer and note.

e. The Advantages and Disadvantages of Using Worksheet

UNESCO (United Nations of Education, Science, and Culture) in Asmawati (2008:14), stated that, the use of worksheet in teaching English had some advantages as follows:

- 1) The students can keep it as a permanent record of their practical work.
- 2) The students will not waste their valuable time instruction and writing them up.
- 3) The students are guided to make appropriate observation.
- 4) The students can answer the written question as their own speed.
- 5) The worksheet eases the trainer's task of supervising the practical lesson.

Based on Eviana (2008:16), the disadvantages of using worksheet in learning and teaching English were;

- 1) It needs long time to do.
- 2) The weaker students will be left from diligent students.
- 3) The weaker students will get trouble.
- 4) Teacher often has a problem that is difficulties in arranging the class.

MAKASSAR

#### f. Resume

At this point, the resume of the related literatures review as follows:

- 1) Attitude is human behavior that related to psychology in responding something and people positively, negatively, or in neutral.
- 2) Worksheet is a learning sheet which is given to the students in the class to be operated in the teaching-learning process.

#### **CHAPTER III**

## RESEARCH METHOD

#### A. Research Method

The use of method in a research is very necessary, because it will be ableto help a researcher to get and analyze data easily. The method which the researcher used in this research was descriptive quantitative method. It was used to describe phenomena of a case by taking its data that will be analyzed.

Arikunto (2013:27) stated that quantitative method, as the name are many required to use numeral, ranged from the data collection, interpretated the data and, as well as, the appearance of the result. It meant this research was about to know the students' attitude toward the use of worksheet using quantitative method.

## B. Research Participant

#### 1. Population

Population is all individuals becoming subjects of research. Usually the number of population in the area of research is great. The population of this research was the second grade students of SMK Komputer Mutiara Ilmu Makassar. It consisted of three classes. Class XI RPL I consisted of 33 students, class XI RPL II consisted of 34 students. So, the total population was 102 students.

# 2. Sample

Sample is part of population becoming subjects of research. The data can be gotten from part of the population by using technique of *cluster sampling*. It is a technique of taking one of classes or grups to represented the population. So the researcher took one classes that was class XI RPL I, with the total number was 33 students. But, only 30 students who became sample of this research because there were 3 students whom did not attend the class to follow.

#### C. Research Instrument

Gay (1981:89) stated that, the most common ways of mastering attitude or opinion toward individuals, organization, or procedures is by using questionnaire. In this research, the researcher wasusedone kind of instrument, namely: questionnaire. The questionnaire was used to obtain information about students' attitude toward the use of worksheet. The questionnaire consisted of 20 items that must be answered by the students.

# D. Data Collection Procedure

The steps in collecting the data were:

- 1. The researcherdistributed the questionnaire.
- The studentsworked out the questionnaire for 45 minutes and answer it according to their responses.
- After the students finished the questionnaire, the researchercollected the questionnaire and then analyzeit.

# E. Data Analysing Technique

In analyzing the data, the research did severalsteps as follows:

- 1. All of the questionnaire sheets collected and then the researcher gave score (1-5) of each statement according to the options.
- 2. In calculating the frequency, percentage, and mean score, the researcher used formula based on the degree of attitude from Likert's scale (Gay, 1981:126). The Likert's scale is divided into five options with two kinds of statements, positive and negative.

The category of Likert's scale options could be seen as follows:

Positive stateme	nt Category of attitude	Negative statement
andscore		and score
5	Strongly agree (SA)	1
4	Agree (A)	2
3	Undecided (U)	3
2	Disagree (DA)	4
1	Strongly disagree(SDA)	5

UNIVERSITAS ISLAM NEGERI

Where:

SA: Strongly agree

A : Agree

U : Undecided

DA: Disagree

SDA: Strongly disagree

3. For the items number.

Positive statements = 1, 3, 5, 7, 9, 11, 13, 15, 17, 19

Negative statements = 2, 4, 6, 8, 10, 12, 14, 16, 18, 20

Number of questionnaire = 20

The highest score = 20x5 = 100

The lowest score = 20x1 = 20

Number of category = 5

4. To find out the percentage of each statement, the researcherusedthe following formula:

$$P = \frac{F}{N} \times 100\% =$$

Where:

P= Percentage

F= Frequency

N= The total number of students

(Gay, 1981:287)

5. After getting the data questionnaire the research analyzed it by using the formula as follow:

$$\bar{X} = \frac{\sum x}{N}$$

where:  $\bar{X}$ = Mean Score

 $\sum x =$  The sum of all the scores

N= The number of students

(Gay, 1981:289)

The category of the students' attitude as follows:

No	Category of Attitude	Score
1	Very positive	85 – 100
2	Positive	69 – 84
3	Neutral	53 – 68
4	Negative	37 – 52
5	Very negative	20 – 36



#### **CHAPTER IV**

# FINDINGS AND DISCUSSION

In this chapter consisted of findings of the research and discussion, the researcher presents the research finding based on the result of the students' attitude toward the use of worksheet.

## A. Findings

The results of data analysis collected by using questionnaire are presented in the following tables.

Table 4. 1

The Students like studying English by using worksheet

No	Responses	Frequency	Percentage
1	SA	16	53%
2	A	5	17%
3	Universit	AS ISLAIG NEGERI	20%
4	DA	3	10%
5	SDA		
	Total of students	A 5 30 A R	100%

The table above showed that, the students stated strongly agree16 (53%), 5 (17%) agree,6 (20%) undecided, 3 (10%) disagree and none of students was strongly disagree. From the classification above, It showed that, the students enjoyed and paid attentionin studying English by using worksheet.

Table 4. 2

The Students did not like studying English by using worksheet

No	Responses	Frequency	Percentage
1	SA	2	7%
2	A	3	10%
3	U	12	40%
4	DA	13	43%
5	SDA	-	-
	Total of students	30	100%

The table above showed that, the students stated strongly agree 2 (7%), 3 (10%) agree, 12(40%) undecided, 13 (43%) disagree and none of the students stated stronly disagree. From the classification above, the researcher concluded that, the students undecided study English by using worksheet.

The Students like studying the part of mastering the materials which are presented in the worksheet

No	Responses	Frequency	Percentage
1	SA	3	10%
2	A	15	50%
3	U	9	30%
4	DA	2	7%
5	SDA	1	3%
	Total of students	30	100%

The table 4.3 showed that, the students stated strongly agree (10%), 15 (50)%agree,9 (30%) undecided, 2 (7%)disagree and 1 (3%)of the students stated strongly disagree. From the classification above, the researcher concluded that, the students like studying the part of mastering the materials which are presented in the worksheet.

Table 4. 4

The Students did not like studying the part of mastering the materials which are presented in the worksheet

No	Responses	Frequency	Percentage
1	SA	-/4	-
2	A	2	7%
3	U	10	33%
4	DA	15	50%
5	SDA	3	10%
	Total of students	30 AS ISLAM NEGERI	100%

The table above showed that, none of the students stated strongly agree. 2 (7%) agree, 10 (33%) undecided, 15 (50%) disagree, 3 (5%) strongly disagree. From the classification above, the researcher concluded that, the students disagree did not like studying the part of mastering the materials which are presented in the worksheet.

Table 4. 5

The Students prefer to study the part of students' exercising which are presented in the worksheet

No	Responses	Frequency	Percentage
1	SA	2	7%
2	A	15	50%
3	U	10	33%
4	DA	3	10%
5	SDA		-
	Total of students	30	100%

The table above showed that, the students stated strongly agree 2 (7%), 15(50%) agree, 10 (33%) undecided, 3 (10%) disagree and none of the students stated strongly disagree. From the classification above, the researcher concluded that, the students prefer to study the part of students' exercising which are presented in the worksheet.



Table 4. 6

The Students did not like to study the part of students' exercising which are presented in the worksheet

No	Responses	Frequency	Percentage
1	SA	1	3%
2	A	3	10%
3	U	9	30%
4	DA	15	50%
5	SDA	2	7%
	Total of students	30	100%

The table above showed that, the students stated strongly agree 1 (3%), 3 (10%) agree, 9 (30%) undecided 15 (50%) disagree, and 2 (7%) strongly disagree. From the classification above the researcher concluded that, the students disagree did not like to study the part of students' exercising which are presented in the worksheet.



Table 4. 7

The Students will be easier to understand the materials' examples in the worksheet

No	Responses	Frequency	Percentage
1	SA	3	10%
2	A	13	43%
3	U	7	23%
4	DA	5	17%
5	SDA	2	7%
	Total of students	30	100%

The table above showed that, the students stated strongly agree 3 (10%) 13 (43%) agree, 7 (23%) undecided, 5 (17%)disagree and 2 (7%) strongly disagree. From the classification above, the researcher concluded that, the students will be easier to understand the materials' examples in the worksheet.

Table 4. 8

The Students would not be easier to understand the materials' examples in MAKASSAR

No	Responses	Frequency	Percentage
1	SA	2	7%
2	A	5	17%
3	U	7	23%
4	DA	13	43%
5	SDA	3	10%
6	Total of students	30	100%

The table 4.8 showed that, the students stated strongly agree 2 (7%), 5 (17%) agree, 7 (23%) undecided, 13 (43%) disagree and 3 (10%) strongly disagree. From the classification above, the researcher concluded that, the students disagree would be easier to understand the materials' examples in the worksheet.

Table 4.9

The Students like doing exercises in the form of arranging words and multiple choice

No	Responses	Frequency	Percentage
1	SA	17	57%
2	A	10	33%
3	U	3	10%
4	DA		-
5	SDA	-	-
	Total of students As	SISLAN <sup>3</sup> DIEGERI	100%

The table above showed that, the students stated strongly agree 17 (57%), 10 (33%) agree, 3 (10%) undecided and none of the students stated disagree and strongly disagree. From the classification above, the researcher concluded that, the students like doing exercises in the form of arranging words and multiple choice.

Table 4. 10

The Students did not like doing exercises in the form of arranging words and multiple choices

No	Responses	Frequency	Percentage
1	SA	-	-
2	A	-	-
3	U	3	10%
4	DA	15	50%
5	SDA	12	40%
	Total of students	30	100%

The table above showed that, none of the students stated strongly agree and agree, 3 (10%) undecided, 15 (50%) disagree and 12 (40%) strongly disagree. From the classification above, the researcher concluded that, the students disagree did not like doing exercises in the form of arranging words and multiple choice.

Table 4. 11 EGERI
The Students like doing exercises in the form of filling the table

No	Responses	Frequency	<b>Percentage</b>
1	SA	5	17%
2	A	13	43%
3	U	6	20%
4	DA	6	20%
5	SDA	-	-
6	Total of students	30	100%

The table 4.11 showed that, the students stated strongly agree 5 (17%), 13 (43%) agree, 6 (20%) undecided, 6 (20%) disagree, and none of the students stated strongly disagree. From the classification above, the researcher concluded that, the students like doing exercises in the form of filling the table.

Table 4. 12

The Students did not like doing exercises in the form of filling the table

No	Responses	Frequency	Percentage
1	SA	<u> </u>	-
2	A	5	17%
3	U	7	23%
4	DA	13	43%
5	SDA	5	17%
	Total of students	30	100%

The table above showed that, none of the students stated strongly agree, 5 (17%) agree, 7 (23%) undecided, 13 (43%) disagree, 5 (17%)strongly disagree. From the classification above, the researcher concluded that, the students disagree did not like doing exercises in the form of filling the table.

Table 4. 13.

The Students like studying English by using worksheet because it can increase the ability in vocabulary

No	Responses	Frequency	Percentage
1	SA	15	50%
2	A	12	40%
3	U	2	7%
4	DA	1	3%
5	SDA	<u> </u>	-
	Total of students	30	100%

The table above showed that, the students stated strongly agree 15 (50%), 12 (40%) agree, 2 (7%) undecided, 1(3%) disagree and none of the student statedstrongly disagree. From the classification above, the researcher concluded that, the studentslike studying English by using worksheet because it can increase the ability in vocabulary.



Table 4. 14.

The Students did not like studying English by using worksheet because it can increase the ability in vocabulary

No	Responses	Frequency	Percentage
1	SA	-	-
2	A	1	3%
3	U	2	7%
4	DA	14	47%
5	SDA	13	43%
	Total of students	30	100%

The table above showed that, none of the students stated strongly agree, 1 (3%) agree, 2 (7%) undecided, 14 (47%) disagree, 13 (43%)strongly disagree. From the classification above, the researcher concluded that, the students disagree did not like studying English by using worksheet because it can increase the ability in vocabulary.



Table 4. 15

The Students like studying English by using worksheet because it can increase the skill in reading and writing

No	Responses	Frequency	Percentage
1	SA	12	40%
2	A	5	17%
3	U	7	23%
4	DA	4	13%
5	SDA	2	7%
	Total of students	30	100%

The table above showed that, the students stated strongly agree 12 (40%), 5 (17%) agree, 7 (23%) undecided, 4 (13%) disagree, and 2 (7%) strongly disagree. From the classification above, the researcher concluded that, the students like studying English by using worksheet because it can increase the ability in vocabulary.



Table 4. 16

The Students did not like studying English by using worksheet because it can increase the skill in reading and writing

No	Responses	Frequency	Percentage
1	SA	1	3%
2	A	5	17%
3	U	8	27%
4	DA	12	40%
5	SDA	4	13%
	Total of students	20	100%

The table above showedthat, the students stated strongly agree 1 (3%), 5 (17%) agree, 8 (27%) undecided, 12 (40%) disagree and 4 (13%) strongly disagree. From the classification above, the researcher concluded that, the students disagreedid not like studying English by using worksheet because it can increase the skill in reading and writing.



Table 4. 17

The Sudents like studying English by using worksheet because it can increase the skill in speaking and listening

No	Responses	Frequency	Percentage
1	SA	8	27%
2	A	12	40%
3	U	6	20%
4	DA	4	13%
5	SDA		-
	Total of students	30	100%

The table above showed that, the students stated strongly agree 8 (27%), 12(40%) agree, 6 (20%) undecided, 4 (13%) disagree, and none of the students stated strongly disagree. From the classification above, the researcher concluded that, the students like studying English by using worksheet because it can increase the skill in speaking and listening.



Table 4. 18

The Students did not like studying English by using worksheet because it can increase the skill in speaking and listening

No	Responses	Frequency	Percentage
1	SA	-	-
2	A	3	10%
3	U	4	13%
4	DA	15	50%
5	SDA	8	27%
6	Total of students	20	100%

The table above showed that, none of the students stated strongly agree, 3 (10%) agree, 4 (13%) undecided, 15 (50%) disagree and 8 (27%) strongly disagree. From the classification above, the researcher concluded that, the students disagree did not like studying English by using worksheet because it can increase the skill in speaking and listening.



Table 4. 19

The Students like the teacher's way in explaining the materials in the worksheet shortly and clearly

No	Responses	Frequency	Percentage
1	SA	11	37%
2	A	15	50%
3	U	-	-
4	DA	4	13%
5	SDA		
	Total of students	30	100%

The table above showed that, the students stated strongly agree 11 (37%), 15 (50%) agree, none of the students stated undecided, 4 (13%) disagree, and none of the students stated strongly disagree. From the classification above, the researcher concluded that, the studentslike the teacher's way in explaining the materials in the worksheet shortly and clearly



Table 4. 20

The Students did not like the teacher's way in explaining the materials in the worksheet shortly and clearly

No	Responses	Frequency	Percentage
1	SA	1	3%
2	A	4	13%
3	U	-	-
4	DA	12	40%
5	SDA	13	43%
	Total of students	20	99%

The table above showed that, the students stated strongly agree 1 (3%), 4 (13%) agree, none of the students stated undecided, 12(40%) disagree and 13 (43%) strongly disagree. From the classification above, The researcher concluded that, the students disagree did not like the teacher's way in explaining the materials in the worksheet shortly and clearly.

### B. Discussion

The research findings discussed in the previous section have important implications of the result of data analysis. It aims to describe the students' attitude toward the use of worksheet in learning English.

Using worksheet in learning English at the second grade students of SMK Komputer Mutiara Ilmu Makassarlike studying English by using worksheet, because 30 students there were 16 (53%) answer Strongly Agree. Based on the result of data analysis showed the mean score were 75.06. It means the

students'had positive attitudefrom the category of the students' attitude toward the use of worksheet in learning English.

After conducting this research, using worksheet in learning English have many advantages for the students, because the students more understand the materials, can increase the ability in vocabulary, can increase the skill in reading and writing, and so on.

Refers on the result of data analysis collected by using questionnaire. There were 20 items statement, include positive statement consist 10 items and negative statements consist 10 statements. The positive statements in questionnaire was include, like studying English by using worksheet, like studying the part of mastering the materials which are presented in the worksheet, prefer to study the part of students' exercising which are presented in the worksheet, will be easier to understand the materials' examples in the worksheet, like doing exercise in the form of arranging words and multiple choice, like doing exercise in the form of filling the table, like studying English by using worksheet because it can increase the ability in vocabulary, like studying English by using worksheet because it can increase the skill in reading and writing, like studying English by using worksheet because it can increase the skill in speaking and listening, and like the teacher's way in explaining the materials in the worksheet shortly and clearly. The negative statements was the opposite sentence of positive statements.

The students have a different responses about positive statement and negative statement. But, in the positive statements more students answer strongly agree and agree. Likewise, negative statements more students answer disagree and

strongly agree. This research proves the students more interesting, appreciating and enjoying in studying English by using worksheet.



#### **CHAPTER V**

#### CONCLUSION AND SUGGESTION

#### A. Conclusion

Based on the research findings and dicussion in the previous chapter, the following conclusion are presented:

Using worksheet in learning English at the second grade students of SMK Komputer Mutiara Ilmu Makassarhadpositive attitude, because 16 (53%) of 30 students were strongly agree. Based on the result data analysis showed that the mean score was 75.06. It means the students have positive attitude toward the use of worksheet in learning English.

### B. Suggestion

After knowing students' response on the questionnaire of students' attitude, the researcher would like to give some suggestion for the students, the teacher and the other researcher. For the students, the result of this research give them the appropriate instrument (worksheet) to help students in learning English. For the teacher, it is expected to give alternative contribution and information about a worksheet in teaching English. For the other research, it can benefit regarding the worksheet in the education quality and the result of this research can also be used as additional reference or furter research with different discussion for the next reasercher.

#### **BIBLIOGRAPHY**

- Aiken, lewis, R. *Psychological Testing and Assessment*. Boston allyu and Bacon, Inc. 1998.
- Arikunto, Suharsimi. Prosedur Penelitian. Jakarta: Rineka Cipta, 2013.
- Bull, Victoria. *Oxford Learner's Pocket Dictionary*; Fourth Edition. New York: Oxford University Press, 2008.
- Crano, W. D & Lawrence, A. M. *Social Psychology*. Homewood: Dorsey press, 1982.
- Davies, Ivor K. Instructional Technique. New York: McGraw-Hill Inc, 1991.
- Erlinah. The Attitude of the Primary School Students' of Kecamatan Mariso Ujung Pandang towards English Classroom Environment. A Thesis. FPBS UNM, 1998.
- Fahmy. The Students Interest in Learning Vocabulary at Outdoor Class Based on Their Perception. A Thesis. FBS UNM, 2010.
- Gay, L.R. *Educational Research*: 2nd Edition. Ohio: Charles E Merril Publishing Company and a Bell Howell Company, 1981
- Habe, Ilyas. The Attitude of Eight Semester Students of English Education Department of FPBS IKIP Ujung Pandang toward Summarizing Novel in Extensive Reading Course. A Thesis. FPBS IKIP, 1999.
- Hanatang. Hubungan LKS dengan keterampilan Bahasa Indonesia kelas II SMK Negeri 8 Makassar: FPBS UNM, 2001.
- Harmer, Jeremy. The *Practice of English Language Teaching*. London: Longman Group UK Limited, 1991.
- Juanda, Ahmad. The Students' Attitude toward the Teacher Talks Use in English Class. A Thesis: FBS UNM, 2000.
- Kaymakcı, S. *History Teachers 'views About Worksheets* (Unpublished Master's Thesis, Karadeniz Technical University Graduate School of Social Sciences), 2006.
- Kurniawati, Agustin. Modul Buku Ajar: Bahasa Inggris for eleventh grade students of vocational school. Surakarta: Citra Pustaka, 2011.
- Maya. The students' attitude Towards the use of Worksheet in Teaching English at Eleventh Grade Students' of SMA Negeri 2 Takalar. (A Descriptive Study. A Thesis. English Departement, Universitas Muhammadiyah Makassar, 2015.

- Palepong, Gonna. *Improving English Vocabulary by Using the Worksheet*. A Thesis. FBS UNM, 2002.
- Santrock, John W. *Motor Learning and Human Performance*: Third Edition. New York: Macmillan Publishing Co. Inc, 1980.
- Sukardi, Dewa Ketut. Bimbingan dan konseling. Jakarta: Bina aksara, 1988.
- Warga, Richard G. *Personal Awareness: A psychology of adjustment;* Third Edition. Boston: Houghton Mifflin Company, 1983.
- Zanden, James W. Vander. *Social Psychology*; Third Edition. New York: Random House, Inc, 1984.







## APPENDIX A

# RESEARCH INSTRUMENT

# **QUESTIONNAIRE**

NAMA:

**KELAS:** 

No	Uraian	SS	S	SM	TS	STS
1	Saya merasa senang mempelajari bahasa inggris dengan menggunakan worksheet (LKS)					
2	Saya tidak suka mempelajari bahasa Inggris dengan menggunakan worksheet (LKS)					
3	Saya senang mempelajari bagian pendalaman materi yang disajikan dalam worksheet (LKS)					
4	Saya tidak senang mempelajari bagian pendalaman materi yang disajikan dalam worksheet (LKS)					
5	Saya lebih senang mempelajari bagian kegiatan siswa yang disajikan dalam worksheet (LKS)					
6	Saya tidak suka mempelajari bagian kegiatan siswa yang disajikan dalam worksheet (LKS)	Z				
7	Saya lebih mudah memahami contoh-contoh soal dalam worksheet (LKS)					
8	Saya sulit memahami contoh-contoh soal dalam worksheet (LKS)					
9	Saya senang mengerjakan soal-soal dalam bentuk pilihan ganda dan penyusunan kata					
10	Saya tidak suka mengerjakan soal-soal dalam bentuk pilihan ganda dan penyusunan kata					

11	Saya suka mengerjakan soal-soal latihan bahasa inggris dalam bentuk pengisian table			
12	Saya tidak suka mengerjakan soal-soal latihan bahasa inggris dalam bentuk pengisian table			
13	Saya suka belajar dengan worksheet karena dapat meningkatkan kemampuan kosa kata (vocabulary) saya			
14	Saya tidak suka belajar dengan worksheet karena tidak dapat meningkatkan kemampuan kosa kata (vocabulary) saya			
15	Saya senang belajar dengan worksheet (LKS) karena meningkatkan kemampuan saya dalam menulis dan membaca			
16	Saya tidak suka belajar dengan worksheet (LKS) karena tidak meningkatkan kemampuan saya dalam menulis dan membaca			
17	Saya suka belajar dengan worksheet (LKS) karena dapat meningkatkan kemampuan saya dalam berbicara dan menyimak			
18	Saya tidak suka belajar dengan worksheet (LKS) karena tidak meningkatkan kemampuan saya dalam berbicara dan menyimak	N		
19	Saya senang dengan cara guru menjelaskan materi R dalam worksheet (LKS)			
20	Saya tidak suka dengan cara guru menjelaskan materi dalam worksheet (LKS)			

## Notes:

(SS) : sangat setuju

(S) : setuju

(SM) : sulit menentukan

(TS) : tidak setuju

(STS) : sangat tidak setuju

## APPENDIX B

## QUESTIONNAIRE RESULT OF THE STUDENTS

# 1. The Highest Score

# **QUESTIONNAIRE**

NAMA: I Putu Adhe Billa Ananda

**KELAS: XI RPL I** 

No	Uraian	SS	S	SM	TS	STS
1	Saya merasa senang mempelajari bahasa inggris dengan menggunakan worksheet (LKS)	√				
2	Saya tidak suka mempelajari bahasa Inggris dengan menggunakan worksheet (LKS)		V			
3	Saya senang mempelajari bagian pendalaman materi yang disajikan dalam worksheet (LKS)	√				
4	Saya tidak senang mempelajari bagian pendalaman materi yang disajikan dalam worksheet (LKS)				√	
5	Saya lebih senang mempelajari bagian kegiatan siswa yang disajikan dalam worksheet (LKS)	N				
6	Saya tidak suka mempelajari bagian kegiatan siswa yang disajikan dalam worksheet (LKS)				$\sqrt{}$	
7	Saya lebih mudah memahami contoh-contoh soal dalam worksheet (LKS)		V			
8	Saya sulit memahami contoh-contoh soal dalam worksheet (LKS)					V
9	Saya senang mengerjakan soal-soal dalam bentuk pilihan ganda dan penyusunan kata	√				
10	Saya tidak suka mengerjakan soal-soal dalam bentuk pilihan ganda dan penyusunan kata					V

11	Saya suka mengerjakan soal-soal latihan bahasa inggris dalam bentuk pengisian table	√			
12	Saya tidak suka mengerjakan soal-soal latihan bahasa inggris dalam bentuk pengisian table				<b>V</b>
13	Saya suka belajar dengan worksheet karena dapat meningkatkan kemampuan kosa kata (vocabulary) saya	√			
14	Saya tidak suka belajar dengan worksheet karena tidak dapat meningkatkan kemampuan kosa kata (vocabulary) saya			√	
15	Saya senang belajar dengan worksheet (LKS) karena meningkatkan kemampuan saya dalam menulis dan membaca	<b>V</b>			
16	Saya tidak suka belajar dengan worksheet (LKS) karena tidak meningkatkan kemampuan saya dalam menulis dan membaca			√	
17	Saya suka belajar dengan worksheet (LKS) karena dapat meningkatkan kemampuan saya dalam berbicara dan menyimak	1			
18	Saya tidak suka belajar dengan worksheet (LKS) karena tidak meningkatkan kemampuan saya dalam berbicara dan menyimak	N			<b>√</b>
19	Saya senang dengan cara guru menjelaskan materi dalam worksheet (LKS)	√			
20	Saya tidak suka dengan cara guru menjelaskan materi dalam worksheet (LKS)				<b>V</b>

## 2. The Lowest Score

# QUESTIONNAIRE

NAMA: Fatimah Al Mukarramah

**KELAS: XI RPL I** 

No	Uraian	SS	S	SM	TS	STS
1	Saya merasa senang mempelajari bahasa inggris dengan menggunakan worksheet (LKS)				V	
2	Saya tidak suka mempelajari bahasa Inggris dengan menggunakan worksheet (LKS)	√				
3	Saya senang mempelajari bagian pendalaman materi yang disajikan dalam worksheet (LKS)			√		
4	Saya tidak senang mempelajari bagian pendalaman materi yang disajikan dalam worksheet (LKS)					√
5	Saya lebih senang mempelajari bagian kegiatan siswa yang disajikan dalam worksheet (LKS)					
6	Saya tidak suka mempelajari bagian kegiatan siswa yang disajikan dalam worksheet (LKS)					
7	Saya lebih mudah memahami contoh-contoh soal dalam worksheet (LKS)	V				
8	Saya sulit memahami contoh-contoh soal dalam worksheet (LKS)			√		
9	Saya senang mengerjakan soal-soal dalam bentuk pilihan ganda dan penyusunan kata		√			
10	Saya tidak suka mengerjakan soal-soal dalam bentuk pilihan ganda dan penyusunan kata					√
11	Saya suka mengerjakan soal-soal latihan bahasa inggris dalam bentuk pengisian table				V	
12	Saya tidak suka mengerjakan soal-soal latihan bahasa inggris dalam bentuk pengisian table				V	

13	Saya suka belajar dengan worksheet karena dapat meningkatkan kemampuan kosa kata (vocabulary) saya		$\sqrt{}$		
14	Saya tidak suka belajar dengan worksheet karena tidak dapat meningkatkan kemampuan kosa kata (vocabulary) saya			√	
15	Saya senang belajar dengan worksheet (LKS) karena meningkatkan kemampuan saya dalam menulis dan membaca			<b>√</b>	
16	Saya tidak suka belajar dengan worksheet (LKS) karena tidak meningkatkan kemampuan saya dalam menulis dan membaca	$\checkmark$			
17	Saya suka belajar dengan worksheet (LKS) karena dapat meningkatkan kemampuan saya dalam berbicara dan menyimak			~	
18	Saya tidak suka belajar dengan worksheet (LKS) karena tidak meningkatkan kemampuan saya dalam berbicara dan menyimak		√		
19	Saya senang dengan cara guru menjelaskan materi dalam worksheet (LKS)			<b>√</b>	
20	Saya tidak suka dengan cara guru menjelaskan materi dalam worksheet (LKS)	<b>V</b>			

MAKASSAR

APPENDIX C
TABLE OF THE STUDENTS' SCORE

														TOTAL								
NO	RESPONDEN	1	2	3	4	5	6	7	8	9	10	11	12	13	14	15	16	17	18	19	20	
1	NadhifaAzahra	5	3	4	4	3	4	4	3	5	4	4	3	5	4	5	4	4	4	5	5	82
2	Nurfebriani	5	3	4	4	2	1	5	3	4	5	2	2	5	3	2	2	2	2	2	2	60
3	TikaAyuPermata	2	1	3	2	4	4	2	4	4	4	4	2	4	4	3	3	4	4	4	4	66
4	NurAlief Muslim	5	3	4	4	2	3	4	5	<b>J</b> 4	4	2	4	4	4	1	2	2	3	3	4	67
5	MuhNurfaizi M	3	3	4	3	3	4	1	5	4	4	2	3	4	4	1	2	4	2	4	4	64
6	AuliyahDarmayanti	4	3	4	3	3	4	3	4	3	3	4	3	5	4	5	4	4	4	5	5	77
7	YuyunAisyah Wulandari	4	3	3	4	4	4	4	3	5	4	5	3	4	5	3	3	3	4	4	4	76
8	MiftahulNurhatijah	4	3	2	4	4	<b>4</b>	3 NIVER	3 SITAS	5 ISLAI	4 I NEG	3 ERI	3	5	5	4	4	3	4	4	4	75



9	A.Putri Pajriani R	5	2	4	3	3	3	4	4	5	4	3	5	5	5	4	4	5	5	4	2	79
10	Ajeng Mala	4	3	3	4	4	4	4	4	4	5	4	4	5	5	5	5	5	5	5	5	87
11	I Putu Adhe Billa A	5	2	5	4	4	4	4	5	5	5	5	5	5	4	5	4	5	5	5	5	91
12	Yusril. M	3	3	1	5	5	2	2	4	4	4	4	5	4	4	3	3	2	3	2	1	64
13	Fatimah Al- Mukarramah	2	1	3	5	4	2	5	3	4	5	2	4	3	4	2	2	2	3	2	2	60
14	Sasmita	5	2	4	3	3	3	4	4	5	4	3	3	4	4	5	4	4	5	5	5	79
15	Ratna	5	2	5	4	4	4	4	4	5	5	4	5	5	5	5	4	5	5	5	5	90
16	ZulkifliHerawansyah	3	3	2	3	2	3	3	5	5	4	4	4	4	3	3	4	4	4	4	4	71
17	AnugrahDwi W	5	2	4	3	3	3	3	3	4	5	5	4	4	2	2	3	4	4	4	4	71
18	Muh. Dimol	5	2	4	3	3	3	3	3	5	4	5	4	5	4	5	4	4	4	4	5	79
19	PutriAnggita	5	2	4	3	5	<b>1</b> <sub>UI</sub>	ul√ER:	SITAS	IS <mark>4</mark> AN	I NEG	ER4	4	5	5	5	4	5	5	5	5	83
20	Riska	5	2	4	3	3	3	3	3	5	4	4	4	4	3	2	3	4	3	4	4	70
21	Muh. Hidayat D	3	3	4	3	4	3	4	$K^3A$	3	s <sup>3</sup> A	R <sup>4</sup>	2	3	4	3	3	4	4	4	4	68
22	Bobonaro	3	3	4	4	4	4	2	3	4	3	4	4	5	5	4	1	4	4	2	2	69

23	Muh. Rizal Jibran	5	2	5	4	4	4	5	3	5	4	3	5	2	5	3	5	5	4	5	5	83
24	St. Masita Azis	2	2	3	4	4	4	5	4	5	5	4	2	5	5	4	4	3	4	4	4	77
25	Muh. Farham Prasetyo	3	2	3	5	4	2	4	4	3	4	4	4	5	5	5	5	3	4	3	4	76
26	Desrianti	5	2	3	4	4	4	4	3	5	5	4	2	5	5	4	2	3	2	5	5	76
27	Muh. Nur Hidayat	3	2	3	4	4	4	4	4	5	5	2	4	5	5	4	5	5	5	4	5	82
28	Sri Indira	5	2	3	4	4	2	2	4	5	5	3	2	4	4	3	3	4	4	5	5	73
29	Aryanto Rante Lamb	5	2	4	2	3	3	4	4	5	4	5	4	5	5	5	4	5	5	5	5	84
30	Ayu Rini Puspita Sari	5	2	4	2	3	3	3	3	5	4	3	4	4	4	5	4	3	4	4	4	73
	JUMLAH		70	107	107	106	96	106	110	134	128	109	107	132	128	110	104	114	118	121	122	2252
MEAN SCORE		4,1	2,33	3,56	3,56	3,53	3,2	3,53	3,66	4,46	4,26	3,63	3,56	4,4	4,26	3,66	3,46	3,8	3,93	4,03	4,06	75,06

MAKASSAR

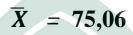
where:  $\overline{X}$  = Mean Score

 $\sum x$  = The sum of all the scores

N = The number of students

$$\overline{X} = \frac{\sum x}{N}$$

$$\overline{X} = \frac{2252}{30}$$






ALAUDDIN M A K A S S A R

# APPENDIX D

## **DOCUMENTATION**













### **CURRICULUM VITAE**



The researcher, Muhammad Budyatna S, was born on May 22<sup>nd,</sup> 1994 in Sinjai Regency, South Sulawesi. He is a first child from 2 children of Drs. Syamsul Bahri and Rosmiati.

In 1998, he started his education in TK Pertiwi X, Kab. Sinjai and graduated in 2000. He continued his study in SDN 103 Bontompare, Kab. Sinjai and graduated in 2006. He continued his study in SMP Pesantren Modern IMMIM Makassar and graduated in 2009. Then he continued his study in SMAN 2 Sinjai and graduated in 2012.

In following years, he continued his study at State Islamic University (UIN) Alauddin Makassar 2012-2017. Besides a student at the University, he was also active and be a part of member in extra organization namely New Generation Club (NGC) Makassar.

