DESIGNING AN INTERACTIVE ANDROID APPLICATION FOR PRESENT TENSE MATERIALS



A THESIS

Submitted in Partial Fulfillment of the Requirements for the Degree of Sarjana Pendidikan (S.Pd) of English Education Department Tarbiyah and Teaching Science Faculty Alauddin State Islamic University of Makassar

UNIVERSITAS ISLAM NEGERI



NURJANNAH Reg. Number : 20400114050

ENGLISH EDUCATION DEPARTMENT TARBIYAH AND TEACHING SCIENCE FACULTY ALAUDDIN STATE ISLAMIC UNIVERSITY OF MAKASSAR 2019

PERNYATAAN KEASLIAN SKRIPSI

Mahasiswi yang bertanda tangan dibawah ini:

Nama	: Nurjannah		
Nim	: 20400114050		
Tempat/Tgl.Lahir	: Gowa, 29 September 1995		
Jur/Prodi/Konsentrasi	: Pendidikan Bahasa Inggris		
Fakultas/Program	: Tarbiyah dan Keguruan		
Alamat	: Takalar		
Judul	: "Designing an Interactive Android Application for Present Tense Materials"		

Menyatakan dengan sesungguhnya dan penuh kesadaran bahwa skripsi ini benar adalah hasil karya sendiri. Jika dikemudian hari terbukti bahwa ia merupakan duplikat, tiruan, plagiat, atau dibuat oleh orang lain, sebagian atau seluruhnya, maka skripsi dan gelar yang diperoleh karnanya batal demi hukum.

Gowa, 14 Agustur 2019

Penyusun,

NURJANNAH 20400114050

PERSETUJUAN PEMBIMBING

Pembimbing penulisan skripsi saudara Nurjannah, NIM: 20400114050 mahasiswa Jurusan Pendidikan Bahasa Inggris pada Fakultas Tarbiyah dan Keguruan UIN Alauddin Makassar, setelah meneliti dan mengoreksi secara seksama skripsi yang bersangkutan dengan judul "Designing an Interactive Android Application for Present Tense Materials" memandang bahwa skripsi tersebut telah memenuhi syarat-syarat ilmiah dan dapat disetujui untuk diajukan ke sidang munaqasyah.

Gowa, 14 -08 -2019

Pembimbing I

Dr. Muhammad Yaumi, M.Hum., M.A NIP. 19680328 199603 2 002

Pembimbing II

Dr. Sitti Nurpahmi, S.Pd., M.Pd.. NIP. 19681125 199703 2 001

PENGESAHAN SKRIPSI

Skripsi yang berjudul "Designing an Interactive Android Application for Present Tense Materials" yang disusun oleh saudari Nurjannah, Nim: 20400114050, Mahasiswi Jurusan Pendidikan Bahasa Inggris pada Fakultas Tarbiyah dan Keguruan UIN Alauddin Makassar, telah diuji dan dipertahankan dalam sidang munaqasyah yang diselenggarakan pada hari Kamis, tanggal 12 September 2019 M bertepatan dengan tanggal 12 Muharram 1441 H dan dinyatakan dapat diterima sebagai salah satu syarat untuk mendapatkan gelar Sarjana Pendidikan (S.Pd.) pada Fakultas Tarbiyah dan Keguruan Program Studi Pendidikan Bahasa Inggris dengan beberapa perbaikan.

> Samata-Gowa, <u>12 September 2019 M</u> 12 Muharram 1441 H

> > (.....

DEWAN PENGUJI Nomor SK Munaqasyah: 2558 Tahun 2019

Ketua	: Dr. Hj. Misykat Malik Ibrahim, M.Si.			
Sekretaris	: Dr. Hamka Ilyas, M.Th.I.			
Munaqisy I	: Dr. Kamsinah, M.Pd.I.			
Munaqisy II	: Dra. St. Nurjannah Yunus T, M.Ed., M.A.			
Pembimbing	I : Prof. Dr. Muhammad Yaumi, M.Hum., M.A.			
Pembimbing	II: Dr. Sitti Nurpahmi, S.Pd., M.Pd.			

Almink'

Diketahui oleh:

Dekan Fakultas Tarbiyah dan Keguruan 7 UIN Alauddin Makassar, 🔓 Marjuni, S.Ag., M.Pd.I 197810112005011006

iv

ACKNOWLEDGEMENT

بش_____ كَلْنَدْ الْجَعْزَانَ

In the name of Allah, the Most Gracious and the Most Merciful!

Alhamdulillahi rabbil'Alamin, the researcher would like to express her most profound gratitude to Allah S.W.T, for His blessing and mercies so that the researcher could start and finish writing this research report. Salam and Shalawat are delivered to our beloved prophet Muhammad SAW who has brought the human being from darkness into the lightness.

During the writing of this thesis, the researcher realizes that she received much assistance, suggestion and advice from the number person. Without the suggestion, advice and assistance of these people, this thesis would never have existed. Therefore, the researcher would also like to express her appreciation and sincere thanks to them especially to the following.

- 1. The researcher's deepest appreciation to her beloved parents, Hasanuddin and Almh. Syamsiah, who always give their unlimited affection, sacrifice, prayer, and support her in finishing this thesis.
- 2. Thanks to her aunt, **Hasmah**, and her beloved brothers, **Takdir Ilahi** and **Muzakkir** for their prayer and motivation to support the researcher in finishing her thesis.
- 3. **Prof. Hamdan Juhannis, M.A., Ph.D** as the Rector of UIN Alauddin Makassar. Thanks for advice during the researcher studied at the university.
- Prof. Dr. H. Musafir Pababbari, MS., as the Rector of UIN Alauddin Makassar period 2015/2019. Thanks for advice during the researcher studied at the university.
- 5. Dr. H. A. Marjuni, S.Ag., M.Pd.I., as a Dean of Tarbiyah and Teaching Science Faculty of UIN Alauddin Makassar. Thank you very much for advice and motivation during the researcher as student in UIN Alauddin Makassar.

- 6. Dr. H. Muhammad Amri, Lc, M.Ag., as a dean of Tarbiyah and Teaching Science Faculty of UIN Alauddin Makassar period 2015/2019. Thank you very much for advice and motivation during the researcher as student in UIN Alauddin Makassar.
- 7. Dr. Kamsinah, M.Pd.I., and Dr. Sitti Nurpahmi, S.Pd., M.Pd., as the Head and Secretary of English Education Department of Tarbiyah and Teaching Science Faculty of UIN Alauddin Makassar. Thanks for all of advice, guidance and motivation during the researcher as student in UIN Alauddin Makassar.
- Dr. Muhammad Yaumi, M.Hum., M.A. and Dr. Sitti Nurpahmi, S.Pd., M.Pd., As the first and the second consultants, thank you so much for their valuable, advice and great suggestion during the writing of this thesis.
- 9. Thank you so much to all of the lecturers of English Education Department, all of the staffs in tarbiyah and teaching science faculty, UIN Alauddin Makassar for their guidance, support and help during the the process of this research.
- Thanks to the "R & D TEAM", M. Agus and Muchammad Ichwan RH for these several amazing months being the best partners in working together to finish this project.
- 11. Thanks to the students of English Education Department of State Islamic University of Alauddin Makassar, especially to class 3 and 4 as respondent of the research.
- 12. Thanks to all her friends, Fadilah Gessa, S.Pd., Nurfika Ariapatri, Ridwan, S.Pd., Hisbullah, S.Pd., Riyan Reinaldi, Muh. Fadly Hidayat, Muthaharah Basri, Nur Ayu Puspitha Sari Sukri, S.Pd., Sulfadli, S.Pd., Sulfahmi, and Zulfadli for everything that they gave to the researcher's life. Thanks for all of your suggestion, affection and togetherness.

- All of the researcher's best friend from English Education Department batch 2014, especially for PBI 3,4, thanks for the friendship and togetherness.
- 14. All of the people who have taken a part in finishing this thesis which couldn't be mentioned by the researcher one by one.

Finally, by reciting *Alhamdulillahi Robbil Alamin*, the researcher can finish her thesis successfully. Suggestions, corrections and advice are very necessary to the researcher for reader in the future. May Allah SWT blesses our prays and efforts. Amiiiin...



LIST OF CONTENTS

TITLE PAGEi			
PERNYATAAN KEASLIAN SKRIPSIii			
PERSETUJUAN PEMBIMBINGiii			
PENGESAHAN SKRIPSI	iv		
ACKNOWLEDGMENTSv			
JST OF CONTENTS	viii		
JST OF FIGURE	x		
LIST OF TABLES	xi		
LIST OF APPENDICES	xiii		
ABSTRACT			
CHAPTER I INTRODUCTION			
A. Background			
B. Research problem	4		
C. Research objective	4		
D. Research significance			
E. Research scope	5		
F. Operational definition of tem6			
CHAPTER II REVIEW OF RELATED LITERATURE			
A. Some Previous Related Research Findings	7		
B. Some Pertinent Ideas			
1. English Learning materials	8		
2. Material design	9		
3. Android application	9		
4. Learning media	11		
5. Interactive media	13		

6. Development model of learning media
7. Assessment criteria of learning media
C. Conceptual Framework17
CHAPTER III RESEARCH METHOD
A. Research Method
B. Development Model20
C. Research Subject
D. Types of Data
E. Research Instrument
F. Data Collection Procedures
G. Try Out and Validation
H. Data Analysis Technique25
CHAPTER IV FINDINGS AND DISCUSSIONS
A. Finding
B. Discussion
CHAPTER V CONCLUSIONS AND SUGGESTIONS
A. Conclusion
B. Suggestion S.T.A.S. ISLAM NEGERI
BIBLIOGRAPHY
APPENDICES
CURRUCULUM VITAE124

LIST OF FIGURES

Page

FIGURE 3.1 Steps in designing product	20
FIGURE 4.1 application icon	38
FIGURE 4.2 homepage	39
FIGURE 4.3 material page	40
FIGURE 4.4 exercise page	41
FIGURE 4.5 evaluation page	42
FIGURE 4.6 about application page	43
FIGURE 4.7 application icon	49
FIGURE 4.8 homepage	49
FIGURE 4.9 material page	50
FIGURE 4.10 exercise page	52
FIGURE 4.11 evaluation page	53
FIGURE 4.12 about application page	55

UNIVERSITAS ISLAM NEGERI



LIST OF TABLE

page
TABLE 2.1 Interaction taxonomy
TABLE 3.1 Properness category 25
TABLE 4.1 The percentage of the students' basic information
TABLE 4.2 The percentage of the students' goals
TABLE 4.3 The percentage of the information about learning media
TABLE 4.4 The percentage of the Learner role
TABLE 4.5 The percentage of the students' need of interactive learning
media
TABLE 4.6 The percentage of the students' need of materials of interactive learning media
TABLE 4.7 the percentage of the students' need of the physical ofpresent tense interactive learning media 36
TABLE 4.8 properness category 44
TABLE 4.9 the result of expert evaluation on the content of cognition
aspect
TABLE 4.10 the result of expert evaluation on the scope of learning Aspect 45
TABLE 4.11 the result of expert evaluation on the interface design Aspect 46
TABLE 4.12 the result of expert evaluation on the ease of use and navigation aspect 47
TABLE 4.13 the comment and suggestion from the expert
TABLE 4.14 the result of the students' acceptability questionnaire on thecontent of cognition aspect56
TABLE 4.15 the result of the students' acceptability questionnaire on the scope of learning aspect 57
TABLE 4.16 the result of the students' acceptability questionnaire on the interface design aspect
TABLE 4.17 the result of the students' acceptability questionnaire on the ease of the use and navigation aspect 58

LIST OF APPENDICES

page

APPENDIX 1 Need analysis questionnaire	.68
APPENDIX 2 The Result of the Students' Need Analysis Questionnaire	.75
APPENDIX 3 Validation questionnaires	81
APPENDIX 4 The result of the expert evaluation	.84
APPENDIX 5 Students questionnaires	.86
APPENDIX 6 The Result of the Students evaluation	.88
APPENDIX 7 The Materials Design	.90
APPENDIX 8 Exercise	.99
APPENDIX 9 Evaluation	102
APPENDIX 10 Answer keys	112
APPENDIX 11 Documentation	.113

UNIVERSITAS ISLAM NEGERI



ABSTRACT

Name	: Nurjannah	
Reg. Number	: 20400114050	
Department	: English Education	
Title	: Designing an Interactive Android Application for	
	Present Tense Materials	
Consultant I	: Dr. Muhammad Yaumi, M.Hum., M.A.	
Consultant II	: Dr. Sitti Nurpahmi, S.Pd., M.Pd.	

This research aimed to produce an interactive android application for present tense materials. There were three steps have been done by the researcher in producing the interactive android application, they were to: (1) identify the students' need toward the design of an interactive android application for present tense materials; (2) design an interactive android application for present tense materials; (3) measure the students' acceptability of the interactive android application for present tense materials.

The research design used in this research was Research and Development (R&D). The development model was adapted from Hannafin and Peck model. The models consisted of four steps; they were need analysis, design, developing and implementation, and evaluation and revision. The subject of this research was the students of English Education Department batch 2017 class PBI 3.4 consisted of 45 students. The instrument used in this research was questionnaire. There were three questionnaires used, they were need analysis questionnaire, expert validation questionnaire, and students' acceptability questionnaire. There were four aspects validated of the product: (1) content of cognition aspect, (2) scope of learning aspect, (3) interface design aspect, and (4) ease of the use and navigation aspect.

The result of this research was an interactive android application for present tense materials. The materials consisted of all aspects of present tense materials such as definition, form, function, and time signal. Besides, there were also exercises and evaluations to measure the students understanding about the materials. Based on the expert validation as well as try out design result, the interactive android application for present tense materials could be used as the learning media in learning tense for the students.

CHAPTER I

INTRODUCTION

A. Background

In this digital era, many people worldwide are mobile phone subscribers. Mobile phones are very popular among people because they are wireless and portable. These communication systems are easy to operate and available at affordable prices.

Today, the definition of mobile phones have been improved by the appereance of smart phones. Phone is no longer just a communication tool, but also an essential part of the people's communication and daily life. Phones can be functioning at multilevel like voice calls, messaging, chatting, web browsing, and so forth.

Considering the facts, visionary educators, designers and developers should begin to consider the implications of these devices for the modern teaching and learning environment. According to Attewell (2004) in Al Aamri and Suleiman (2011) Mobile phones have positively contributed to the field of learning in many different ways. For instance to help the learners improve their literacy and numeracy skills and to recognize their existing abilities through mobile learning. Besides, the learners can use mobile phone to encourage both independent and collaborative learning experiences.¹ Those experiences will give an impact to the learners' future as Allah SWT says in QS. Al-Mujadilah verse 11:

يَرْفَعِ لللهُ لَّذِينَ آمَنُوا ا مِنْكُمْ وَالَّذِينَ أُوتُوا الْعِلْمَ دَرَجَاتٍ أ

¹ Al Aamri, Kamla Suleiman, The Use of Mobile Phone in Learning English Language by Sultan QaboosUniversity Students: Practice, Attitudes and Challenges, *Journal*. Vol. 2, No. 3. 2011. pp. 144

".... Allah will raise those who have believed among you and those who were given knowledge, by degrees...."

Designing language learning material means aimed at support the learners' competence in English, so it should be based on the learners' needs, and the materials should be presented in a good way.

There are many smart phones' applications that are very useful in learning process especially in language learning process. One of the most important and popular applications for the language learners is electronic dictionary. Electronic dictionaries have made it easier for students to search for the meaning of difficult words quickly and with less effort. Hashemi and Abbasi (2013) have conducted a study on 180 third-grade high school students to investigate whether using mobile phones had an effect on the learners' vocabulary retention. The results of the study proved that using mobile phones was helpful to EFL learners in terms of vocabulary retention. The findings of the study also reveal that a greater attention to the features of a new word and its text environment will facilitate its memorization.²

Hedge (2008) in Nalliveettil and Alenazi (2016) stated that there has been a greater awareness concerning vocabulary learning in recent years, and it is the responsibility of researchers, materials designers and teachers to increase the pace, using the latest technology in the classroom. In this era of technological advancements, the majority of the undergraduate student population posses latest mobile phones and use it for a wide variety of purposes.³

² George M.N, Talal H.K.A, The Impact of Mobile Phones on English Language Learning: Perseptions of EFL Undergraduates, *Journal*, Vol. 7, No. 2, 2016. pp. 265

³ George M.N, Talal H.K.A, The Impact of Mobile Phones on English Language Learning: Perseptions of EFL Undergraduates, *Journal*, Vol. 7, No. 2, 2016. pp. 265

As the tool to meet human needs and wants, technology gives an opportunity for teacher, researcher, and material designer to design and develop learning material that is easy to use and to understand by the learners. Besides, the design of the learning materials has to be more interesting than the learning materials that exist.

In language learning especially English Language learning, one of the most important materials is grammar. It is a study about how to arrange words into sentence in grammatical order. According to Baiquni, Yanti, and Deddy (2013), one of the most difficult grammar materials is tenses. First, it is because tenses have sixteen patterns to comprehend by students. Second, English has infinitive, past tense, past participle verbs. Moreover, verbs in English are divided into regular and irregular forms that make students need more effort to understand the material. Third, there are many almost similarities in the pattern or in the function in tenses.⁴

Based on the problem above, there should be a design of the difficult grammar materials such as tense that help the learners easy to understand and master the materials. Technology is one of the solutions to make an innovation of learning material. Today, there are many learning materials that have been integrated with the technology especially smart phone application such as electronic dictionary, electronic book and so forth. The researcher wanted to design an innovation of learning materials integrated with smart phone application that more interactive therefore the learners would be more interested to use it. Concerning those, in this research, the researcher designed an interactive android application for present tense materials.

⁴ M. Baiquni S, Yanti S., Deddy S., An Analysisi of Students' Difficulties in Understanding Simple Past Tense, Journal (Pakuan University, 2013), pp. 2

B. Research Problem

Based on the background above, in this research, the researcher formulated research questions as follows:

- 1. How was the students' need toward the design of an interactive android application for present tense materials?
- 2. How was the design of an interactive android application for present tense materials?
- 3. How was the students' acceptability of the interactive android application for present tense materials?

C. Research Object.

Related to the

were presented below

- To identify the application for a second seco
- 2. To describe 1 tense materia



bjectives of this research

n of an interactive android

id application for present

3. To measure the students' acceptability of the interactive android application for the present tense materials.

D. Research Significance

The result of this research were expected to give following benefits:

S.

1. Theoretical Significance

The result of this research was expected to give contribution in education as a media for learning English.

S.

AR

2. Practical Significance

Practically, the result of this thesis were expected to give benefit for some people as follows:

a. For students

The result of this thesis was expected to be an innovative learning media that can be used by the students in learning English.

b. For the next researcher

The result of this thesis can be a reference for the next researcher who wants to do a research and development.

E. Research Scope

In this research, the researcher only focused on designing an interactive android application for present tense materials. The interactive meant the way of the researcher present the materials were more interactive with visual (picture). Besides, because of the limitation of the time and fund, the researcher only did not do the implementation step, this research ended in the formative evaluation.

F. Operational Definition of Terms

There were some important terms that were defined by the researcher to avoid a misconception of this research, they were:

1. Interactive Android Application

Interactive android application is a set of program running on a mobile phone that has java-based operating system. The application was a combination among several media (format file) such as text, picture, interaction, and other media that have been combined in a digital file.

2. Present Tense Materials

Present tense material is an English learning material that discuss about a tense of verb that express an action that is currently going on, habitually performed or a state of general truth. The materials consist of definition, form, function, and time signal.

CHAPTER II

REVIEW OF RELATED LITERATURE

A. Some Previous Related Research Findings

Some research about designing learning materials have been conducted by some researchers. For instance, Dahniar (2015) has conducted a research entitled "Developing A Task-Based Syllabus Based on Needs Analysis for Midwifery at UIN Alauddin Makassar". The development model used by the researcher was ADDIE model. Based on the data that the researcher got on needs analysis and interviewing, the researcher concluded that a task-based syllabus is suitable for the midwifery students.⁵

Purnamasari (2015) has conducted a research entitled "Developing English Learning Materials for Grade X Students of Beauty Study Program". The aims of the research was to find out the target neds and the learning needs and to develop appropriate English learning materials for Grade X students of Beauty Study Program.⁶

Besides, Hikmawati and Ahmad (2017) have conducted a research entitled "Developing Greeting and Self Introducing Materials Dealing with 2013 Curriculum of the Seventh Grade in MTsN Balang-Balang". The model that the researchers used in this research was ADDIE model that has modified by the researchers.⁷

⁵ Dahniar, Developing a Task-Based Syllabus Based on Needs Analysis for Midwifery at UIN Alauddin Makassar, Journal, Vol. 1, No. 01, 2015. pp. 128

⁶ Yohana Dian Ratna P., Developing English Learning Materials for Grade X Students of Beauty Program, Thesis (Yogyakarta State University, 2015), pp. 94

⁷ Hikmawati, Djuwairiah Ahmad, Developing Greeting and Self Introducing Materials Dealing with 2013 Curriculum of the Seventh Grade in MTsN Balang-Balang, *Journal*, Vol. 3. No. 02, 2017. pp. 127

All of the researches above have similarities with this research. First, the research design of those researches were research and development. Second, those research develop or design English Learning Materials. Third, the products were developed based on the need analysis by the researchers.

Beside those similarities, this research also had several differences with those previous researches. The first was the development models used in this research which was Hannafin and Peck model named The CAI Design Model (CDM). The second was the product designed in this research was an interactive android application. And the third was the materials design in this research was present tense materials.

B. Some Pertinent Ideas

1. English Learning materials

According to Tomlinson (1998), material can be anything which used by teachers or learners to facilitate language learning.⁸ In the other words, learning materials are something that can help the students to know and understand the lessons. Richards and Renandya (2002) add that teaching materials as a key component in most language programs that may in form of (a) printed materials, (b) non printed materials, and (c) materials that comprise both print and non-print sources.⁹

Tomlinson (2013), argues that materials are effective to help learners to notice features of the authentic language as they are exposed to facilitate and accelerate language acquisition.¹⁰ Hence, material should provide exposure to

⁸ B. Tomlinson, *Materials Development in Language Teaching* (Cambridge: Cambridge University Press, 1998), pp. 2

⁹ Jack C. Richards, Willy A. Renandya, *Methodology in Language Teaching: An Anthology of Current Practice* (Cambridge: Cambridge University Press, 2002), pp. 65-66

¹⁰ B. Tomlinson, *Developing Materials for Language Teaching Second Edition* (London, New Delhi, New York and Sidney: Bloomsbury Publishing Pic, 2013), pp. 15

authentic use of English through spoken and written texts with the potential to engage the learners cognitively and effectively. In addition, Richards and Renandya (2002) stated that some teachers use instructional materials as their primary teaching teaching resource, for the materials provide the basis for the content of lesson, the balance of skill taught, and the kinds of language practice students take part in.¹¹

2. Material design

Material design is a comprehesive guide for visual, motion, and interaction design across platform and devices. Android now includes support for material design apps.

Android provides the following elements for you to built material design apps:

- a) A new theme
- b) New widgets for complex views
- c) New APIs for costum shadows and animations.¹²
 - 3. Android application

Android, as a system, is java-based operating system that runs on the Linux 2.6 kernel. The system is very lighweigh and full features. Android applications are developed using Java and can be ported rather easily to the new platform. Other features of Android include an accelerated 3-D graphics engine (based on hardware support), database support powered by SQLite, and an integrated web browser.¹³

¹¹ Jack C. Richards, Willy A. Renandya, *Methodology in Language Teaching: An Anthology of Current Practice* (Cambridge: Cambridge University Press, 2002), pp. 66

¹² Material Design for Android, http;//developer.android.com/design/material/index.html, access on July 6, 2017 23:50

¹³ Jerome Dimarzio, Android: A Programmer's Guide (New York: Mc Graw Hill) 2008, pp. 6-7

As an application-neutral platform, Android gives you the opportunity to create applications that are as much a part of the phone as anything provided out of the box.¹⁴

All android applications, called apps, are built on Android UI framework. App interface is the first thing a user sees and interacts with. From the user perspective, this framework keeps the overall experience consistent for every app installed in our smartphone or tablets. At the same time, from the developer perspective, this framework provides some basic blocks that can be used to build complex and consistent user interface (API).

Android UI interface is divided in three different areas. They are home screen, all apps, recent screen. The home screen is the "landing" area when we power our phone on. This interface is highly customizable and themed. Using widgets we can create and personalize our "home" screen. All apps is the interface where the app installed are displayed, while recent screens are the list of last used apps.

Since its born, Android has changed a lot in terms of its features and its interfaces. The growth of the smartphone power made possible creating ever more appealing apps. At the beginning, apps in Android did not have a consistent interface and well defined rules so every app had a different approach, navigation structure and buttons position. This caused user confusion and it was one of the most important missing features compared to the iOS.¹⁵

¹⁴ Reto Meier, *Professional Android Application Development* (Indianapolis: Wiley Publishing, 2009), pp. 5

¹⁵ Francesco Azzola, Android Design {Basic}: Kick-Start Your Android User Interfaces (Exelixix Media, 2014), pp. 1

4. Learning Media

According to Azhar Arsyad (2014), learning media was all of the things used to deliver message or information in the teaching process; therefore it can stimulate the students learning interest.¹⁶ Pratama (2017) stated that learning media was an education tool can be used as tool in a learning process to improve the effectiveness and the efficiency of learning to get the aim of teaching.¹⁷

According to the definition of the experts above, the researcher concluded that learning media was a tool used to convey information that can help teacher to deliver the material to the students in the teaching and learning process.

In choosing the learning media, a teacher has to consider several principles to optimize the learning process. Rusman, et all (2011) stated that the principles that have to be considered such as the effectiveness, the relevance, the efficiency, can be used, and the context.¹⁸ Choosing the learning media based on the principles can help teacher to optimize the media to help them in the teaching process as well as to optimize the benefits of the learning media.

According to Sudjana & Rivai (1992), the benefit of the learning media in the teaching and learning process for the students were:¹⁹

- a. The learning process would be more attractive, therefore it can help to increase the learning motivation.
- b. The learning materials would be presented more explicit, thus the students can understand the materials easily and help the students to master the materials.

¹⁶ Azhar Aryad, *Media Pembelajaran* (Jakarta: Rajawali Pres, 2014), pp. 10

¹⁷ Pratama, *Strategi Pembelajaran* (Yogyakarta: Lembaga Ladang Kata, 2017), pp. 68

¹⁸ Rusman, et all, *Pembelajaran Berbasis Teknologi Informasi dan Komunikasi, mengembangkan profesionalitas guru* (Jakarta: PT. RajaGrafindo Persada, 2011), pp. 175

¹⁹ N. Sudjana, Ahmad Rivai, *Media Pembelajaran (Penggunaan dan Pembuatannya)* (Bandung: Sinar BAru Algesindo, 2011), pp.2

- c. The teaching method would be more various.
- d. The students could do many activities because they did not only listen to the teacher's explanation, but also did another activity.

There were many kinds of learning media can be used in teaching and learning process. According to Taksonomi Lehsin, et all in Azhar Arsyad (2014), there were five kinds of learning media, they were:²⁰

a. Media based human

Media based human was the oldest media used to convey and inform message or information.

b. Media based printing

The most popular printed media known was text book, guidance book, task book, journal, etc.

c. Media based visual

Media based visual (image) can help to improve the students' understanding and memorization. Visual can improve the students' interest in learning.

d. Media based audio visual

Media based audio visual was the media based visual which was combined with audio to make it more attractive.

e. Media based computer

Computer functioning as the manager in the learning process was known as Computer Managed Instruction (CMI). Besides, there was a computer functioning as an assistant in learning, practicing, or both known as Computer Assisted Instruction (CAI).

²⁰ Azhar Aryad, *Media Pembelajaran* (Jakarta: Rajawali Pres, 2014), pp. 79-93

5. Interactive media

Munir (2015) stated that multimedia was a combination media among several media (format file) such as text, picture, graphic, sound, animation, interaction, and other media that have been combined in a digital file, used to convey the information to the public.²¹

Multimedia was divided into two categories. The first category was linear multimedia which was multimedia was not provided with control tool for the user. This multimedia runs chronologically, such as TV and movie. The second category was interactive multimedia. Interactive multimedia was the media that was provided with the control tool that can be used by the user, thus the user can choose what they wanted for the next process.

Interactive media is a media that provide a tool for the learners to give a feedback or a response through the materials. According to Cairneross and Mannion (2001), interactivity in multimedia assisted learning applications can and should go further than simply allowing a learner to choose their own path through an application by pointing and clicking at various menu items and buttons.²²

According to Schweir and Misanchuk in Arwariningsih and Ernawati (2013), there are three levels of interaction based on the quality of learning interactions, as shown in the table.²³

²¹ M. Munir, Multimedia Konsep & Aplikasi dalam Pendidikan (Bandung: Alfabeta, 2015), pp. 110

²² Sandra Cairncross, Mike Mannion, Interactive Multimedia and Learning: Realizing the Benefits, *Journal*, Vol. 38, No. 2, 2001. pp. 161

²³ Sri Huning Anwariningsih, Sri Ernawati, Development of Interactive Media for ICT Learning at Elementary School Based on Student Self Learning, *Journal*, Vol. 7, No. 2, 2013. pp. 124

Level	Function	Transaction
Reactive	Confirmation	Space bar/ return key
Proactive	Packing	Touch Screen Target
Mutual	Navigation	Touch Screen Ray Trace
	Inquire	Mouse Click
	Elaboration	Mouse Drag
		Barcode
		Keyboard-key Response
		Keyboard Construction
		Voice Input
		Virtual Reality Interface

 Table 1.1 Interaction Taxonomy

According to Rusman, et all (2011), there were several models of multimedia interactive, they were: 24

- Drills model was learning model based computer. The model was one of the learning strategies aimed to give an obvious learning experience for the students.
- b. Tutorial model was a learning program used in the learning process using computer software.
- c. Simulation model was one of the learning strategies aimed to give an obvious learning experience for the students.

²⁴ Kurniawan, D. Rusman, C. Riyana, *Pembelajaran Berbasis Teknologi Informasi dan Komunikasi, Mengembangkan Profesionalitas Guru* (Jakarta: PT. RajaGrafindo Persada, 2011), pp.68

- d. Games instruction model was a game developed based on the "fun learning", where the students would be faced on the several instructions and games' rules.
- 6. Development model of learning media

There were a lot of development model of research and development (R&D) used in a research. One of the development model needed to get a good learning media that could help the students got the learning objective.

- a. Development model from Alessi & Trollip (2001), development model for the multimedia development. This model was oriented to the new developer, this model was easy to be understood and resumed, and also can be used in a lot of subjects. The steps of the development model were planning, designing, and development.²⁵
- b. According to Hannafin and Peck (1988) in Yaumi (2018), CAI Design Model is a model of learning design and development based computer to develop learning activity. ²⁶ CAI Design Model consists of four steps they are need assessment, design, development and implementation, evaluation and revision.²⁷
- c. According to Luther in Sutopo (2012), development model known as Multimedia Development Life Cycle (MDLC) consisted of six steps, they were concept, design, material collecting, assembly, testing, and distribution.²⁸

²⁵ Steven, Alessi, Stanley Trollip, *Multimedia for Learning Method and Development* (Massachusetts: Allyn & Bacon, 2001), pp. 408-413

²⁶ Muhammad Yaumi, *Media dan Teknologi Pembelajaran* (Jakarta: Prenadamedia Group, 2018), pp. 97

²⁷ Muhammad Yaumi, *Media dan Teknologi Pembelajaran* (Jakarta: Prenadamedia Group, 2018), pp. 97

²⁸ Ariesto Sutopo, Teknologi Informasi dan Komunikasi dalam Pendidikan (Yogyakarta: Graha Ilmu, 2012), pp. 128

- d. ASSURE development model was the development model that consisted of six development steps; they were Analyse learner characteristic, State objective, Select or modify media, Utilize, Require learner response, and evaluate.²⁹
- 7. Assessment criteria of learning media

According to Sutopo (2012), ISO (International Organization for Standardisation) 9126 model developed on 1991 as the completeness of the framework to evaluate the software quality. On the ISO 9126 model, there were six parts of evaluation, they were:³⁰

- a. Functionality, the ability of the software works to fulfil the order, the result gained was accurate, and can interact with another device.
- b. Reliability, minimizes mistakes, can handle mistakes, and can repair mistakes.
- c. Usability, ability of use uses the software, easy to be leaned by the user, user can interact with the system easily, and the attractive interface.
- d. Efficiency, ability of the system to respond task and the efficient speed.
- e. Maintainability, the ease to solve the problem and the ease to change the software.
- f. Portability, the ease of the product to be moved to another place, the ease to be installed, can be used on a different standard, and so on.

According to Alessi and Trollip (2001), the quality criteria to evaluate the interactive multimedia were; (1) scope of learning, (2) supporting

²⁹ Azhar Aryad, *Media Pembelajaran* (Jakarta: Rajawali Pres, 2014), pp.67

³⁰ Ariesto Sutopo, *Teknologi Informasi dan Komunikasi dalam Pendidikan* (Yogyakarta: Graha Ilmu, 2012), pp. 165-166

information, (3) effectiveness, (4) pedagogy, (5) interface, (6) navigation, and (7) reliability of the program.³¹

According to Thorn in Munir (2009), an interactive media has to fulfill six criteria of assessment, they were: (1) the ease of navigation, (2) content of cognition, (3) presentation of the information, (4) integrated media, (5) Aesthetic, and (6) the whole function.³²

C. Conceptual Framework

In language learning process, one of the most important things that should be exist is the language learning materials, it can be anything that facilitate the learning process. One of the most important materials was grammar which studied about how to arrange the words into a sentence with the grammatical order such as tenses.

In learning process, teachers also need a media to deliver the materials for the students. There are various types of media can be used by the teachers to teach. Nowadays, the development of technology should be used to facilitate the leaning process. The existence of technology has positive contribution in the field of leaning. As stated by Azhar Arsyad (2014), leaning media was all of the things used to deliver message or information. He stated that learning media should help to stimulate students' learning interest.

To stimulate student interest, the media can be used was interactive media which was a combination media among several media such as text, picture, graphic, sound, animation, interaction, and other media that have been combined in a digital file. One of the media can be used was android application.

³¹ Steven, Alessi, Stanley Trollip, *Multimedia for Learning Method and Development* (Massachusetts: Allyn & Bacon, 2001), pp. 414

³² Munir, Pembelajaran Jarak Jauh Berbasis Teknologi Informasi dan Komunikasi (Bandung: Alfabeta, 2009), pp. 219-220

With the application, teacher and student can access the learning materials in a different way.

Because of the practicality of mobile phone, the application can be operated everywhere and every time. Which means the students can review the lesson wherever and whenever they want to. As we know, there are several factors than can affect the lesson repetition by the students, including the physical and psychological condition, learning resources, and learning facilities owned by the students.

The principle of learning that emphasizes the need for repetition is the theory of power psychology. According to the theory, learning is training the power that exists in human which consists of the power of observing, responding, remembering, fantasizing, feeling, thinking, and so on.³³

In learning process, the more lessons are repeated, the more they can be remembered by the students. Repetition has a big involvement in a learning process, because with the repetition, the learning material will remain embedded in the students' brain.

Repetition can be done by reading, and also be done by re-learning the learning material that has been learned for example by making a summary. Another theory that emphasized principles of repetition is Thordike's theory of connectionism. In the theory of connectionism, Thordike argues that learning is the formation of relationship between stimulus, response, and repetition of the experience increases the chance of the right response.³⁴

As the researcher stated before, android application can solve the problem to help the students improve their knowledge especially in English. That is why,

³³ Nana Sudjana, *Dasar-Dasar Proses Belajar Mengajar*, (Bandung: Sinar Baru Algensindo, Cet. 3, 1995), pp. 83-84

³⁴ Dimyati, at all., *Guru dalam Proses Belajar Mengajar*, (Jakarta: Bumi Aksara, 2004), pp.
39

in this research, the researcher designed an interactive android application for present tense materials. The development model used in this research was Computer Assisted Instruction Design Model. There were some steps that the researcher did. The first was need analysis. The purpose of need analysis in this research was to find out what the students need for the interactive android application for present tense materials. The second was design. The research collected data to design the present tense materials based on the students's need. The third was development and implementation. The researcher developed the design of an interactive android application for the present tense materials. The material designed, then, evaluated by the experts. Then, after evaluating by the experts, the material design revised and the result of the revision been the final product of this research.

UNIVERSITAS ISLAM NEGERI

S

MAKAS

19

CHAPTER III

RESEARCH METHOD

A. Research Method

Since the objective of this reearch was to design an interactive android application for present tense materials, this research was classified as Research and Development. Research and Development is a research method that is used to produce a product and to examine the effectiveness of the product.³⁵ According to Latief (2013), R & D is a name of research method involving the classroom problems, studying recent theories of educational product, validating the products to experts, and field testing the products.³⁶

B. Development Model

The development model of this research was adabted from Hannafin and Peck Model. The name of this model was "The CAI design model" (CDM). The researcher used this model because, according to Hannafin and Peck (1988) in Yaumi (2018), CAI Design Model is a model of learning design and development based computer to develop learning activity. ³⁷ Comparing with the other model, this model was the most suitable model for designing an interactive android application for present tense materials. CAI Design Model consists of four steps they are need assessment, design, development and implementation, evaluation and revision.³⁸

³⁵ Sugiono, *Metode Penlitian Pendidikan: Pendekatan Kuantitative, Kualitatie, dan R&D* (Bandung: Alfabeta, 2016), pp. 407

³⁶ Adnan Latief, *Research Method on Language Learning: An Introduction* (Malang: Universitas Negeri Malang Press, 2013), pp. 171

³⁷ Muhammad Yaumi, *Media dan Teknologi Pembelajaran* (Jakarta: Prenadamedia Group, 2018), pp. 97

³⁸ Muhammad Yaumi, *Media dan Teknologi Pembelajaran* (Jakarta: Prenadamedia Group, 2018), pp. 97

In this research, the researcher conducted some steps in designing an interactive android application for present tense materials as follows:

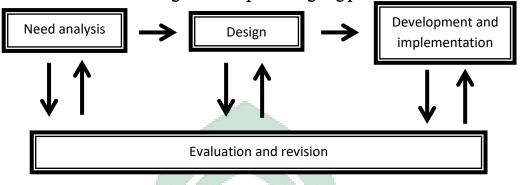


Figure 3.1 steps in designing product

1. Need analysis

The first step to design a product was need analysis. The researcher analyzed the students' need of the design of present tense materials through android application. In this step, the researcher gave need analysis questionnaires to the students.

2. Design

The aim of this step was to identify and collect tools, materials, and sources that can be used to produce the good product.³⁹ In this step, the researcher used the result from the need analysis step to collecting the data that was used in designing the product.

3. Development and implementation

The third step was development and implementation. The product that was designed in this research was an interactive android application for Present Tense Materials. After collecting the data, the researcher designed the product. After that, the product was evaluated by the experts. Then, the product was

³⁹ Muhammad Yaumi, Media dan Teknologi Pembelajaran (Jakarta: Prenadamedia Group, 2018), pp. 98

taken to the students. At that time, the students gave their assessment about the product.

4. Evaluation and revision

Evaluation and revision was the step that existed in the entire step of this research. Hannafin and Peck Model emphasized at evaluation and revision. Thus, there always was evaluation and revision in every step on this research.

C. Research Subject

The subject of this research were:

- A.

 Need analysis subject was the fourth semester students of English Education Department at Alauddin State Islamic University of Makassar, Class 3.4 that consists of 45 students.

 Design subject was the researchers of this research that consisted of 3 researchers.

3. Development subject was the researchers of this research that consisted of 3 researchers.

4. Evaluation subject were 2 experts and the fourth semester students of English Education Department at Alauddin State Islamic University of Makassar, Class 3.4 that consists of 45 students.

KASSAR

D. Types of Data

There were two kinds of data in this research, they were quantitative and qualitative data. The quantitative data were the result of the need analysis, experts evaluation, and the students evaluation. While the qualitative data were the comment or opinion from the expert related to their assessment of the product.

E. Research Instrument

Research instrument is a tool used to survey the realm and social phenomena that is observed.⁴⁰ In this research, the researcher used questionnaires and evaluation checklist as the instruments. The questionnaire used in this research was need analysis questionnaires. Beside questionnaire, the researcher also used evaluation checklist to evaluate the product.

F. Data Collection Procedures

In this research, the data collected through questionnaire and evaluation checklist. To collect the data, the researcher conducted some procedures. *Firstly*, the researcher analyzed the students need of learning materials through need analysis questionnaire. *Secondly*, the evaluation checklist used to evaluate the product was given to the experts. Opinions and suggestions from the experts was used to find the appropriateness of the designed material. The evaluation checklist used a *likert scale* to collect the data.

Thirdly, the research did a revision to the product. After that, the product was showed to the students of English Education Department. After that, the evaluation checklist was given to the students to know the students' acceptability of the product. The students' evaluation checklist used a *likert scale* to collect the data.

G. Evaluation

1. Evaluation Subject

The subjects were the students of English Education Department class PBI 3.4 that consist of 45 students.

⁴⁰ Sugiono, *Metode Penlitian Pendidikan: Pendekatan Kuantitative, Kualitatif, dan R&D* (Bandung: Alfabeta, 2016), pp. 148

2. Evaluation Design

Evaluation design was adapted from Nieveen and Plomp model. Nieveen and Plomp model distinguish between formative and summative evaluation because both evaluations serve different functions.

The function of formative evaluation is 'to improve'. It focuses on uncovering shortcomings of an object during its development process with the purpose to generate suggestions for improving it. The function of summative evaluation is 'to proof'. A summative evaluation is carried out to gain evidence for the effectiveness of the intervention and find arguments that support the decision to continue or terminate the project.⁴¹

Because of the limitation of the time and fund, the researcher only used formative evaluation in this researcher. Therefore, there were several steps in validation and evaluation phase, they were:

a. Screening

In this step, the researcher checked the product and consult with the researcher's consultants about the product that have been prepared. The purpose of this step was to get input, criticism, and advise from the consultants about the quality of the product before it was evaluated by the experts.

b. Expert evaluation

The experts evaluated the product to know the weaknesses of the product. The result of the expert evaluation was the reference material to make the product revision.

KASSAR

c. Students evaluation

⁴¹ Jan Van Den Ekker, et al, *An Introduction to Educational Design Research* (SLO: Netherland Institute for Curriculum Development, 2010), pp. 92

The aim of this evaluation was to know the students' response toward the product and to know the properness of the product based on the students' perspective.

H. Data Analysis Technique

In this research, there were two kinds of data. They were qualitative and quantitative data. The qualitative data was the critics, comments, or suggestions from the experts. The researcher interpreted the qualitative data and used the interpretation to revise the product. Besides, The quantitative data from the experts and the students was analyzed using some steps as follows:

1. Need analysis questionnaires

The data of need analysis questionnaire was analyzed using frequencies and percentages. Each question that had the highest percentages of the answers was considered representing the students' needs. The percentage can be calculated by formula:

$$P = \frac{F}{N} \times 100\%$$

Where:

- P = percentage F = frequency N = total of respondents
- 2. Evaluation checklist
- a. Calculate the total score and the mean score for each component. The mean score can be calculated by formula:

 $X = \frac{\sum x}{N}$

Where:

X = the mean of each component

$$\sum x =$$
 the total existing score

- N = the score ideal of every component
- b. Determine the interval of the interpretation of the mean score. The interval can be formulates as follow:

Range = score maximum – score minimum

$$= 5 - 1$$
$$= 4$$
Interval
$$= \frac{range}{number of interval}$$
$$= \frac{4}{5}$$
$$= 0.8$$

c. Form an interval table

 Table 3.1 properness category

	No	Mean score	Properness Categor	
	1	1.00 - 1.80	Very poor	
	2	1.81 – 2.60	Poor	
	3	2.61 - 3.40	Fair	
	4	3.41 - 4.20	Good	
1	5	4.21 - 5.00	Very good	
		AU	DDIN	

d. The result of the mean score was used to give the interpretation of the properness of the product using the properness category above.

CHAPTER IV

FINDINGS AND DISCUSSIONS

This chapter consisted of two items, the findings of the research and the discussion of the research findings. In finding item, the researcher showed all of the data which were collected during the research. While, in the discussion item the researcher analysed all of the data in finding item.

A. Findings

Findings that were explained in this chapter consisted of three parts, they are (1) the result of the students' need analysis of an interactive android application for present tense materials. (2) The design of an interactive android application for present tense materials. (3) The students' acceptability of the interactive android application for present tense materials.

1. The result of the students' need analysis of an interactive android application for present tense materials

The result of the need analysis was used as the guidance for the researcher in designing an interactive android application for present tense materials. The students' need analysis of an interactive android application consisted of seven aspects, they were (1) Basic information about the learners. (2) Goals. (3) Information about learning media. (4) Learner role. (5) The need of interactive learning media of present tense. (6) The aspect of materials need of interactive learning media. (7) The physical (layout) need of present tense interactive learning media.

a. Basic information about the learners

The following table showed the percentage of the students' basic information gained from the need analysis questionnaire from 45 respondents.

		e of the Students Das	Number	Total
Indicator	Question	Answer choice	of voter	students
The learners' conception about present tense	What do you think about present tense materials?	a. Difficult to understandb. Easy to understand	29 (64.44%) 16 (35.55%)	45
The learners' knowledge level	Your English level, especially in comprehending Present Tense materials, is:	 a. Beginner: know the form of the tenses but couldn't make my own sentences and don't know the function of the sentences (when and where the sentences can be used). b. Intermediate: know the form of the tenses and can make my own sentences but don't know the function of the sentences (when and where the sentences (when and where the sentences can be used). 	12 (26.67%) 25 (55.56%)	45
		c. Advance: know the form of the tenses, can make my own sentence, and know the function of the sentences (when and where the sentences can be used).	8 (17.78%)	

Table 4.1 The Percentage of the Students' Basic Information

Table 4.1 shows in the first indicator, there were 29 (64.44%) students claimed that present tense material was difficult to understand, and 16 (35.55%) students claimed that present tense material was easy to understand. In the second indicator, in terms of the students' English level especially in comprehending present tense material, most of the students, 25 (55.56%) students, considered that they were in the intermediate level of English.

b. Goals

The following table showed the percentage of the students' goal in learning present tense materials gained from the need analysis questionnaire from 45 respondents.

Indicator	Question	Answer choice	Number	Total
			of voter	students
		a. I want to	22	
		improve my	(48.89%)	
		speaking		
		skill		
	Why do you	b. I want to	28	
The learners'	learn present	improve my	(62.22%)	
goals in	tense?	writing skill		45
learning present	(You can	c. I want to	15	43
tense	choose more	improve my	(33.33%)	
A	than one)	reading skill		
× ~		d. I want to	13	
	мака	improve my	(28.89%)	
		listening		
		skill		

Table 4.2 The Percentage of the Students' Goals

The table above shows that in terms of learners' goal in learning present tense material. Most of the students which were 28 (62.22%) students wanted to improve their writing skill. The rest of the students wanted to improve their speaking, reading, and listening skill.

c. Information about learning media

The following table showed the information about learning media in learning present tense materials gained from the need analysis questionnaire from 45 respondents.

Indicator	Question	Answer choice	Number	Total
			of voter	students
	Is there any	a. Yes	45	
The	present tense		(100%)	
availability of	learning media	b. No	-	
present tense	can be used in			45
learning	learning and			
media	teaching	10		
	process?			
		a. The media is	18	
		good and	(40%)	
		enough to be		
		used in		
		learning		
		process		
the		b. The media is	25	
	What do you	good but not	(55.56%)	
conception	think about	enough to be		45
about present	present tense	used in		43
tense learning	learning media?	learning		
media	D A D U	process	1	
		c. The media is	2	
		not good and	(4.44%)	
	MAKA	not enough		
	IN A IS A	to be used in		
		learning		
		process		
the role of the		a. I cannot	7	45
media for the	II	understand	(15.56%)	
learner	How much the	the materials		
	learning media	well		
	can help you to			
	understand the			
	present tense	b. I can	29	
	materials?	understand	(64.44%)	
		the materials		
		but I still		

Table 4.3The Percentage of the Information about Learning Media

confuse how to use it in the real situation c. I can understand the materials	9 (20%)	
and can use it in the real situation		

Table 4.3 shows in the first indicator, 45 (100%) students said that there was any present tense learning media can be used in learning and teaching process. The second indicator, asking about the students' opinion about present tense learning media, there were 25 (55.56%) students said that the present tense learning media was good but not enough to be used in learning process. There were 18 (40%) students said that the present tense learning media was good and enough to be used in learning process. And there were 2 (4.44%) students said that the present tense learning media was not good and not enough to be used in learning process.

The third indicator, asking about the role of the learning media for the students, most of the students, 29 (64.44%) students, claimed that they can understand the materials but still confuse how to use it in the real situation. There were 9 (20%) students claimed that they can understand the materials and can use it in the real situation. And the rest claimed that they cannot understand the materials.

d. Learner role

The following table showed the information about the learner role in learning present tense materials gained from the need analysis questionnaire from 45 respondents.

Indicator Question		Answer choice	Number of voter	Total students
	How do you learn	a. I'm taught by someone (teachers/friends/other s)	25 (55.56%)	45
Learning	Present tense materials?	b. I learn from bookc. I learn from other	6 (13.33%) 14	
style	What is your learning	media such as interneta. Audiob. Visual	(31.11%) 6 (13.33%) 24 (53.33%)	45
	style?	c. Audio visual	15 (33.33%)	
Type of learning activity	I like to learn:	a. Individual b. In Pairs c. In Small group d. In big group	12 (26.67%) 4 (8.89%) 21 (46.67%) 8 (17.78%)	45

Table 4.4The percentage of the Learner role

Table 4.4 shows in the terms of learning style, most of the students which were 25 (55.56%) students learned present tense materials by being taught by someone (teacher/friend/other). The rest learned from book and from other media which percentage at 13.33% and 31.11%. Besides, most of the students' learning style was visual which percentage at 53.33%.

In terms of the type of learning activity that the students like, mostly, the students like to learn in a small group which percentage at 46.67%. In the other hand there were 12 (26.67%) students liked to learn individually, 8 (17.78%) students liked to learn in big group, and 4 (8.89%) students liked to learn in pair.

e. The need of interactive learning media of present tense

The following table showed the information about the need of interactive learning media of present tense materials gained from the need analysis questionnaire from 45 respondents.

Present Tense					
Indicator	Question	Answer choice	Number	Total	
			of voter	students	
		a. Learning	29	45	
		media is	(64.44%)		
		good, learn			
		using the			
		media will be			
		easier because			
		the flexibility			
		of the media.			
The		b. Learning	10		
conception	What do you	media is good	(22.22%)		
about present	think about	but it is not			
tense learning	present tense	effective to be			
media	learning media	used in			
technology	integrated with	learning			
based	technology?	because it can			
Uascu	UNIVERSITAS	break the			
		students'			
···· • • • • • • • • • • • • • • • • •		focus on			
	LAU	learning.			
	МАКА	c. Learning	6		
	MAKA	media is not	(13.33%)		
		good to be			
		used in			
		learning.			
Kind of	What kind of	a. Android	24	45	
present tense	present tense	application	(53.33%)		
learning	learning media	b. e-book	5		
media	technology	-	(11.11%)		
technology	based that you	c. web blog	14		
based that the	like?		(31.11%)		
students like					

Table 4.5 The Percentage of the Students' N	leed of Interactive Learning Media of
---	---------------------------------------

Table 4.5 shows in that in the first indicator, asking about the students' opinion about present tense learning media integrated with technology, there were 29 (64.44%) students considered that the learning media was good, learn using media will be easier because the flexibility of the media. There were 10 (22.22%) students considered that learning media was good but it was not effective to be used in learning because it can break the students' focus on learning.

In the second indicator, asking about present tense learning media that the students like, there were 24 (53.33%) students liked android application, there were 14 (31.11%) students liked web blog, and there were 5 (11.11%) students liked e-book.

f. The aspect of materials need of interactive learning media

The following table showed the information about the aspect of materials need of interactive learning media gained from the need analysis questionnaire from 45 respondents.

Table 4.6 The percentage of the students' need of materials of interactive
UNIVERSITES in media

Indicator	Question	Answer choice	Number	Total	
A	\mathbf{A}	11111	of voter	students	
		a. Definition	4	45	
	MAK	ASSAR	(8.89%)		
		b. Kinds of	6		
		present tense	(13.33%)		
Vind of	What kind of	c. Function	4		
Kind of materials	present tense		(8.89%)		
materials	materials that	d. Form	4		
	you want?		(8.89%)		
		e. Time signal	2		
			(4.44%)		
		f. All aspects (a,	25		
		b, ,c, d, and e)	(55.56%)		
The	Is it important	a. Yes	40	45	
importance	to give some		(88.89%)		

of example	example in the materials?	b. No	5 (11.11%)	
The presentation of materials	How is the presentation of the materials that you want?	 a. Present the materials deductively (explain the formula first and give the example in the end of the materials) b. Present the material inductively (give the example first and conclude the formula in the end of the materials) 	30 (66.67%) 15 (33.33%)	45
The importance of exercises	Is it important to give some exercises?	a. Yes b. No	40 (88.89%) 5 (11.11%)	45
The important of evaluation	Is it important to give evaluation in the end of the materials?	a. Yes b. No S ISLAM NEGERI	40 (88.89%) 5 (11.11%)	45

Table 4.6 shows that in the first indicator, asking about present tense materials that the students wanted to learn, most of the students which were 25 (55.56%) students wanted all aspect of present tense (definition, kinds of present tense, function, form, and time signal).

In the second indicator, asking about the importance of giving some example, most of the students, 40 (88.89%) students, said that giving example in the materials was important, and the rest said that it was not important.

In the terms of the presentation of the materials that the students want, there were 30 (66.67%) students chose the materials presented deductively, and there were 15 (33.33%) students chose the materials presented inductively.

Besides, in term of the importance of giving some exercises and evaluation, there were 40 (88.89%) students said that giving some exercises and evaluation was important, and the rest said that giving some exercises and evaluation was not important.

g. The physical (layout) need of present tense interactive learning media

The following table showed the information the physical need of present tense interactive learning media gained from the need analysis questionnaire from 45 respondents.

Interactive Learning Media					
Indicator	Question	Answer	Number	Total	
		choice	of voter	students	
		a. Black and	12	45	
	I like the	white	(26.67%)		
The color	application that				
	ISINIVERSITAS IS	b. Colorful	33		
			(73.33%)		
the	Is it important to	a. Yes	37	45	
importance	give some	DDI	(82.22%)		
ofpicture	pictures or	b. No	8		
and	animation in the	SSAR	(17.78%)		
animation	application?				
		a. Calibri	15	45	
			(33.33%)		
		b. Times new	15		
	What kind of font	roman	(33.33%)		
the font of	that can be used	c. Comic sans	3		
the letter	in present the	MS	(6.67%)		
	materials?	d. Arial	7		
			(15.56%)		
		e. Others	5		
			(11.11%)		
the	Is it important to	a. Yes	35	45	

Table 4.7 The Percentage of the Students' Need of the Physical of Present Tense

importance	provide menu bar,		(77.78%)	
of menu bar,	icon, and some	b. No	10	
icon, and	tools that can help		(22.22%)	
tools	the learner to use			
	the application?			
	Is it important to	a. Yes	20	45
the	provide audio to		(44.44%)	
importance	make the learning	b. No	25	
of audio	media more		(55.56%)	
	interactive?			
the	Is it important to	a. Yes	29	45
	provide video in		(64.44%)	
importance of video	the application?	b. No	16	
			(35.56%)	

Table 4.7 shows that in the first indicator, asking about the color, there were 33 (73.33%) students liked the colorful application and there were 12 (26.67%) students liked the black and white application.

In terms of the importance of picture and animation, most of the students which were 37 (82.22%) students said that giving some pictures and animations was important and there were 8 (17.78%) students said that giving some pictures and animations was not important. In term of the font of the letter, there were two fonts mostly chosen by the students. They were Calibri and Times New Roman. There were 15 (33.33%) students chose Calibri and Times New Roman to be used in the application.

In the fourth indicator, asking about the importance of menu bar, icon, and tools, there were 35 (77.78%) students said that providing the menu bar, icon, and tools was important and the rest said it was not important.

In the fifth indicator, asking about the importance of audio, most of the students which were 25 (55.56%) students said that giving some audios was not important and the rest said that it was not important. In terms of the importance of video, there were 29 (64.44%) students said that giving some videos was important and the rest said that giving some videos was not important.

2. The design of an interactive android application for present tense materials

The interactive android application for present tense materials was designed based on the result of the students' need analysis. Although in the process of designing the interactive android application, there were many adjustments with a number of considerations, the result of the students' need analysis questionnaires remained as a reference in the process of designing the interactive android application for present tense materials.

a. The prototype design of the interactive android application for present tense materials

The prototype design of the interactive android application for present tense materials could be seen on the pictures below.

1) Application icon Figure 4.1 Application Icon

Figure 4.1 shows the application icon of the interactive android application for present tense materials. After installing the application, the application appeared on the homescreen of the devise. The fuction of the application icon was the start tool to open the application. The application would be opened after clicking the icon. The text under the picture which was Tenses was the name of the application.

2) Home page

Figure 4.2 Homepage



Figure 4.2 shows the home page of the application. Homepage was the first page that would be appeared after opening the application by clicking on the application icon. The homepage consisted of the brief definition of tenses, menu icon of the tenses materials: there were present tense, past tense, and future tense, there was also menu icon for the evaluation, and the tool to go to the application information under the menu icon of the materials.

3) Material page

Figure 4.3 Material Page

← Present	Tense	← Present Tense
	NT TENSE	 b. Form (+) affirmative : S + V₁ (s/es) (-) negative : S + do/does + not + V₁
1. Simple present	tense	(?) Integrative : $Do/does + N(1 + V_1)$
forms of pre Simple preset form or the simple form infinitive; and called the thir tense indicativ Example I work in a big assistant of th They help Jun My teacher ter Jane talks abo b. Form (+) affirmative (-) negative : 3 (2) Interrogativ Example You ask her a : You do not ask	company as an le manager a to solve his problem sches me many things ut her experiences $:S + V_1 (s/es) $ $: do/does + not + V_1 ?$ simple question her a simple question	Example You ask her a simple question You do not ask her a simple question Do you ask her a simple question? She knows the answer She does not know the answer? Does she know the answer? Mr. Yaumi tells me to collect the paper Mr. Yaumi dees not tell me to collect the paper Does Mr. Yaumi tell me to collect the paper? NOTES ON THE SIMPLE PRESENT, THIRD PERSON SINGULAR • In the third person singular the verb always ends in -s: He needs, she thinks, he takes, she brings. • Negative and question forms use
Do you ask he	r a simple question?	DOES (= the third person of the auxiliary 'DO') \pm the infinitive of the
TRY	EXERCISE (>)	TRY EXERCISE (>)
← Presen	nt Tense	
 To expre- repeated situation I smoke i (unchang large city To give ir You walk and then To expre- present c Your exa To expre- conjunct 	m starts at 09.00 ss future time, after some ions: after, when, before, as	d. Time signal Usually Generally Every day/week/ month/ year Every morning Always Seldom Rarely Once a week Twice a year Three times a day Often Frequently Never Sometimes Etc. Etc.
Friday.	until: 1 when you come next as soon as you finish it.	They never think about that. Agus eats three times a day. 2. Present continuous tense
		a. Definition Present continuous tense is a verb tha composed of two parts or usually calls as verb phrase - the present tense of
	areful! The simple present to express actions	the verb to be + the present participle

Figure 4.3 shows the material page. The material page was the page that would be appeared after clicking one of the menu icon on the homepage. The material page consisted of all of the present tense materials such as definiton, form, function, time signal, and example of the tenses. Besides, there was the try out icon beneath the page.

4) Exercise page

Figure 4.4 Exercise Page

← Exercise	← Exercise
Present Tense	Present Tense
Question 1.	Question 1.
Parents always their children	Parents always their children
Are loving	Are loving
Is loving	Is loving
Love	Love Loves
CLoves	loved
loved	
Submit Answer	Next Question ⇒ Your answer is right
Qurrent Score: 0 right answers out of 4 possible.	Qurrent Score: 1 right answers out of 4 possible.
← Exercise Below are y	our results:
AL 3 right a of 4 que	nswers

Figure 4.4 shows the exercise page. The page would be appeared after clicking the try out icon on the material page. This page consisted of multiple choice questions as the exercise for the students. Every questions has five

possible answers could be chosen. To answer the question, click one of the possible answers and submit the answer by clicking the submit answer menu under the question. After answering all of the questions and submitting the answer, the scoring page would be appeared with the total score of the exercise result.

5) Evaluation page

	Figure 4.5 Ev	aluation Page
÷	Evaluation	← Evaluation
	Evaluation 1	Evaluation 1
	Question 1.	Question 3.
In	the summer, Jian to find a new job for six months.	We football next week
	Will trying	Are going to play
	Will be trying	 Are going to playing
	Will have been trying	Going to play
	Will have trying	Going to playing
	Will try	Go to play
	vviir dy	
	Submit Answer	
1	Qurrent Score: 0 right answers out of 6 possible.	Your answer is wrong Qurrent Score: 2 right answers out of 6 possible.
	MAKAS	SAR
	← Evaluation	
	Below are your re	esults:
	50 %	6

3 right answers of 6 questions Figure 4.5 shows the evaluation page. The evaluation page appeared after clicking the menu icon of evaluation on the homepage. This page consist of multiple choice questions. Every questions has five possible answers could be chosen. To answer the question, click one of the possible answers and submit the answer by clicking the submit answer menu under the question. After answering all of the questions and submitting the answer, the scoring page would be appeared with the total score of the exercise result.

6) About application page



Figure 4.6 shows the about application page. The page would be appeared after clicking the about application menu icon on the homepage. The page consisted of the information about the application and also the information about the researcher who designed and developed the application.

b. The result of the expert evaluation checklist

The expert evaluation checklist was the evaluation checklist that used to know the properness of the product before it would be used as the learning media for present tense materials. The expert evaluation checklist consisted of four part, they were (1) Content of cognition, (2) Scope of Learning, (3) Interface design, and (4) Ease of use and navigation. The result of the evaluation was the data gained from the experts using likert scale from 5 to 1.

The mean score of the evaluation checklist of every indicator interpreted into the properness category based on the table below

	1 0 1						
	No	Mean score	Properness Category				
4	1	1.00 - 1.80	Very poor				
	2	1.81 - 2.60	SLAM NPOOPRI				
	3	2.61 - 3.40	Fair				
	4	3.41 - 4.20	S S Good R				
	5	4.21 - 5.00	Very good				

Table 4.8	Properness	Category
1 auto 4.0	TTOPETHESS	Category

1) Content of cognition

Table 4.9	The Result	of Expert	Evaluation	on the (Content o	of Cognition	Aspect

			sment	Mean	Droporposs
	Indicators	Expert	Expert		Properness category
		1	2	score	category
1	The application can be used as a	5	5	5	Very good
	learning media				
2	The materials presented are easy	4	5	4.5	Very good
	to be understood				
3	The presented examples can help	4	4	4	Good
	the students to understand the				
	materials				
4	The exercises can help the	4	4	4	Good
	students to improve their				
	comprehension				
5	evaluations can help the students	5	4	4.5	Very good
	to measure their comprehension				
6	The application can help the	5	4	4.5	Very good
	students in learning				
	Total			4.42	Very good

Table 4.9 illustrates the result of expert evaluation for the content of cognition aspects. There were six indicators assessed by the experts. The table showed that based on the expert evaluation, the content of cognition aspects of the interactive android application for present tense materials was very good which got total mean score 4.42.

2) Scope of Learning A K A S S A R

Table 4.10 The Result of Expert Evaluation on the scope of Learning Aspect

No.		Asses	Assessment		Properness
	Indicators	Expert	Expert	score	category
		1	2		
1	The presented materials are appropriate to be used for	5	4	4.5	Very good
	learning tenses				
2	The presented materials are comprehensive for learning	4	4	4	Good
	tenses				

3	The presented materials are explicit to be understood	4	4	4	Good		
4	The materials presentation are proper and valid for learning tenses	4	4	4	Good		
5	The exercises are proper to improve students' knowledge	4	4	4	Good		
6	The exercises are proper to improve students' knowledge	5	4	4.5	Good		
7	The language used in the application is understandable	5	4	4.5	Good		
	Total 4.21 Very good						

Table 4.10 illustrates the result of expert evaluation for the scope of learning aspect. There were seven indicators assessed by the experts. The table showed that based on the experts validation, the scope of learning aspect of the interactive android application for present tense materials was very good which got total mean score 4.21.

3) Interface design

No.		Asses	Assessment		Properness
	Indicators	Expert	Expert	score	category
		1	2		
1	The text size in the application	4 8	/3 R	4.5	Very good
	is proportional, so the materials				
	are easy to be read				
2	The font used in the	5	5	5	Very good
	application is readable				
3	The text color are compatible	5	4	4.5	Very good
	with the background				
4	The pictures is attractive	4	4	4	Good
5	The pictures size are good	4	4	4	Good
6	The presentation of the	4	4	4	Good
	application is attractive				
7	The layout is good	5	4	4.5	Very good
	Total			4.35	Very good

Table 4.11 The Result of Expert Evaluation on the Interface Design Aspect

Table 4.11 shows the result of expert evaluation for the interface design aspect. There were seven indicators assessed by the experts. The table showed that based on the experts validation, the interface design aspect of the interactive android application was very good which got the total mean score 4.35.

4) Ease of use and navigation

A lispeet										
	Asses	sment	Mean	Properness						
Aspects	Expert	Expert Expert		category						
	1	2								
The tool and navigation	5	4	4.5	Very good						
menu are easy to be reached	nep.									
The features of the	5	4	4.5	Very good						
application run well		-1/								
You can learn how to use	5	4	4.5	Very good						
the application easily										
You can learn how to use	5	4	4.5	Very good						
the application easily										
The application is easy to be	5	3	4	Good						
installed on the device										
The application is safe to be	5	4	4.5	Very good						
used										
Total	MA 121.2	NEGERI	4.42	Very good						
	The tool and navigation menu are easy to be reached The features of the application run well You can learn how to use the application easily You can learn how to use the application easily The application is easy to be installed on the device The application is safe to be used	AspectsAssessAspectsExpert11The tool and navigation menu are easy to be reached5The features of the application run well5You can learn how to use the application easily5You can learn how to use the application easily5The application is easy to be installed on the device5The application is safe to be used5	AspectsAssessmentAspectsExpertExpert12The tool and navigation menu are easy to be reached54The features of the application run well54You can learn how to use the application easily54You can learn how to use the application is easy to be installed on the device53The application is safe to be used54	AspectsMean scoreAspectsExpertExpertscore1212The tool and navigation menu are easy to be reached44.5The features of the application run well544.5You can learn how to use the application easily544.5You can learn how to use the application easily544.5The application is easy to be installed on the device534The application is safe to be used544.5						

 Table 4.12 The Result of Expert Evaluation on the Ease of Use and Navigation

 Aspect

Table 4.12 shows the result of expert evaluation for the ease of use and navigation aspect. There were six indicators assessed by the experts. The table showed that based on the experts validation, the ease of use and navigation aspect of the interactive android application was very good which got total mean score 4.42.

5) The comment and suggestion from the expert

Besides validating the product using the questionnaires given by the researcher, the expert also gave their comments and suggestions about the

product. The comment and suggestion from the expert could be seen on the table below.

No	Expert	Comment and suggestion										
1	Expert 1	1. It's better to use bilingual for the application in order to										
		make the students easier to study by themselves										
		(individual learning)										
		2. Needs more number of exercises.										
		3. Check the mistyping										
		4. Add picture to make it more interesting.										
2	Expert 2	1. Make sure your application can be used for all kinds of										
		android system.										
		2. It will be better if you classify the exercise into some										
		level such as easy – medium – hard.										
		3. The number of exercise is very limited. You need to add										
		some questions to measure the students' grammar										
		knowledge.										

Table 4.13 The Comment and Suggestion from the Expert

Table 4.13 shows the comments and suggestions given by the experts. The first expert suggested using two languages in the application to make the students easier to understand the materials, the second suggestion was to add more exercises and evaluations, the third was the comment about the mistyping on the application, and the last was suggestion to add more pictures to make the application mere attractive.

The second expert suggested that the researcher has to make sure that the application could be used on all of the android systems. The second suggestion was to classify the questions on the exercise into some categories such as easy, medium, and hard. And the third suggestion was same as the suggestion from the first expert about the limited number of exercises. The expert suggested that the researcher has to add more number of questions on the exercise and evaluation. Thus, the students could measure their knowledge after learning the materials.

c. The result of product revision

After validating by the experts, the product evaluated and revised based on the result of the validation questionnaires and the comment and suggestion from the experts. The result of the product revision could be seen on th picture below.

1) Application icon



Figure 4.7 shows the application icon of the interactive android application for present tense materials. There was no revision of the application icon.

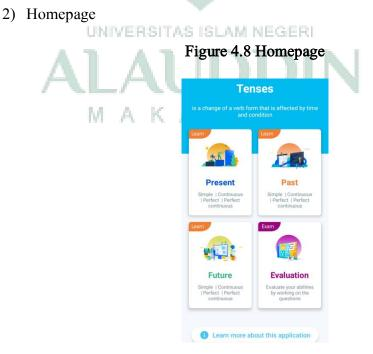


Figure 4.8 shows the home page of the application. Homepage was the first page that would be appeared after opening the application by clicking on the application icon. There was no revision for the homepage of the application. The homepage consisted of the brief definition of tenses, menu icon of the tenses materials: there were present tense, past tense, and future tense, there was also menu icon for the evaluation, and the tool to go to the application information under the menu icon of the materials.

3) Material page

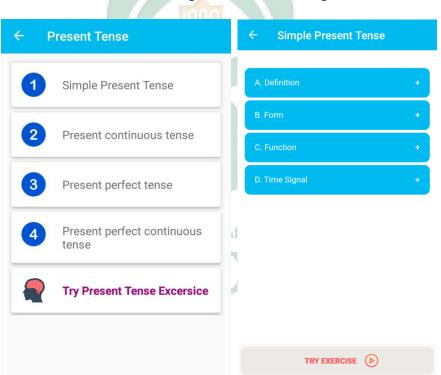


Figure 4.9 Material Page

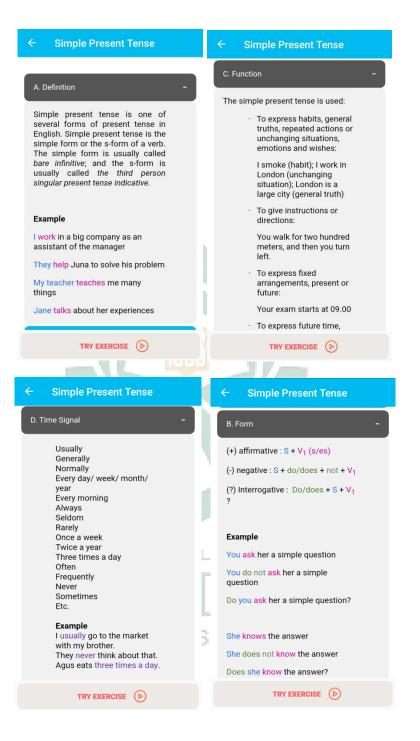


Figure 4.9 shows the material page. There were several revision for the materials page. The first was the color used on the screen; the second was there was the parting materials page before the main materials page. On the parting materials page, the students could choose the materials that they wanted to learn such as simple present tense, present continuous tense, present perfect tense,

present perfect continuoud tense, and exercise menu. After clicking one of the menu icon of the material, the student would find the main material page. The material page consisted of all of the present tense materials such as definiton, form, function, time signal, and example of the tenses. Besides, there was the try out icon beneath the page.

4) Exercise page

- Exercise	← Exercise
Present Tense	Present Tense
Question 1.	Question 1.
Parents always their children	Parents always their children
Are loving	Are loving
Is loving	Is loving
O Love	Love
Loves	Loves
Oloved	Oloved
Submit Answer	Next Question ⇔
Qurrent Score:	Your answer is right
0 right answers out of 20 possible.	Qurrent Score: 1 right answers out of 20 possible.

Figure 4.10 Exercise Page

UNIVER	(SITAS IS	LAN	INEGERI
← Exercise		÷	Exercise
Present	Tense		Below are your results:
Quest	on 2.		
Everybody wor	k hard every day.		750/
O Doesn't			75%
🔵 Isn't			
🔵 Don't			
🔵 Aren't			1E right anourage
Haven't			15 right answers of 20 questions
Next Que	stion ⇒		
Your answe	er is wrong		
Qurrent 1 right answers or			

UND/EDGITAG IGLAU MEGEDI

Figure 4.10 shows the exercise page. The page would be appeared after clicking the try out icon on the material page. This page consisted of multiple choice questions as the exercise for the students. Every questions has five possible answers could be chosen. To answer the question, click one of the possible answers and submit the answer by clicking the submit answer menu under the question. After answering all of the questions and submitting the answer, the scoring page would be appeared with the total score of the exercise result. There was no revision of this page. The researcher just added a number of questions.

5) Evaluation page

	← Evaluation	← Evaluation
		Evaluation 1
	Exam	Question 1.
	Evaluation 1	In the summer, Jian to find a new job for six months.
	Turn	Will trying
	Exam	Will be trying
	2 Evaluation 2	○ Will have been trying
		Will have trying
- A	Exam	O Will try
А	3 Evaluation 3	Submit Answer
		Qurrent Score: 0 right answers out of 6 possible.

Figure 4.11 evaluation page

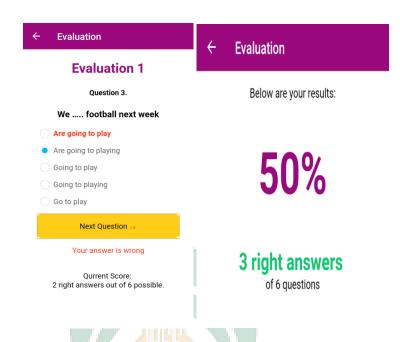


Figure 4.11 shows the evaluation page. The evaluation page appeared after clicking the menu icon of evaluation on the homepage. This page consist of multiple choice questions. Every questions has five possible answers could be chosen. To answer the question, click one of the possible answers and submit the answer by clicking the submit answer menu under the question. After answering all of the questions and submitting the answer, the scoring page would be appeared with the total score of the exercise result. There was no revision of this page. The researcher just added a number of questions and divided the questions into three parts of evaluations.

6) About application page



Figure 4.12 About Application Page

Figure 4.12 shows the about application page. The page would be appeared after clicking the about application menu icon on the homepage. The page consisted of the information about the application and also the information about the researcher who designed and developed the application.

3. The result of the students' acceptability of the interactive android application for present tense materials questionnaire

The product that has been validated by the experts and has been revised by the researcher was tried out by the students. The aim of the product try out was to know the students' acceptability of the product. The data of the students' acceptability was gained using questionnaire. There were four aspects assessed by the students. They were (1) Content of cognition, (2) Scope of Learning, (3) Interface design, and (4) Ease of use and navigation.

a. Content of cognition

Table 4.14 The Result of the Students' Acceptability Questionnaire on the
Content of Cognition Aspect

No.		N	Lum	hor	of vo	tor	Mean	Dronornogg
INO.	Indicators		100		-	-		Properness
		1	2	3	4	5	score	category
1	The presented materials are	125	-	18	7	20	4.04	Good
	appropriate to be used for							
	learning tenses							
2	The presented materials are	ł,	-	5	21	19	4.31	Very good
	comprehensive for learning		1					
	tenses	~						
3	The presented materials are	FS.	LA.	13	19	-13	4	Good
	explicit to be understood				-			
4	The materials presentation	-	-	10	22	13	4.07	Good
	are proper and valid for	/	1		1			
	learning tenses			0	A			
5	The exercises are proper to	-		8	15	22	4.31	Very good
	improve students' knowledge							
6	The exercises are proper to	-	-	8	16	21	4.29	Very good
	improve students' knowledge							
7	The language used in the	-	-	15	19	11	3.91	Good
	application is understandable							
Tota	1						4.13	Good

Table 4.14 illustrates the result of the students' acceptability questionnaire on the content of cognition aspect. There were six indicators assessed by the students. The properness of each indicator was good and very good. The table shows that based on the students' perspective, the properness of the interactive android application on the content of cognition aspect was good. The mean score of the total score gained was 4.01.

b. Scope of Learning

Table 4.15 The Result of the Students' Acceptability Questionnaire on the Scope of Learning Aspect

Table 4.15 shows the result of the students' acceptability questionnaire of the interactive android application for present tense materials on the scope of learning aspect. There were seven indicators assessed by the students. The

	Indicators Number of voter							Properness
	mulcators	1	2	3	4	5	score	category
1	The application can be used as	Z,	1	8	9	28	4.44	Very good
	a learning media		Ň					
2	The materials presented are	Ţ,	2	10	23	10	3.91	Good
	easy to be understood		1					
3	The presented examples can	-	1	15	20	10	3.89	Good
	help the students to understand		1					
	the materials							
4	The exercises can help the	ł,	3	19	14	9	3.64	Good
	students to improve their strag	18	LA	M N	EGE	RI		
5	evaluations can help the	-	3	10	14	18	4.04	Good
	students to measure their			1	1			
	comprehension					_		
6	The application can help the	- 1	5	10	19	16	4.13	Good
	students in learning							
	Total						4.01	Good

properness of each indicator was good and very good. The table shows that based on the students' perspective, the properness of the interactive android application on the scope of learning aspect was good. The mean score of the total score gained was 4.13. c. Interface design

Table 4.16 The Result of the Students' Acceptability Questionnaire on the
Interface Design Aspect

No.	Indicators	liestors Number of					Mean	Properness
	mulcators	1	2	3	4	5	score	category
1	The text size in the	-	-	3	20	22	4.42	Very good
	application is proportional, so							
	the materials are easy to be							
	read							
2	The font used in the	1	-	-	21	24	4.53	Very good
	application is readable							
3	The text color are compatible	-	-	3	19	23	4.44	Very good
	with the background				~			
4	The pictures is attractive	r F	, f	19	21	5	3.69	Good
5	The pictures size are good	2	-	8	17	20	4.28	Very good
6	The presentation of the		1	14	20	11	3.39	Good
	application is attractive				10			
7	The layout is good	1	_	3	27	15	4.28	Very good
	Total		4.22	Very good				

Table 4.16 illustrates the result of the students' acceptability of the interactive android application for present tense materials on the interface design aspect. There were seven indicator assessed by the students. The properness of each indicator was good and very good. The table shows that based on the students' perspective, the properness of the interactive android application on the interface design aspect was very good. The mean score of the total score gained was 4.22.

d. Ease of use and navigation

Table 4.17 The Result of the Students' Acceptability Questionnaire on the Ease
of the Use and Navigation Aspect

No.	Agreeta	N	Jum	ber o	of vo	ter	Mean	Properness
	Aspects	1	2	3	4	5	score	category
1	The tool and navigation menu are easy to be reached	-	-	4	20	21	4.38	Very good
2	The features of the application run well	-	-	-	28	17	4.38	Very good

3	You can learn how to use the application easily	-	-	-	15	30	4.67	Very good
4	You remember how to use the application easily	-	-	-	15	30	4.67	Very good
5	The application is easy to be installed on the device	-	5	18	17	5	3.49	Good
6	The application is safe to be used	-	-	-	26	19	4.42	Very good
Total						4.33	Very good	

Table 4.17 illustrates the result of the students' acceptability of the interactive android application for present tense materials on the ease of the use and navigation aspect. There were six indicators assessed by the students. The properness of each indicator was good and very good. The table shows that based on the students' perspective, the properness of the interactive android application on the ease of the use and navigation aspect was very good. The mean score of the total score gained was 4.33.

B. Discussion

This research aimed to design an interactive android application for present tense materials that can be used as the learning media for learning present tense. The media that was designed was based on the needs analysis. It was designed to fulfill the specific needs of the learners.⁴²

The interactive android application for present tense materials has passed all of the research and development steps that adapted from Hannafin and Peck Model. There were four steps of research and development; they were (1) need analysis, (2) design, (3) development and implementation, and (4) evaluation.

The first step was need analysis. This step was conducted in October 2018 by distributing questionnaires to the students. The questionnaires consisted of seven aspects that covered the information of present situation analysis,

⁴² B. Tomlinson, & Masuhara, H, Developing Language Course Materials (Vol. 11) (Singapore: SEAMEO Regional Language Centre, 2004), pp. 169

learning situation analysis, and target situation analysis. The data gained from the need analysis was then used as the data to design the materials and the media which was an interactive android application.

The second step was design. After conducting need analysis step, the researcher analyzed the questionnaires from the students. Then, the researcher collected some materials and designed the materials for the learning media based on the result of the need analysis. The materials were also completed with exercises and evaluations to measure the students' understanding about the materials.

Then, the researcher developed the interactive android application for present tense materials based on the materials that have been designed. The result of the development step was then showed to the researcher consultants to get comment and suggestion about the product design.

After did evaluation of the product, then, the product was validated by the experts using expert evaluation questionnaires. The questionnaires consisted of four aspects; they are (1) content of cognition, (2) scope of learning, (3) interface design, and (4) ease of the use and navigation. The data from the expert evaluation was used to revise the product.

After revising the product, the next step was implementation. The product was tried out by the students of English education department that consisted of 45 students. Besides, the researcher also did a formative evaluation to know the students' acceptability of the product by distributing questionnaires to the students. after all the aspects assessed by the students resulted good and very good, the product which was an interactive android application for present tense materials then claimed accepted as reflected to the students acceptability.

CHAPTER V

CONCLUSION AND SUGGESTION

A. Conclusions

- 1. Based on the need analysis questionnaire, the students need on the interactive android application for present tense materials were:
- a. On basic information about the learners, most of the students (64.44%) claimed that present tense material was a difficult material to learn. Most of the students (55.56%) considered that they were in the intermediate level of English.
- b. On the goal aspect, the highest tendency of the students (62.22%) wanted to improve their writing skill.
- c. On the information about the learning media aspect, all of the students (100%) said that there was any present tense learning media can be used in learning and teaching process but most of the students (55.56%) said that the present tense learning media was good but not enough to be used in learning process. Most of the students (64.44%) claimed that they can understand the materials but still confuse how to use it in the real situation.
- d. On the learner role aspect, there were 55.56% students answered that they were taught by someone (teacher/ friends/ others). Most of the students (53.33%) considered that they were visual learners. And the highest tendency of the students (46.67%) liked to learn in small group.
- e. The need of interactive learning media of present tense, most of the students (64.44%) considered that the learning media was good, learn using media will be easier because the flexibility of the media. Most of the students (53.33%) liked android application to be used as the learning media than the other media.

- f. The aspect of materials need of interactive learning media, the highest tendency of the students (55.56%) wanted all aspect of present tense (definition, kinds of present tense, function, form, and time signal). The highest tendency of students (88.89%) said that giving example, exercise, and evaluation in the materials was important. Most of the students (66.67%) chose the materials presented deductively.
- g. The physical need of present tense interactive learning media, most of the students (73.33%) liked the colorful application. Most of the students (82.22%) said that giving some pictures and animations was important. The highest tendency of the students (33.33%) chose Calibri and Times New Roman to be used in the application. Most of the students (77.78%) said that providing the menu bar, icon, and tools was important. Most of the students (55.56%) said that giving some audios was not important. And most of the students (64.44%) said that giving some videos was important.
 - 2. The interactive android application for present tense was designed based on the students' need. The materials consisted of all aspect of the present tense such as definition, form, function, and time signal which were completed by some example. The application contained some pictures to make it more attractive for the students. Besides, there were some exercises and evaluation could be used by the students to measure their understanding about the materials.
 - 3. Based on the experts' validation for the interactive android application for present tense materials questionnaire, the application has been very well designed due to the following reasons.
 - 4. Based on the students' acceptability questionnaire, the interactive android application for present tense materials was good and very good,

the product then claimed accepted as reflected to the students acceptability.

B. Suggestions

Based on the result of this research, the researcher would like to give suggestions as follows:

1. For the students

The researcher suggested the students to use the interactive android application for present tense materials as the learning media to help the students understand all of the materials easily. The exercise and the evaluation on the application might help the students to measure their understanding about present tense materials, thus, the application would be very helpful for the students.

2. For the next researcher

This research and development aimed to create a new product and to assess the properness of the product. The researcher suggested to the next or further researcher to conduct a research by using research and development method to create a new product that could be very useful for the teaching and learning process.

Besides, due to the limitation of the time and fund, this research conducted just until the formative evaluation. It gave an opportunity for the next researcher to continue the step of this research which was implementation to know the effectiveness of the product in improving language skill of the students.

BIBLIOGRAPHY

- Al Aamri & Suleiman Kamla, 2011, The Use of Mobile Phone in Learning English Language by Sultan QaboosUniversity Students: Practice, Attitudes and Challenges, *Journal*. Vol. 2, No. 3. pp. 143-152.
- Anonym, Material Design for Android, http://developer.android.com/design/material/index.html, access on July 6, 2017 23:50
- Anwariningsih Sri Huning, Ernawati Sri, 2013, Development of Interactive Media for ICT Learning at Elementary School Based on Student Self Learning, Journal, Vol. 7, No. 2, pp. 121-128
- Arikunto, Suharsimi, Cepi Syafruddin Abdl Jafar, 2009, Evaluasi Program Pendidikan, Jakarta: Bumi Aksara.
- Arsyad, Azhar, 2014, Media Pembelajaran, Jakarta: Rajawali Pres.
- Azzola Francesco, 2014, Android *Design Basiç: Kick-Start Your Android User Interfaces*, Exelixix Media.
- Brog, W.R., and Gall, M.G, 2005. *Educational Research: An Introduction* (fourth edition), New York: Longman Inc.
- Cairneross Sandra, Mannion Mike, 2001, Interactive Multimedia and Learning: Realizing the Benefits, *Journal*, Vol. 38, No. 2, pp. 156-164
- Dahniar, 2015, Developing a Task-Based Syllabus Based on Needs Analysis for Midwifery at UIN Alauddin Makassar, *Journal*, Vol. 1, No. 01, pp. 112-130
- Dimarzio Jerome, 2008, Android: A Programmer's Guide, New York: Mc Graw Hill.
- Ekker, Jan Van Den, et al, 2010, An Introduction to Educational Design Research, SLO: Netherland Institute for Curriculum Development.
- Hasyim, Adelina, 2016, Metode Penelitian dan Pengembangan di Sekolah, Yogyakarta: Media Akademi.
- Hikmawati, Ahmad Djuwariyah, 2017, Developing Greeting and Self Introducing Materials Dealing with 2013 Curriculum of the Seventh Grade in MTsN Balang-Balang, *Journal*, Vol. 3. No. 02, pp. 124-135

- Latief Adnan, 2013, *Research Method on Language Learning: An Introduction*, Malang: Universitas Negeri Malang Press.
- M. Alessi, Stephen., Stanley R. Trollip, 2001, Multimedia for Learning Method and Development, Massachusetts: Allyn & Bacon.
- Meier Reto, 2009, *Professional Android Application Development*, Indianapolis: Wiley Publishing.
- Munir, 2009, Pembelajaran Jarak Jauh Berbasis Teknologi Informasi dan Komunikasi, Bandung: Alfabeta.
- Nalliveettil Mathew G & Alenazi Khaled T, 2016, The Impact of Mobile Phones on English Language Learning: Perseptions of EFL Undergraduates, *Journal*, Vol. 7, No. 2, pp. 264-272.
- Pratama, S, 2017, Strategi Pembelajaran, Yogyakarta: Lembaga Ladang Kata.
- Purnamasari Dian Yohana, 2015, Developing English Learning Materials for Grade X Students of Beauty Program, *Thesis*, Yogyakarta State University.
- Richards J. C & Renandya W. A, 2002, *Methodology in Language Teaching: An Anthology of Current Practice*, Cambridge: Cambridge University Press.
- Rusman, Kurniawan D., Riyana C, 2011, Pembelajaran Berbasis Teknologi Informasi dan Komunikasi Mengembangkan Profesionalitas Guru, Jakarta: PT. RajaGrafindo Persada. NEGERI
- Shah Darwyan, 2009, Strategi Belajar Mengajar, Jakarta: Diadit Media.
- Sudjana, N, Rivai Ahmad, 2011, Media Pembelajaran (Penggunaan dan Pembuatannya), Bandung: Sinar Baru Algesindo.
- Sugiono, 2016, Metode Penlitian Pendidikan: Pendekatan Kuantitative, Kualitatie, dan R&D, Bandung: Alfabeta.
- Sukardjo, 2006, Kumpulan Materi Evaluasi Pembelajaran Prodi Teknologi Pembelajaran: PPs Universitas Negeri Yogyakarta.
- Sutopo, A. H, 2012, Teknologi Informasi dan Komunikasi dalam Pendidikan, Yogyakarta: Graha Ilmu.

- Syukron Baiquni M, Suryanti Yanti , Sofyan Deddy, 2013, An Analysisi of Students' Difficulties in Understanding Simple Past Tense, *Journal*, Pakuan University.
- Tomlinson B, 1998, *Materials Development in Language Teaching,* Cambridge: Cambridge University Press.
- -----, 2013, *Developing Materials for Language Teaching Second Edition*, London, New Delhi, New York and Sidney: Bloomsbury Publishing Pic.
- Tomlinson, B., & Masuhara, H., 2004, *Developing Language Course Materials* (Vol. 11), Singapore: SEAMEO Regional Language Centre.

Yaumi Muhammad, 2018, *Media dan Teknologi Pembelajaran*, Jakarta: Prenadamedia Group.




S

- A

R

MAKAS



Need Analysis Questionnaires

A. Personal Identity(You can fill it or not)Name:

NIM:

B. Questionnaires

Choose your answer and give a mark (X) to your answer based on the questions below

- 1. What do you think about present tense materials?
 - a. Difficult to understand
 - b. Easy to understand
- 2. Your English level, especially in comprehending Present Tense materials, is:
 - a. Beginner: know the form of the tenses but couldn't make my own sentences and don't know the function of the sentences (when and where the sentences can be used).
 - b. Intermediate: know the form of the tenses and can make my own sentences but don't know the function of the sentences (when and where the sentences can be used).
 - c. Advance: know the form of the tenses, can make my own sentence, and know the function of the sentences (when and where the sentences can be used).
- 3. How do you learn Present tense materials?
 - a. I'm taught by someone (teachers/friends/others)
 - b. I learn from book C A S S A R
 - c. I learn from other media such as internet
- 4. Why do you learn present tense?

(You can choose more than one)

- a. I want to improve my speaking skill
- b. I want to improve my writing skill
- c. I want to improve my reading skill
- d. I want to improve my listening skill
- 5. Is there any present tense learning media can be used in learning and teaching process?
 - a. Yes
 - b. No

- 6. What do you think about present tense learning media?
 - a. The media is good and enough to be used in learning process
 - b. The media is good but not enough to be used in learning process
 - c. The media is not good and not enough to be used in learning process
- 7. How much the learning media can help you to understand the present tense materials?
 - a. I cannot understand the materials well
 - b. I can understand the materials but I still confuse how to use it in the real situation
 - c. I can understand the materials and can use it in the real situation
- 8. What is your learning style?
 - a. Audio
 - b. Visual
 - c. Audio visual
- 9. I like to learn:
 - a. Individual
 - b. In Pairs
 - c. In Small group
 - d. In big group
- 10. What do you think about present tense learning media integrated with technology?
 - a. Learning media is good, learn using the media will be easier because the flexibility of the media.
 - b. Learning media is good but it is not effective to be used in learning because it can break the students' focus on learning.
 - c. Learning media is not good to be used in learning.
- 11. What kind of present tense learning media technology based that you like?
 - a. Android application
 - b. e-book
 - c. webblog A K A S S A R
- 12. What kind of present tense materials that you want?
 - a. Definition
 - b. Kinds of present tense
 - c. Function
 - d. Form
 - e. Time signal
 - f. All aspects (a, b, ,c, d, and e)
- 13. Is it important to give some example in the materials?
 - a. Yes
 - b. No
- 14. How is the presentation of the materials that you want?

- a. Present the materials deductively (explain the formula first and give the example in the end of the materials)
- b. Present the material inductively (give the example first and conclude the formula in the end of the materials)
- 15. Is it important to give some exercises?
 - a. Yes
 - b. No
- 16. Is it important to give evaluation in the end of the materials?
 - a. Yes
 - b. No
- 17. I like the application that is:
 - a. Black and white
 - b. Colorful
- 18. Is it important to give some pictures or animation in the application?
 - a. Yes
 - b. No
- 19. What kind of font that can be used in present the materials?
 - a. Calibri
 - b. Times new roman
 - c. Comic sans MS
 - d. Arial
 - e. Others.....
- 20. Is it important to provide menu bar and icon that can help the students learn?
 - a. Yes
 - b. No UNIVERSITAS ISLAM NEGERI
- 21. Is it important to provide some tools that can help the learner to use the application?
 - a. Yes
 - b. No MAKASSAR
- 22. Is it important to provide audio to make the learning media more interactive?
 - a. Yes
 - b. No
- 23. Is it important to provide video in the application?
 - a. Yes
 - b. No

APPENDIX 2 The Result of the Students' Need Analysis Questionnaire

(1)	Basic	inform	ation	about	the	learr	ners.

Indicator	Question	Answer choice	Number of voter	Total students
The		c. Difficult to	29	45
learners'	What do you	understand	(64.44%)	
conception	think about	d. Easy to	16	
about	present tense	understand	(35.55%)	
present	materials?	understand	(55.5570)	
tense				
The learners' knowledge level	Your English level, especially in comprehending Present Tense materials, is:	 d. Beginner: know the form of the tenses but couldn't make my own sentences and don't know the function of the sentences (when and where the sentences can be used). e. Intermediate: know the form of the tenses and can make my own sentences but don't know the function of f. Advance: know the form of the tenses, can make my own sentence, and know the function of the sentences (when and where the sentences (when and where the sentences (when and where the sentences can be 	12 (26.67%) 25 (55.56%) 8 (17.78%)	45

_

	used).		
--	--------	--	--

(2) Goals.

Indicator	Question	Answer choice	Number of voter	Total students
		e. I want to improve my speaking skill	22 (48.89%)	45
The learners' goals in learning present tense	Why do you learn present tense?	f. I want to improve my writing skill	28 (62.22%)	
	(You can choose more than one)	g. I want to improve my reading skill	15 (33.33%)	
		h. I want to improve my listening skill	13 (28.89%)	

(3) Information about learning media.

Indicator	Question	Answer choice	Number	Total
			of voter	students
	Is there any	a. Yes	45	45
The	present tense		(100%)	
availability of	learning media	b. No	-	
present tense	can be used in			
learning	learning and			
media 🛛	teaching	AM NEGERI		
A 3	process?		-	
		d. The media is	18	45
		good and	(40%)	
L. L.	AKAS	enough to be		
14	AKAS	used in		
		learning		
		process		
the	What do you	e. The media is	25	
conception	think about	good but not	(55.56%)	
about present	present tense	enough to be		
tense learning	learning media?	used in		
media	learning meula?	learning		
		process		
		f. The media is	2	
		not good and	(4.44%)	
		not enough to		
		be used in		
		learning		

		d. I cannot understand the materials well	7 (15.56%)	45
the role of the media for the learners	How much the learning media can help you to understand the present tense materials?	e. I can understand the materials but I still confuse how to use it in the real situation	29 (64.44%)	
		f. I can understand the materials and can use it in the real situation	9 (20%)	

Indicator	Question	Answer choice	Number of voter	Total students
	How do you learn	d. I'm taught by someone (teachers/friends/other s)	25 (55.56%)	45
	Present tense materials?	e. I learn from book f. I learn from other	6 (13.33%) 14	
Learning style	UNIVERSI	media such as internet d. Audio	(31.11%)	45
A	What is your	e. Visual	(13.33%) 24	15
	learning style?	f. Audio visual	(53.33%) 15 (33.33%)	
		e. Individual	12 (26.67%)	45
Type of learning	I like to	f. In Pairs	4 (8.89%)	
activity	learn:	g. In Small group	21 (46.67%)	
		h. In big group	8 (17.78%)	

Indicator	Question	Answer choice	Number of voter	Total students
The conception about present tense learning media technology based	What do you think about present tense learning media integrated with technology?	 d. Learning media is good, learn using the media will be easier because the flexibility of the media. e. Learning media is good but it is not effective to be used in learning because it can break the students' focus on learning. f. Learning media is not good to be used in learning. 	29 (64.44%) 10 (22.22%) 6 (13.33%)	45
Kind of present tense learning media technology based that the students like	What kind of present tense learning media technology based that you like?	d. Android application e. e-book f. web blog	24 (53.33%) 5 (11.11%) 14 (31.11%)	45

(5) The need of interactive learning media of present tense.

(6) The aspect of materials need of interactive learning media.

Indicator	Question	Answer choice	Number of voter	Total students
		g. Definition	4 (8.89%)	45
V: 1 of	What kind of	h. Kinds of present tense	6 (13.33%)	
Kind of materials	present tense materials that	i. Function	4 (8.89%)	
	you want?	j. Form	4 (8.89%)	
		k. Time signal	2 (4.44%)	

		1 4 11 (1	25	
		1. All aspects (a, b,	25	
		,c, d, and e)	(55.56%)	
The	Is it important	c. Yes	40	45
-	to give some		(88.89%)	
importance	example in the	d. No	5	
of example	materials?		(11.11%)	
		c. Present the	30	45
		materials	(66.67%)	
		deductively	(
		(explain the		
		formula first and		
	-			
		give the example in the end of the		
The	How is the			
presentation	presentation of	materials)		
of materials	the materials	d. Present the	15	
01 1100011010	that you want?	material	(33.33%)	
		inductively (give		
		the example first		
		and conclude the		
		formula in the		
		end of the		
		materials)		
		c. Yes	40	45
The	Is it important		(88.89%)	
importance	to give some	d. No	5	
of exercises	exercises?	0. 110	(11.11%)	
	Is it important	c. Yes	40	45
The		0. 105	40 (88.89%)	+J
-	to give	d No	(88.89%)	
important of	evaluation in	d. No SLAM NEGERI	-	
evaluation	the end of the		(11.11%)	
A 1	materials?			

(7) The physical need of present tense interactive learning media.

Indicator	A Question S	Answer choice	Number of voter	Total students
The color	I like the application	c. Black and white	12 (26.67%)	45
	that is:	d. Colorful	33 (73.33%)	
the importance of	Is it important to give some pictures or	c. Yes	37 (82.22%)	45
picture and animation	animation in the application?	d. No	8 (17.78%)	
the font of the	What kind of font that can be used in	f. Calibri	15 (33.33%)	45
letter	present the	g. Times new	15	

	materials?	roman	(33.33%)	
		h. Comic	3	
		sans MS	(6.67%)	
		i. Arial	7	
			(15.56%)	
		j. Others	5	
			(11.11%)	
the	Is it important to	c. Yes	35	45
importance of	provide menu bar,		(77.78%)	
menu bar,	icon, and some tools	d. No	10	
icon, and	that can help the		(22.22%)	
tools	learner to use the			
	application?		•	4.5
	Is it important to	c. Yes	20	45
the importance	provide audio to	1.57	(44.44%)	-
of audio	make the learning media more	d. No	25	
	interactive?		(55.56%)	
		c. Yes	29	45
the importance	Is it important to		(64.44%)	-
of video	provide video in the	d. No	16	
	application?		(35.56%)	
			•••	



EXPERT EVALUATION CHECKLIST DESIGNING AN INTERACTIVE ANDROID APPLICATION FOR PRESENT TENSE MATERIALS

INSTRUCTION

- 1. I, as a researcher, ask for your readiness to give an assessment toward the interactive learning media that I have made based on the criteria that I made in the instrument of the assessment.
- Give a check (V) on the available column based on the available alternative answers. There are four alternative answers, they are:
 - 5 = strongly agree
 - 4 = agree
 - 3 = neutral
 - 2 = disagree
 - 1 = strongly disagree
- 3. If you think there is something should be revised, please give a mark on that part therefore I can revise it based on the result of this assessment.
- 4. You are requested to give comment or suggestion in the available place.
- 5. You are requested to give a circle in the conclusion of the result of the android application learning media assessment.

- R

6. Thank you in advance for your assistance.

UNIVERSITAS ISLAM NEGERI

MAKASSA

A. Content of cognition

	indicators	Assessment				
	indicators	1	2	3	4	5
1	The application can be used as a learning					
	media					
2	The materials presented are easy to be					
	understood					
3	The presented examples can help the					
	students to understand the materials					
4	The exercises can help the students to					
	improve their comprehension					
5	evaluations can help the students to					
	measure their comprehension					
6	The application can help the students in					
	learning					
	B. Scope of Learning	17.5				

B. Scope of Learning

No.	indicators	-		As	ssessme	ent	
	Indicators	1		2	3	4	5
7	The presented materials are appropriate						
8	The presented materials are comprehensive						
9	The presented materials are explicit						
10	The material presentation are right and						
	good						
11	The exercises are good						
12	The evaluations are good		D1				
13	The language used in the application is	les "tell ber					
	understandable			N			

C. Interface design

No.	o. Indicators	A	A	ssessme	ent	
	1		2	3	4	5
14	The text size in the application is					
	proportional, so the materials are easy to					
	be read					
15	The font used in the application is readable					
16	The text color are compatible with the					
	background					
17	The pictures is attractive					
18	The pictures size are good					
19	The presentation of the application is					
	attractive					
20	The layout is good					

D. Ease of use and navigation

No.	Indicators		Assessment					
	Indicators	1	2	3	4	5		
21	The tool and navigation menu are easy to							
	be reached							
22	The features of the application run well							
23	You can learn how to use the application							
	easily							
24	You can remember how to use the							
	application easily							
25	The application is easy to be installed on							
	the device							
26	The application is save to be used							

(Adapted from Wati: 2018)

CONCLUSION

In my point of view, this present tense learning media is:

- a. Proper to be used without revision
- b. Proper to be used with revision
- c. Do not proper to be used

Comment/suggestion:

*	
RSITAS ISLAM NEGERI	
KASSAR	MAK

Samata-Gowa, 2019

Expert

.....

The Result of the Expert Evaluation

A. Content of cognition

		Asses	Assessment		
	Indicators	Expert	Expert	Mean score	
		1	2	50010	
1	The application can be used as a learning	5	5	5	
	media				
2	The materials presented are easy to be	4	5	4.5	
	understood				
3	The presented examples can help the students	4	4	4	
	to understand the materials				
4	The exercises can help the students to improve	4	4	4	
	their comprehension				
5	evaluations can help the students to measure	5	4	4.5	
	their comprehension				
6	The application can help the students in	5	4	4.5	
	learning				
	Total			4.42	
	B. Scope of Learning		T		

No.		Asses	Assessment		
	Aspects	Expert Expert		score	
	UNIVERSITAS ISLAM NEG	i đ RI –	2		
1	The presented materials are appropriate	5	4	4.5	
	to be used for learning tenses				
2	The presented materials are	4	4	4	
	comprehensive for learning tenses	-			
3	The presented materials are explicit to be	4	4	4	
	understood				
4	The materials presentation are proper and	4	4	4	
	valid for learning tenses				
5	The exercises are proper to improve	4	4	4	
	students' knowledge				
6	The exercises are proper to improve	5	4	4.5	
	students' knowledge				
7	The language used in the application is	5	4	4.5	
	understandable				
	Total			4.21	

C. Interface design

No.		Asses	Mean	
	Aspects	Expert	Expert	score
		1	2	
1	The text size in the application is	4	5	4.5
	proportional, so the materials are easy to be			
	read			
2	The font used in the application is readable	5	5	5
3	The text color are compatible with the	5	4	4.5
	background			
4	The pictures is attractive	4	4	4
5	The pictures size are good	4	4	4
6	The presentation of the application is	4	4	4
	attractive			
7	The layout is good	5	4	4.5
	Total			4.35

D. Ease of use and navigation

No.		Asses	Assessment		
	Aspects	Expert	Expert	score	
		1	2		
1	The tool and navigation menu are easy to	5	4	4.5	
	be reached				
2	The features of the application run well	5	4	4.5	
3	You can learn how to use the application	5	4	4.5	
	easily UNIVERSITAS ISLAM NE	GERI			
4	You can learn how to use the application	5	4	4.5	
	easily		1		
5	The application is easy to be installed on	5	3	4	
	the device MAKASS/	A R			
6	The application is safe to be used	5	4	4.5	
	Total			4.42	

STUDENTS EVALUATION CHECKLIST DESIGNING AN INTERACTIVE ANDROID APPLICATION FOR PRESENT TENSE MATERIALS

INSTRUCTION

- 7. I, as a researcher, ask for your readiness to give an assessment toward the interactive learning media that I have made based on the criteria that I made in the instrument of the assessment.
- 8. Give a check (V) on the available column based on the available alternative answers. There are four alternative answers, they are:
 - 5 = strongly agree
 - 4 = agree
 - 3 = neutral
 - 2 = disagree
 - 1 = strongly disagree
- 9. Thank you in advance for your assistance.



- A. Personal Identity (You can fill it or not) Name: NIM:
- B. Questionnaires

		Assessment				
	Indicators	1	2	3	4	5
1	The application can be used as a learning media					
2	The materials presented are easy to be					
	understood					
3	The presented examples can help the students to					
	understand the materials					
4	The exercises can help the students to improve					
	their comprehension					_
5	evaluations can help the students to measure their					
6	comprehension					_
6	The application can help the students in learning					_
7	The presented materials are appropriate to be					
	used for learning tenses					
8	The presented materials are comprehensive for					
0	learning tenses					
9	The presented materials are explicit to be understood					
10	The materials presentation are proper and valid					
10	for learning tenses					
11	The exercises are proper to improve students'					
	knowledge UNIVERSITAS ISLAM NEGE	RI				
12	The exercises are proper to improve students'	-				-
	knowledge					
13	The language used in the application is		1			
	understandable	D				
14	The text size in the application is proportional, so	n.				
	the materials are easy to be read					
15	The font used in the application is readable					
16	The text color are compatible with the background					
17	The pictures is attractive					
18	The pictures size are good					
19	The presentation of the application is attractive					1
20	The layout is good					
21	The tool and navigation menu are easy to be					
	reached					
22	The features of the application run well					
23	You can learn how to use the application easily					
24	You can learn how to use the application easily					

25	The application is easy to be installed on the			
	device			
26	The application is safe to be used			



The Result of the Students Evaluation Checklist

A. Content of cognition

	Indicators	N	Jum	ber o	ter	Mean	
	Indicators	Indicators 1		3	4	5	score
1	The application can be used as a learning	-	-	8	9	28	4.44
	media						
2	The materials presented are easy to be	-	2	10	23	10	3.91
	understood						
3	The presented examples can help the students	-	I	15	20	10	3.89
	to understand the materials						
4	The exercises can help the students to	1	3	19	14	9	3.64
	improve their comprehension						
5	evaluations can help the students to measure	-	3	10	14	18	4.04
	their comprehension						
6	The application can help the students in	-	-	10	19	16	4.13
	learning						
	Total						4.01

B. Scope of Learning

No.	Aspects	N	Jum	ber o	Mean		
	Aspects	1	2	3	4	5	score
1		ER	11	18	7	20	4.04
2	be used for learning tenses			E	01	10	4.21
2	The presented materials are comprehensive for learning tenses	2		5	21	19	4.31
3	The presented materials are explicit to be understood	Ē	2	13	19	13	4
4	The materials presentation are proper and valid for learning tenses	-	-	10	22	13	4.07
5	The exercises are proper to improve students' knowledge	-	-	8	15	22	4.31
6	The exercises are proper to improve students' knowledge	-	-	8	16	21	4.29
7	The language used in the application is understandable	-	-	15	19	11	3.91
	Total	1			1		4.13

C. Interface design

No.	Aspects		Jum	ber o	Mean		
			2	3	4	5	score
1	The text size in the application is	-	-	3	20	22	4.42
	proportional, so the materials are easy to be						
	read						
2	The font used in the application is readable	-	-	-	21	24	4.53
3	The text color are compatible with the	-	-	3	19	23	4.44
	background						
4	The pictures is attractive	-	-	19	21	5	3.69
5	The pictures size are good	-	-	8	17	20	4.28
6	The presentation of the application is	-	-	14	20	11	3.39
	attractive						
7	The layout is good	-	-	3	27	15	4.28
Total							4.22

D. Ease of use and navigation

No.	Aspects	N	Number of voter			ter	Mean
	Aspects		2	3	4	5	score
1	The tool and navigation menu are easy to	-	-	4	20	21	4.38
	be reached						
2	The features of the application run well	-	-	1	28	17	4.38
3	You can learn how to use the application	-	-	-	15	30	4.67
	easily						
4	You remember how to use the application	-	-	-	15	30	4.67
	easily		1.1				
5	The application is easy to be installed on	-	5	18	17	5	3.49
	the device						
6	The application is safe to be used		-	- 1	26	19	4.42
	Total		100				4.33

MAKASSAR

The Materials Design

PRESENT TENSE

- 1. Simple present tense
 - a. Definition

Simple present tense is one of several forms of present tense in English. Simple present tense is the simple form or the s-form of a verb. The simple form is usually called *bare infinitive*; and the s-form is usually called *the third person singular present tense indicative*.

Example

I work in a big company as an assistant of the manager They help Juna to solve his problem My teacher teaches me many things Jane talks about her experiences

- b. Form
 - (+) affirmative $S + V_1$ (s/es)(-) negative $S + do/does + not + V_1$ (?) Interrogative $Do/does + S + V_1$?ExampleYou ask her a simple questionYou do not ask her a simple questionProvide the simple questionYou do not ask her a simple questionProvide the simple questionDo you ask her a simple question?Provide the simple questionShe knows the answerProvide the simple questionShe does not know the answerProvide the simple questionDoes she know the answer?Provide the simple question

Mr. Yaumi tells me to collect the paper Mr. Yaumi does not tell me to collect the paper Does Mr. Yaumi tell me to collect the paper?

NOTES ON THE SIMPLE PRESENT, THIRD PERSON SINGULAR

• In the third person singular the verb always ends in -s: He needs, she thinks, he takes, she brings. Negative and question forms use DOES (= the third person of the auxiliary 'DO') + the infinitive of the verb. He wants a cup of coffee. He does not a cup of coffee.

Does he want a cup of coffee?

- Verbs ending in -y : the third person changes the -y to -ies: Fry - fries, cry - cries, try - tries
 Exception: if there is a vowel before the -y: Play - plays, pray - prays, buy - buys
- Add -es to verbs ending in:-ss, -x, -sh, -ch: He passes, she catches, he fixes, it pushes
- c. Function
 - The simple present tense is used:
 - To express habits, general truths, repeated actions or unchanging situations, emotions and wishes:
 I smoke (habit); I work in London (unchanging situation); London is a large city (general truth)
 - To give instructions or directions: You walk for two hundred meters, and then you turn left.
 - To express fixed arrangements, present or future: Your exam starts at 09.00
 - To express future time, after some conjunctions: after, when, before, as soon as, until:
 - He'll tell you when you come next Friday.
 - I will take it as soon as you finish it.

NOTE: Be careful! The simple present is not used to express actions happening now.

- d. Time signal
 - Usually Normally Every morning Seldom Once a week Three times a day Frequently Sometimes Etc.

Generally Every day/ week/ month/ year Always Rarely Twice a year Often Never Example

I usually go to the market with my brother. They never think about that. Agus eats three times a day.

- 2. Present continuous tense
 - a. Definition

Present continuous tense is a verb that composed of two parts or usually calls as verb phrase - the present tense of the verb to be + the present participle of the main verb. The pattern can be formulated as follows:

 $VP = to be (am/is/are) + V_{-ing}$

Example Am reading Is going

Are writing

- b. Form
 - (+) affirmative $S + to be (am/is/are) + V_{-ing}$ (-) negative $S + to be (am/is/are) + not + V_{-ing}$ (?) InterrogativeTo be $(am/is/are) + S + V_{-ing}$?ExampleYou are giving a good example.You are not giving a good example.Are you giving a good example?

R

She is going to the office. She is not going to the office. Is she going to the office?

My friends are writing a letter for me. My friends are not writing a letter for me. Are my friends writing a letter for me?

Note: Alternative negative contractions: I am = I'm You are = you're She is = she's Are not = aren't Is not = isn't

c. Function

As with all tenses in English, the speaker's attitude is as important as the time of the action or event. When someone uses the present continuous, they are thinking about something that is unfinished or incomplete.

The Present Continuous Is Used:

- To describe an action that is going on at this moment: You are using the Internet. You are studying English grammar.
- To describe an action that is going on during this period of time or a trend: Are you still working for the same company? More and more people are becoming vegetarian.
- To describe an action or event in the future: which has already been planned or prepared: We're going on holiday tomorrow. I'm meeting my boyfriend tonight. Are they visiting you next winter?
- To describe a temporary event or situation: He usually plays the drums, but he's playing bass guitar tonight. The weather forecast was good, but it's raining at the moment.
- With "always, forever, constantly", to describe and emphasize a continuing series of repeated actions: Harry
 and Sally are always arguing! You're constantly
 - complaining about your mother-in-law!

NOTE: BE CAREFUL! Some verbs are not usually used in the continuous form

VERBS THAT ARE NOT USUALLY USED IN THE CONTINUOUS FORM

The verbs in the list below are normally used in the simple form because they refer to states, rather than actions or processes. SENSES / PERCEPTION

- to feel*
- to hear
- to see*
- to smell
- to taste

OPINION

- to assume
- to believe
- to consider
- to doubt
- to feel (= to think)
- to find (= to consider)
- to suppose
- to think*

MENTAL STATES

- to forget
- to imagine
- to know
- to mean
- to notice
- to recognize
- to remember
- to understand

EMOTIONS / DESIRES

- to envy
- to fear
- to dislike
- to hate
- Uto hope SITAS ISLAM NEGERI
- to liketo love
- to mind
 - to min
 - No prefer A S S A R
 - to regret
 - to want
 - to wish

MEASUREMENT

- to contain
- to cost
- to hold
- to measure
- to weigh

OTHERS

- to look (=resemble)
- to seem
- to be (in most cases)
- to have (when it means "to possess")*

EXCEPTIONS

Perception verbs (see, hear, feel, taste, smell) are often used with can: I can see...These verbs may be used in the continuous form but with a different meaning

- This coat feels nice and warm. (your perception of the coat's qualities)
- John's feeling much better now (his health is improving)
- She has three dogs and a cat.(possession)
- She's having supper. (She's eating)
- I can see Anthony in the garden(perception)
- I'm seeing Anthony later (We are planning to meet)
- d. Time signal

Nowright nowAt the momenttodayThis morningtonightThis weekendetc...Example

at present still next week

She is sleeping at the moment.

My mother is not cooking right now. Charles and Dave are going to the post office today.

- 3. Present perfect tense
 - a. Definition

The present perfect is used to indicate a link between the present and the past. The time of the action is before now but not specified, and we are often more interested in the result than in the action itself. Present perfect tense is actually a verb phrase consisting of the simple form or s-form of the auxiliary verb have and the past participle form (V_3) of the main verb. The pattern of the verb phrase can be formulated as follows:

 $VP = have/has + V_3$

Example Have come Have gone

Has eaten

Has made

NOTE: BE CAREFUL! There may be a verb tense in your language with a similar form, but the meaning is probably NOT the same.

- b. Form
 - (+) affirmative $S + have/has + V_3$ $S + have/has + not + V_3$ (-) negative have/has + $S + V_3$? (?) Interrogative Example She has written a letter. She has not written a letter. Has she written a letter? They have come. They have not come. Have they come? Arya has visited his brother. Arya has not visited his brother. Has Arya visited his brother? Note: Alternative negative contractions: Have not = haven't Has not = hasn't
- c. Function

The Present Perfect Is Used To Describe:

- An action or situation that started in the past and continues in the present. I have lived in Bristol since 1984 (= and I still do.)
 - They haven't lived here for years. She has worked in the bank for five years. We have had the same car for ten years. Have you played the piano since you were a child?
- An action performed during a period that has not yet finished. She has been to the cinema twice this week (= and the week isn't over yet.)
 I have worked hard this week.

It has rained a lot this year. We haven't seen her today.

- A repeated action in an unspecified period between the past and now. We have visited Portugal several times. They have seen that film six times It has happened several times already. She has visited them frequently.
- An action that was completed in the very recent past, expressed by 'just'. I have just finished my work. Have you just finished work?
 I have just eaten.
 We have just seen her.
 Has he just left?
- An action when the time is not important. He has read 'War and Peace'. (= the result of his reading is important) Someone has eaten my soup!
 Have you seen 'Gone with the Wind'? She's studied Japanese, Russian, and English.
- d. Time signal

Just	just now	yet							
Already	this morning	this week							
As yet	so far	until now							
Up to now	twice	never							
Ever	several times	ever since							
Not Yet all day all the time									
Etc									
Since = since yesterday, since 2012, since two hours ago									
For = for an hour, for two years.									
Example									
She has eaten just now.									
Abi has not come yet.									
They have studied since two hours ago.									

- 4. Present perfect continuous tense
 - a. Definition

The present perfect continuous is used to refer to an unspecified time between 'before now' and 'now'. The speaker is thinking about something that started but perhaps did not finish in that period of time. He/she is interested in the process as well as the result, and this process may still be going on, or may have just finished. Present continuous tense is a verb phrase consisting of the simple form or s-form of have, the participle form of be (been), and the ing-form of the main verb. the verb phrase can be formulated as follows:

 $VP = have/has + been + V_{-ing}$

Example

Have been living

Have been playing

Has been working.

Has been studying

b. Form

(+) affirmative

Example

(-) negative(?) Interrogative

S + have/has + been + V_{-ing} S + have/has + not + been + V_{-ing} have/has + S + been + V_{-ing} ?

Rina has been studying English since two years ago. Rina has not been studying English since two years ago. Has Rina been studying English since two years ago?

We have been reading the book. We have not been reading the book. Have we been reading the book?

You have been doing this homework. You have not been doing this homework. Have you been doing this homework?

NOTE:

VERBS WITHOUT CONTINUOUS FORMS

AKASSAR

With verbs not normally used in the continuous form, use the simple present perfect instead (verbs such as: know, hate, hear, understand, want).

- I've wanted to visit China for years.
- She's known Robert since she was a child.
- I've hated that music since I first heard it.
- I've heard a lot about you recently.
- We've understood everything.

- c. Function
 - The present perfect continuous tense is used to describe:
 - Actions that started in the past and continue in the present She has been waiting for you all day (= and she's still waiting now).

I've been working on this report since eight o'clock this morning (= and I still haven't finished it).

They have been travelling since last October (= and they're not home yet).

• Actions that have just finished, but we are interested in the result

She has been cooking since last night (= and the food on the table looks delicious).

It's been raining (= and the streets are still wet).

Someone's been eating my chips (= half of them have

gone).

d.	Time	e sig	nal			$\langle \rangle$		<u> </u>			
	Since	e		1	fc	or		5	so fa	r	
	Ever	sinc	ce		al	l day	7	t	he w	hole day	
	Late	ly			re	ecent	ly	1	ong		
	Etc										
	Example										
I have been waiting for an hour.											
	She l	has l	been t	eachi	ing si	ince 2	2010	EGE	RI		
	They	' hav	ve bee	n sle	eping	g the	whe	le da	y.	N 1	
	A	L		V	U	L		U	l	N	
		Μ	A	К	A	S	S	A	R		

APPENDIX 8

Exercises

- 1. Parents always their children.
 - a. Are loving
 - b. Is loving
 - c. Love
 - d. Loves
 - e. loved
- 2. Everybody work hard every day.
 - a. Doesn't
 - b. Isn't
 - c. Don't
 - d. Aren't
 - e. Haven't
- 3. Dayat the result of the experiment.
 - a. Recording
 - b. Did the recording
 - c. Has already recorded
 - d. Has recording
 - e. Have recorded
- 4. To the cinema every weekend?
 - a. Does you go
 - b. Do you go
 - c. Are you go SITAS ISLAM NEGERI
 - d. Have you go
 - e. Are you going
- 5. Chiwan doesn't that Agus is my friend.
 - a. Know A K A S S A R
 - b. Knows
 - c. Knew
 - d. Known
 - e. knowing

6. Fika: What are you looking for? Dilla: My wallet, I don't know where I ... it.

- a. Have put
- b. Have been putting
- c. Had put
- d. Am putting
- e. Was putting

7. Agus: Dayat was promoted president of your company last week, wasn't he?

Nanna: I'm glad he was, he in this company for years.

- a. Worked
- b. Had worked
- c. Was working
- d. Has been working
- e. Would work
- 8. How often coffee?
 - a. Father drinks
 - b. Father does drink
 - c. Did father drink
 - d. Does father drink
 - e. Is father drinks
- 9. I think you had better tell her the truth before somebody else
 - a. Can
 - b. Tells
 - c. Had
 - d. Did
 - e. Does

10. Riyan: do you hear something?

- Baim: yes, somebody at the door!
- a. Knocks
- b. Knocked
- c. Is knocking
- d. Has knocked TAS ISLAM NEGERI
- e. Was knocking
- 11. Nanna: which painting will be exhibited tomorrow? Fika: we don't know yet, they by a team.

- a. Are still being selected
- b. Are still selecting
- c. Still be selected
- d. Still selected
- e. Still selecting
- 12. Dilla Gessa is looking forward to her birthday because she a new mobile phone.
 - a. Promised
 - b. Has been promising
 - c. Being promised
 - d. Has been promised
 - e. Has promised

- 13. One of my friends always to the beach every weekend.
 - a. Go
 - b. Goes
 - c. To go
 - d. Going
 - e. Went
- 14. your aunt come here every year?
 - a. Do
 - b. Does
 - c. Did
 - d. Will
 - e. Is
- 15. Rina doesn't time to go to the library on Thursday.
 - a. Having
 - b. Had
 - c. Has
 - d. Have
 - e. Is having

16. My math teacher always kind to every student.

- a. Are
- b. Is
- c. Am
- d. Was
- e. has
- UNIVERSITAS ISLAM NEGERI
- 17. The governor what to do
 - a. Either or
 - b. Both and
 - c. Has not decided yet
 - A d. Neither – nor
 - e. Also and
- 18. Does the coach of the soccer club the team regularly?

R

- a. Trains
- b. Trained
- c. To train
- d. Training
- e. Train
- 19. The earth once within 24 hours every day.
 - a. Rotating
 - b. Rotates

- c. Rotate
- d. Rotated
- e. Have rotated
- 20. Every day the security officer at my school around the building once every hour.
 - a. Walks
 - b. Is walking
 - c. To be walking
 - d. Walking
 - e. Have walked



UNIVERSITAS ISLAM NEGERI



APPENDIX 9

Evaluation

EVALUATION 1

- 1. In the summer, Jian to find a new job for six months.
 - a. Will trying
 - b. Will be trying
 - c. Will have been trying
 - d. Will have trying
 - e. Will try
- 2. Ridwan that he will go with us.
 - a. Doubt
 - b. Doubted
 - c. Doubts
 - d. Doubting
 - e. To doubt
- 3. We football next week.
 - a. Are going to play
 - b. Are going to playing
 - c. Going to play
 - d. Going to playing
 - e. Go to play
- 4. He for three weeks when he finally reached Collage Town.
 - a. Is traveling
 - b. Will travel
 - c. Travels
 - d. Have traveled
 - e. Had been traveling K A S S A R
- 5. Mila at the office when you arrive.
 - a. Has working
 - b. Will be working
 - c. Have working
 - d. Will be work
 - e. Will work
- 6. I with my computer all day, and all I wanted to do was eat some chocolates.
 - a. Has work

- b. Has been worked
- c. Has been working
- d. Had been worked
- e. Had been working
- 7. Cristiano Ronaldo will not have football for Juventus for 5 years at 2018.
 - a. Been playing
 - b. Been played
 - c. Be play
 - d. playing
 - e. play

8. Reza: did the man the beggar?

Alla: yes he did, and he some money.

- a. Helped had given
- b. Help give
- c. Help gives
- d. Help-gave
- e. Helped gave

9. Dayat: Have you delivered the package to the customers?

- Nanna: Not yet, some . . .
- a. were wrapped
- b. are still being wrapped
- c. will have been wrapped
- d. have been wrappedsiTAS ISLAM NEGERI
- e. would be wrapped
- 10. Agus: You look so unhappy, Chiwan. What's the matter? Chiwan: My father his job. a. Loses - A R
 - a. Loses
 - b. Has just lost
 - c. Losing
 - d. Has been losing
 - e. Is losing

11. Fika : Can I borrow your laptop?

Dilla : Certainly, but what's wrong with yours? Fika: It now.

- a. Is going to repair
- b. Is being repaired
- c. Is repairing
- d. Repaired

- e. Has repaired
- 12. The train always on time.
 - a. Arrive
 - b. To arrive
 - c. Arrives
 - d. Arrived
 - e. Arriving
- 13. Last week Rini ... a holiday, she didn't go for a picnic, she went camping.
 - a. is has
 - b. has
 - c. had
 - d. have
 - e. having
- 14. Professor Hamdan a different class last year.
 - a. Teaches
 - b. Taught
 - c. Teaching
 - d. Have taught
 - e. Was taught
- 15. When to Mr. Yaumi?
 - a. Did you speak
 - b. Did you spoke
 - c. Did you spoken
 - d. Do you spoke
 - e. Do you speaking RSITAS ISLAM NEGERI
- 16. She had without a new watch when her sister bought her a new one.
 - a. Gotten along
 - b. Have gotten along K A S S A R
 - c. Be gotten along
 - d. Been getting along
 - e. Be getting along
- 17. I saw weather forecast on TV that tomorrow windy.
 - a. Will be
 - b. Is
 - c. Going to
 - d. Will
 - e. Will go to

- 18. By the time Sara finished this course, she the test.
 - a. Will have taken
 - b. Will had taken
 - c. Will has taken
 - d. Will have been taken
 - e. Will have been taking
- 19. Ichwan was extremely tired when he arrived, because he For his flight for four hours.
 - a. Is waiting
 - b. Had been waiting
 - c. Has waited
 - d. Has been waiting
 - e. Waited
- 20. The secretary the letter now.
 - a. Types
 - b. Is typing
 - c. Typed
 - d. Type
 - e. Has type

EVALUATION 2

R

- A

- 1. The bridge yesterday, so the traffic was delayed.
 - a. Was repairing
 - b. Was repaired
 - c. Were repairing
 - d. Were repaired
 - e. Has repaired
- 2. My mobile phone A... K A
 - a. Has been stolen
 - b. Have been stolen
 - c. Has stolen
 - d. Have stolen
 - e. Stolen
- 3. Mia hasn't seen her family Two years ago.
 - a. Since
 - b. For
 - c. From
 - d. Before
 - e. To

- 4. I a beautiful dream when the alarm clock rang.
 - a. Am having
 - b. Was having
 - c. Has had
 - d. Had had
 - e. Have had
- 5. My friend and I have some jobs on abroad and we need to do it together as a team. We in Australia next month.
 - a. Flew
 - b. Flown
 - c. Fly
 - d. Flying
 - e. Are flying
- 6. I will be in the office while you watch a movie.
 - a. Working
 - b. Going to work
 - c. Worked
 - d. To work
 - e. going to be working
- 7. I will return your book as soon as reading it.
 - a. I finish
 - b. I finished
 - c. I finishes
 - d. I finishing NIVERSITAS ISLAM NEGERI
 - e. I do finishing
- 8. What will she in Japan?
 - a. Doing MAKASSAR
 - b. Do
 - c. Does
 - d. Done
 - e. To do
- 9. Anggun the entire book.
 - a. Has already read
 - b. Has been reading
 - c. Had been reading
 - d. Is reading
 - e. Read.

- 10. By the time the lecturer came, the students a half part of the text.
 - a. Had reading
 - b. Has reading
 - c. Has been reading
 - d. Had been reading
 - e. Has read
- 11. The sun From the East.
 - a. It rises
 - b. Is rising
 - c. Which is rising
 - d. Rises
 - e. Rising

12. I him later.

- a. Call
- b. Am calling
- c. Have called
- d. Shall call
- e. Called

13. Shall we the suspect tomorrow?

- a. Arresting
- b. Arrest
- c. Arrested
- d. To arrest
- e. Arrests UNIVERSITAS ISLAM NEGERI

14. Her friends had of calling the police when she walked in.

- a. Being thinking
- b. Been thinking
- c. Been though
- d. Be thinking
- e. Be though
- 15. I didn't hear the thunder during the storm last night because I....soundly.

KASSAR

- a. have slept
- b. have been sleeping
- c. am sleeping
- d. has slept
- e. was sleeping

16. Dannish many books next day.

- a. Bring
- b. Will be bringing
- c. Is bring
- d. Will bringing
- e. Will be bringing

17. Diana In her house for almost 10 years.

- a. Had lived
- b. Has been living
- c. Is living
- d. Lives
- e. Live
- 18. Ayu is a Dentist.
 - a. Be
 - b. To be
 - c. Going to
 - d. Going to be
 - e. To be going to
- 19. April told me yesterday that she England in 2000.
 - a. Is Visited
 - b. Was visited
 - c. Is visiting
 - d. Had visiting
 - e. Had visited

UNIVERSITAS ISLAM NEGERI

A

R

- 20. Fadli and Dayat Together.
 - a. Do surfing
 - b. Don't surfing
 - c. Don't surf
 - d. Do surf M A K A S
 - e. Do surfs

EVALUATION 3

- 1. Sari to school with her friends at 06.30 a.m. tomorrow.
 - a. Walks
 - b. Is going to walk
 - c. Will be walking
 - d. Will have walked
 - e. Walked
- 2. discussed before the director proposed it.
 - a. The economic crisis had been
 - b. The economic crisis being
 - c. The economic crisis has already been
 - d. The economic crisis is already
 - e. The economy crisis will
- 3. She at me when she saw me at the airport.
 - a. Waves
 - b. Waved
 - c. Is waving
 - d. Has waved
 - e. Will wave
- Daru : What are you going to do after leaving the college? Dimas : Well, I don't want to be jobless. So I'm getting a job soon.

R

- a. Planning
- b. Intending
- c. Thinking of
- d. Would like A K A S S A
- e. Going to
- 5. I the street when it began to rain.
 - a. am walking down
 - b. have walked down
 - c. have been walking down
 - d. shall walk
 - e. was walking down
- 6. A: Could you please book me on the next flight to Mexico City?B: I'm sorry, sir. Our airline ... to Mexico City.

- a. Will not fly
- b. Has not been flying
- c. Did not fly
- d. Wasn't able to fly
- e. Doesn't fly

Mom: Have the boys had their breakfast? Dad: Not yet, they

- a. Have taken a bath
- b. Were taking a bath
- c. Are still taking a bath
- d. Would still take a bath
- e. Will take a bath
- 8. Rini :
 - Rina : for almost five years.
 - a. When did you study English?
 - b. How many years will you study English?
 - c. How long have you studied English?
 - d. When will you study English?
 - e. When do you study English?
- 9. 'As a student, I always had instant noodles for breakfast.' This means that I.....for breakfast.
 - a. Am having instant noodles
 - b. Have instant noodles
 - c. Like to have instant noodles
 - d. Used to have instant noodles
 - e. Am used to having instant noodles

10. Ayu: Since when hasn't she been feeling well? Fira: Since she.....from Italy.

- a. Returned
- b. Had returned
- c. Has
- d. Has been returning
- e. Was returning
- 11. My daughter ... a lot of photographs of the Borobudur when she went there on her last vacation.
 - a. Has taken

- b. Took
- c. Has been taking
- d. Had taken
- e. Would take
- 12. Police : Yes, madam, what can we do for you? (at the police station) Woman : I want to report. I parked my car in the parking lot. When I got back, the car wasn't there....
 - a. It is stolen
 - b. It was stolen
 - c. It will be stolen
 - d. It should be stolen
 - e. It stole
- 13. When you arrive on the 6th floor, give my note to the secretary and she
 - you to my office.
 - a. Directs
 - b. To direct
 - c. Directing
 - d. Will direct
 - e. Directed

14. Agus: Could you lend me your typewriter?

- Akil: I am very sorry. It ... by my sister.
- a. Be used
- b. Will use
- c. Was using
- d. Is being used
- e. Had been used
- 15. Jamilah: was there any trouble at the demonstration? Adnan: yes, about 20 people ... arrested.
 - a. are being
 - b. have been
 - c. will be
 - d. were
 - e. are

16. Jannah: Can I have your report soon?

Ridwan: Sure, I it before you go to the meeting.

- a. will finished
- b. will have finished
- c. am going to finish

- d. am finishing
- e. have finished
- 17. Aliayah: When do you plan to get married? Indah: After school.
 - a. I finish
 - b. I finished
 - c. I am finishing
 - d. I have been finished
 - e. I will finish

18. The children are watching TV now because they their homework.

- a. are doing
- b. had done
- c. have done
- d. were doing
- e. will do
- 19. The team along the river-bank when they, accidentally, found a big cave.
 - a. Were walking
 - b. Are walking
 - c. Will walk
 - d. Walked
 - e. Had walked
 - UNIVERSITAS ISLAM NEGERI
- 20. Mother the food by the time the children come home.
 - a. Cooked
 - b. Will cook
 - c. Has cooked A K A S S A R
 - d. Will have cooked
 - e. Are cooking

APPENDIX 10

Answer Keys of Exercise and Evaluation

A. Exercise

1. C	6. A	11. A	16. B
2. A	7. D	12. D	17. C
3. C	8. D	13. B	18. E
4. B	9. E	14. B	19. B
5. A	10. C	15. D	20. A

В.	Εv	aluation						
	1.	Evaluat	ion 1 🧹					
		1. E		6. E		11. B		16. D
		2. C		7. A		12. C		17. A
		3. A		8. D		13. C		18. A
		4. E		9. B	-	14. B		19. B
		5. B		10. B	< -	15. A		20. B
	h	Evoluati						
	2.	Evaluatio	on z					
		1. B		6. A		11. D		16. E
		2. A		7. A		12. D		17. B
		3. A		8. B		13. B		18. D
		4. B		9. A		14. B		19. E
		5. E		10. D		15. E		20. C
			UNIVE	RSITAS	ISLAM I	NEGER		
	3.	Evaluatio	on 3	A 75 - 1	-		N 1	
		1. C	/	6. E		11. B		16. B
		2. A	L.L/	7. C		12. B		17. A
		3. B	M A	8. C	8.8	13. D		18. C
		4. C	101 0.3	9. D	-00-	14. D		19. A
		5. E		10. A		15. D		20. D

APPENDIX 11 DOCUMENTATION





MAKASSAR







Need Analysis Questionnaires

A. Personal Identity

(You can fill it or not) Name: Sri Wahyuni Akbar NIM: 20400117067

B. Questionnaires

- Choose your answer and give a mark (X) to your answer based on the questions below 1. What do you think about present tense materials?
 - what do you think about present tense mater
 - a. Difficult to understand
 X. Easy to understand
 - 2. Your English level, especially in comprehending Present Tense materials, is:
 - Beginner: know the form of the tenses but couldn't make my own sentences and don't know the function of the sentences (when and where the sentences can be used).
 - Intermediate: know the form of the tenses and can make my own sentences but don't know the function of the sentences (when and where the sentences can be used).
 - c. Advance: know the form of the tenses, can make my own sentence, and know the function of the sentences (when and where the sentences can be used).
 - 3. How do you learn Present tense materials?
 - a. I'm taught by someone (teachers/friends/others)
 - b. I learn from book
 - 🗴 I learn from other media such as internet
 - 4. Why do you learn present tense?
 - (You can choose more than one)
 - مر I want to improve my speaking skill
 - → I want to improve my writing skill
 - c. I want to improve my reading skill
 - d. I want to improve my listening skill
 - 5. Is there any present tense learning media can be used in learning and teaching process?
 - 🛠 Yes
 - b. No
 - 6. What do you think about present tense learning media?
 - a. The media is good and enough to be used in learning process
 - ★ The media is good but not enough to be used in learning process
 - c. The media is not good and not enough to be used in learning process
 - 7. How much the learning media can help you to understand the present tense materials?
 - a. I cannot understand the materials well
 - K I can understand the materials but I still confuse how to use it in the real situation
 - c. I can understand the materials and can use it in the real situation
 - 8. What is your learning style?
 - a. Audio
 - b. Visual
 - 🗴 Audio visual
 - 9. I like to learn:
 - A_ Individual
 - b. In Pairs
 - c. In Small group
 - d. In big group
 - 10. What do you think about present tense learning media integrated with technology?
 - Learning media is good, learn using the media will be easier because the flexibility of the media.
 - Learning media is good but it is not effective to be used in learning because it can break the students' focus on learning.
 - c. Learning media is not good to be used in learning.

- 11. What kind of present tense learning media technology based that you like?
 - a. Android application
 - b. e-book
 - ★ web blog
- 12. What kind of present tense materials that you want?
 - a. Definition
 - b. Kinds of present tense
 - c. Function
 - d. Form
 - e. Time signal
 - ★ All aspects (a, b, ,c, d, and e)
- 13. Is it important to give some example in the materials?
 - X Yes
 - b. No
- 14. How is the presentation of the materials that you want?
 - X Present the materials deductively (explain the formula first and give the example in the end of the materials)
 - b. Present the material inductively (give the example first and conclude the formula in the end of the materials)
- 15. Is it important to give some exercises?

X. Yes

- b. No
- 16. Is it important to give evaluation in the end of the materials?
 - X Yes
 - b. No
- 17. I like the application that is:
 - a. Black and white
 - K Colorful
- 18. Is it important to give some pictures or animation in the application?
 - X Yes
 - b. No
- 19. What kind of font that can be used in present the materials?
 - a. Calibri
 - b. Times new roman
 - X Comic sans MS
 - d. Arial
 - e. Others
- 20. Is it important to provide menu bar and icon that can help the students learn?
 - ≫ Yes
 - b. No
- 21. Is it important to provide some tools that can help the learner to use the application?
 - X. Yes
 - b. No
- 22. Is it important to provide audio to make the learning media more interactive?
 - X Yes
 - b. No
- 23. Is it important to provide video in the application?
 - X Yes
 - b. No

A. Personal Identity

(You can fill it or not) Name: HAMDANIA NIM: 20400117083

B. Questionnaires

Choose your answer and give a mark (X) to your answer based on the questions below

- 1. What do you think about present tense materials?
 - a. Difficult to understand
 - Easy to understand
- 2. Your English level, especially in comprehending Present Tense materials, is:
 - Beginner: know the form of the tenses but couldn't make my own sentences and don't know the function of the sentences (when and where the sentences can be used).
 - b. Intermediate: know the form of the tenses and can make my own sentences but don't
 - know the function of the sentences (when and where the sentences can be used).c. Advance: know the form of the tenses, can make my own sentence, and know the
 - function of the sentences (when and where the sentences can be used).
- 3. How do you learn Present tense materials?
 - a. I'm taught by someone (teachers/friends/others)
 - b. I learn from book
- 4. Why do you learn present tense?
 - (You can choose more than one)
 - (a) I want to improve my speaking skill
 - (b) I want to improve my writing skill
 - C I want to improve my reading skill
 - I want to improve my listening skill
- Is there any present tense learning media can be used in learning and teaching process?
 Yes
 - b. No
- 6. What do you think about present tense learning media?
 - a. The media is good and enough to be used in learning process
 - M The media is good but not enough to be used in learning process
 - c. The media is not good and not enough to be used in learning process
- 7. How much the learning media can help you to understand the present tense materials?
 - a. I cannot understand the materials well
 - I can understand the materials but I still confuse how to use it in the real situation
 - c. I can understand the materials and can use it in the real situation
- 8. What is your learning style?
 - a. Audio
 - b. Visual
 - Audio visual
- 9. I like to learn:
 - a. Individual
 - b. In Pairs
 - c. In Small group
 - In big group
- 10. What do you think about present tense learning media integrated with technology?
 - Learning media is good, learn using the media will be easier because the flexibility of the media.
 - Learning media is good but it is not effective to be used in learning because it can break the students' focus on learning.
 - c. Learning media is not good to be used in learning.

- 11. What kind of present tense learning media technology based that you like?
 - a. Android application
 - b. e-book
 - Ø web blog
- 12. What kind of present tense materials that you want?
 - a. Definition
 - b. Kinds of present tense
 - c. Function
 - d. Form
 - e. Time signal
- All aspects (a, b, ,c, d, and e)
- 13. Is it important to give some example in the materials?
 - (a) Yes
 - b. No
- 14. How is the presentation of the materials that you want?
 - R Present the materials deductively (explain the formula first and give the example in the end of the materials)
 - b. Present the material inductively (give the example first and conclude the formula in the end of the materials)
- 15. Is it important to give some exercises?
 - Yes
 - b. No
- 16. Is it important to give evaluation in the end of the materials?
 - D. No
- 17. I like the application that is:
 - a. Black and white
 - Q.) Colorful
- 18. Is it important to give some pictures or animation in the application?
 - (). Yes
 - b. No
- 19. What kind of font that can be used in present the materials?
 - a. Calibri
 - b. Times new roman
 - (Comic sans MS
 - d. Arial
 - e. Others
- 20. Is it important to provide menu bar and icon that can help the students learn?
 - (Yes
 - b. No
- 21. Is it important to provide some tools that can help the learner to use the application?
 - (A) Yes b. No
- 22. Is it important to provide audio to make the learning media more interactive? Yes
 - b. No
- 23. Is it important to provide video in the application?
 - Yes Yes b. No

A. Content of cognition

	indicators			Assessm	nent	
	maicators	1	2	3	4	5
1	The application can be used as a learning media	1.11				V
2	The materials presented are easy to be understood				V	
3	The presented examples can help the students to understand the materials				1	
4	The exercises can help the students to improve their comprehension				v	
5	evaluations can help the students to measure their comprehension	1				1
6	The application can help the students in learning					V

B. Scope of Learning

No.	indicators	Assessment						
		1	2	3	4	5		
7	The presented materials are appropriate			1		1		
8	The presented materials are comprehensive				4	-		
9	The presented materials are explicit	_	1	-	14			
10	The material presentation are right and good		196	_		-		
11	The exercises are good		_	-	V	100		
12	The evaluations are good		-	_	-	V		
13	The language used in the application is understandable			1	1	V		

C. Interface design

				Assessn	nent	
No.	Indicators	1	2	3	4	5
14	The text size in the application is proportional, so the materials are easy to be read			-	V	V
15	The featured in the application is readable	-				V
16	The text color are compatible with the background	-			V	
17	The pictures attractive	-			V	
18	The pictures size are good	-			V	-
19	The presentation of the application is attractive					V
-	The Invoint is good	-				

20 The layout is good

1	D. Ease of use and navigation	-		Assessm	nent	
No.	Indicators	1	2	3	4	5
21	The tool and navigation menu are easy to be reached	-			1	V
	The features of the application run well You can learn how to use the application easily				1	V

No.			A	comont	
	Aspects	1	2	ssment 3	4
24	The presented materials are explicit	-	-	1	
25	The presented materials are comprehensive			1	
26	The systemic materials presentation are right and good			V	
(Adap	oted from Yuntoto: 2015)	1			
CONC	CLUSION				
In my	point of view, this present tense learning media is:				
a	Proper to be used without revision				
6					
C.					
	Comment/suggestion: It's better to use bilingual for the aplithe students easier to study by them Needs more number of exercises, Check the mist-pring words. Add preture to make it more interesting: The working quality?				
		nata-Gowa	a, 9 %	Juli	2019
	Vali	dator			
	<u> </u>	Alive Tr Alive	the Nur,	5.fd.1., N	N.Pd.

	indicators			Assessit	ient	
	moleators	1	2	3	4	5
6	The application can be used as a learning media					1
2	The materials presented are easy to be understood					V
3	The presented examples can help the students to understand the materials				1	
	The exercises can improve student's grammar knowledge				J	
5	The evaluations can measure student's grammar knowledge				1	
6	The application can be used as medium of learning				V	-

8. Scope of Learning

No.	the diversion	Assessment					
	Indicators	1	2	3	4	5	
7	The presented materials are appropriate to be used for learning tenses				1		
8	The presented materials are comprehensive for learning tenses				15		
9	The presented materials are explicit to be understood		-				
10	The material presentation are proper and valid in learning tenses				1		
11	The exercises are proper to improve student's knowledge				1		
12	The evaluations are proper to measure student's knowledge			-		-	
13	The language used in the application is understandable					1	

C. Interface design

	L. Internace design			Assessm	rent	_
NO.	Indicators	1	2	3	4	5
	The text size in the application is proportional, so the					V
14	set and and easy to be read					V
15	the application is readable				V	-
16	The text color are compatible with the background				~	-
17	The pictures is attractive					-
18	The pictures size are good					
19	The presentation of the application is attractive				V	_
20	The layout is good					

-						
NO.	Indicators			Assessme	Int	
21	The tool and navigation menu are easy to be reached	1	2	3	4	5
22	The features of the application run well	-			~	
23	You can learn how to use the application early	-	1		V,	
24	You can remember how to use the application easily				~	
25	The application is easy to be installed on the device	-			V	
26	The application is save to be used	-		V		

CONCLUSION

In my point of view, this present tense learning media is:

- a. Proper to be used without revision
- B Proper to be used with revision
- c. Do not proper to be used

Comment/suggestion:

* Make some your application can be used for all kinds of andraid it will be betty if you clarify the exercises into some levels when an easy - medium - hard. * the number of exercises X very bonted. You need to all some questions to measure student's gammer knowledge.

poly Samata-Gowa, 11 2019 Validator

Nuharmy Systerdan Nava Miller

A. Personal Identity

(You can fill it or not) Name: H NIM: -

B. Questionnaires

	in disators			Assessme	1	E	
	indicators	1	2	3	4	5	
1	The application can be used as a learning media						
	The materials presented are easy to be understood				V		
	The presented examples can help the students to understand the materials					V	
	The exercises can help the students to improve their comprehension					~	
5	evaluations can help the students to measure their comprehension				V		
6	The application can help the students in learning				V		
	The presented materials are appropriate to be used for learning tenses				~		
8	The presented materials are comprehensive for learning tenses				V		
9	The presented materials are explicit to be understood				1		
10	The materials presentation are proper and valid for learning tenses				V		
11	The exercises are proper to improve students' knowledge					V	
12	The exercises are proper to improve students' knowledge			IN	V		
13	The language used in the application is understandable			B	1		
14	The text size in the application is proportional, so the materials are easy to be read					V	
15	The font used in the application is readable					V	
16	The text color are compatible with the background					V	
17	The pictures is attractive			UZ,	V		
18	The pictures size are good				V	12.00	
19	The presentation of the application is attractive				L		
20	The layout is good				V		
21	The tool and navigation menu are easy to be reached					V	
22	The features of the application run well						
23	You can learn how to use the application easily					V	
24	You can learn how to use the application easily				12.0	11	
25	The application is easy to be installed on the device				V	TR	
26	The application is safe to be used				1/	-	

CURRICULUM VITAE



Nurjannah was born in Gowa on 29th September 1995. She is the first child of her parents, Hasanuddin and Almh. Syamsiah. She has two brothers, Takdir Ilahi and Muzakkir. She started her education in elementary school at SDN No. 103 Inp. Sompu

and graduated in 2007. She continued her junior and senior high school at SMPN No. 2 Takalar in 2007-2010 and SMAN No. 3 Takalar in 2010-2013. After finished her school time she accepted at Alauddin State Islamic Univercity of Makassar in English Education Department, Tarbiyah and Teaching Science Faculity.



1