THE EFFECT OF USING MIND MAPPING TECHNIQUE IN IMPROVING THE SECOND GRADE STUDENTS EXTENSIVE SPEAKING SKILL AT MAS MADANI PAO-PAO



A Thesis

Submitted in Partial fulfillment of the requirements for the Degree of Sarjana Pendidikan in English Education Department of Tarbiyah and teaching science Faculty of UIN Alauddin Makassar

By
RAMADHANDI MUSLIMIN
Reg. Number 20400116097

ENGLISH EDUCATION DEPATMENT
THE FACULTY OF TARBIYAH AND TEACHING SCIENCE
UIN ALAUDDIN MAKASSAR
2022

ACKNOWLEDGEMENTS



AlhamdulillahiRabbilAlamin. Praise Allah SWT, the wise God who always gives his blessing and opportunity to complete this thesis. Also, do not forget that the researcher expresses salam and sholawat to the prophet Muhammad SAW, who led the Muslim from darkness to lightness and led us from stupidity to the age of wisdom.

During the writing of this thesis, researcher is always grateful to those who have helped, prayed, and supported during this time. It is clear to research that the writing paper would not have been completed without them. They are:

- Beloved parents, Muslimin and Hasiah Haris who always love, pray, motivate, and support the researcher for all of their life. The greatest persons in the researcher's heart ever.
- Prof. Hamdan Juhannis M.A., Ph.D., as the Rector of the Alauddin State
 Islamic University of Makassar and his vices Prof. Dr. Mardan, M.Ag., Dr.
 Wahyuddin, M.Hum., Prof. Dr. Darussalam, M,Ag., and Dr. H.
 Kamaluddin Abunawas M.Ag., for his advices during the researcher studies at the University.
- Dr. H. A. Marjuni, S.Ag., M.Pd.I., as the Dean of Tarbiyah and Teaching Science Faculty of UIN Alauddin Makassar and his vices Dr. M Shabir U., M.Ag., Dr. M. Rusdi. M.Ag., and Dr. H. Ilyas, M.Pd., M.Si., for his advices and motivation.

- 4. **Dra. Hj. St. Azisah, M.Ed.St., Ph.D.,** and **Sitti Nurpahmi S.Pd., M.Pd.,** as the Head and Secretary of English Education Department of Alauddin State Islamic University of Makassar, who gave their valuable contribution and suggestion in writing this thesis.
 - **Dr. Hj. Mardiana, M.Hum.,** as the first consultant and **Nur Aliyah Nur, S.Pd.I., M.Pd.,** the second consultant. Thanks for giving the researcher guide, advice, knowledge, and time and patience, to support assistance and guidance to finish this thesis.
- 5. Dr. H. Nur Asik, M.Hum., as the first examiner and Dr. Hj. Abdul Muis Said, M.Ed.TESOL., as the second examiner. Thanks a lot for giving many suggestions and corrections to complete this thesis.
- 6. For all of the department staff and the lecturers of the English Education

 Department that the researcher cannot mention one by one. Thank you very

 much for the cooperation, time, knowledge, and love in every moment in

 English Education Department.
- 7. The headmaster of MAS Madani Pao-pao, and the English teachers who have permitted the researcher to conduct the study there, and also the school administration staff thanks for the cooperation.
- 8. The student's of MAS Madani Pao-pao class XI MIPA 1 and XI MIPA II who gave their time to participate in this research.
- 9. For all researcher friends' who accompany him in finishing this thesis, Irhamia, S.Pd, Nurafika S.Pd, Adhi Darma Nagara, Rikawati S.Pd, Nurnisa Amiruddin S.Pd, Fajar Kurniawan, Nurlinda Malik and all

iv

researcher friends from PBI 3-4) who have given their support, motivation,

suggestions, and love started from the first until finishing this thesis.

10. Finally, may Allah SWT congratulate us for those involved in the completion

of the thesis. Amin Allahumma Alamiin

Wassalam

Samata-Gowa,

The Researcher

Ramadhandi Muslimin Nim: 20400116097

TABLE OF CONTENTS

ACKNOWLEDGEMENT	ii
TABLE OF CONTENT	v
LIST OF FIGURE	vii
LIST OF TABLE	viii
LIST OF APPENDICES	ix
ABSTRACT	x
CHAPTER 1 INTRODUCTION	1
A. Background	1
B. Research Objective	3
C. Research Significances	3
D. Research Scope	4
E. Operational Definition of Terms	4
CHAPTER II LITERATURE REVIEW	6
A. Review of Related Research findings	6
B. Some Pertinent Ideas	8
C. Theoretical Framework	20
D. Hypothesis	21
CHAPTER III RESEARCH METHOD	22
A. Research Method	22
B. Research Variable	23
C. Population and Sample	24
D. Research Instrument	24
E. Data Collection Procedures	25
F. Data Analysis technique	29
CHAPTER IV FINDINGS AND DISCUSSIONS	34
G. Findings	34
H Discussion	30

CHAPTER V CONCLUSION	42
A. Conclusion	42
B. Suggestion	42
BIBLIOGRAPHY	
APPENDICES	46

LIST OF FIGURES

Figure 1: Mind Mapping Technique	. 13
Figure 2: Theoretical Framework	. 20

LIST OF TABLES

Table 1: Rubric of Research	29
Table 2: Classifying the students' score	31
Table 3: Score-percentage of experimental class in Pre-Test	34
Table 4: The rate percentage of score experimental class in post-test	35
Table 5:The rate percentage of score control class in in the pre-test	36
Table 6:The rate percentage of score control class in the post-test	36
Table 7: The mean score and standar deviation of experimental and control class in test	•
Table 8: Distribution the value of t-test and t-table in post test	38

LIST OF APPENDICES

Appendix I Rencana Pelaksanaan Pembelajaran (Experimental Class)47
Appendix II The Raw of the student's Pretest and Posttest in experimental class
Appendix III the mean score of experimental class and control class68
Appendix IV standard deviation of experimental class and controlled class69
Appendix V The Significance Different
Appendix VI Pre-Test
Appendix VII Documentations75

ABSTRACT

Researcher : Ramadhandi Muslimin

Reg. Number : 20400116097

Title : The Effect of Using Mind Mapping Technique in

Improving the Second Grade Students Extensive

Speaking Skill at MAS Madani Pao-Pao.

Consultant 1 : Dr. Hj. Mardiana, M.Hum.
Consultant 2 : Nur Aliyah Nur, S.Pd.I, M.

This research focuses on the effect of using the mind mapping technique in improving students' extensive speaking skills. The purpose of this research was to find out the extent to which the effect of the mind mapping technique in improving the second-grade students' extensive speaking skill at MAS Madani Pao-Pao. The population was the second-grade of MAS Pao-pao which consisted of 15 students from XI MIPA 1 dan 15 students from XI MIPA 2. The method of this study was the quantitative method, and the research design was a quasiexperimental design that involved a nonequivalent control group design. The instrument used to collect data was a TSE. The research has shown that the posttest result in the control class mean of the post-test experimental class was 70 while the mean of the post-test controlled class was 57. The outcome of data analysis revealed that there was an effect on the students' extensive speaking skill in those who were by using the mind mapping technique. The effect of students' extensive speaking skills was shown in t-test and t-table calculation where 4.05 > 1.70 or Ha mind mapping technique affected students' extensive speaking skills. Therefore, the use of Mind Mapping Technique in English teaching affects extensive speaking of student skills because the mind mapping technique was a powerful tool for brainstorming, creative thinking, problem-solving, organizing, and taking notes.

Keywords: Extensive speaking skills, Mind Mapping technique

CHAPTER 1

INTRODUCTION

A. Background

Speaking is always a community concern. Baley and Nunan (2005) found that a basic human behavioral and people did not asymptotically stop there is something impressive in their daily lives that they do not notice. There are many mental, physical, cultural factors, social and psychological all that interact with when people speak. Linsay and knight (2006) declared that is a productive skills that involves communicating, and interacting with others.

In foreign languages education there was four skills. These are reading, writing, listening, and speaking. This study focused on speaking skills. One of the macro skills is the speaking skills needed for communicating effectively in any language, especially if thr speaker is not in his native language (Boonkit, 2010). The most crucial skills is speaking skills that everyone meeds to master in communicating with each other. It utilize to express opinions, feelings, desires, and reactions.

Basic types of speaking have five types those are Imitatative, intensive, responsive, and extensive (monopoly). This study focused on a broader range of extensive speaking than other studies. Brown (2004) stated that includes large-scale task of oral production including storytelling, presentation, and speech, which severely limits audience's opportunities for dialogue (perhaps to non-verbal reactions) or excludes them altogether. The researcher found that it will be done.

Extensive speaking is following the material taught at schools such as suggestions and offers, agree and disagree, giving an opinion, and so on. There were problems discovered by students in extensive speaking at school, especially in MAS Madani Pao-pao. They looked confused and even they are not able to speak. This meant that students rarely speak English. To solve this problem and help students researcher finds a method to solve it namely Mind mapping. The researcher used it for improving speaking skills, especially extensive speaking.

In this study, the reasearch used mind mapping techniques to improve a wide range of extensive speaking skills. According to Buzan (2005) satetd that mind mapping is powerful tool for brainstorming, creative thinking, creative thinking, problem solving, organizing idea and notes. It is a diagram of graphical use our thoughts, ideas, tasks, or other elements related to a central key idea or theme (Hallen & Sangeetha, 2015). Traditional note-taking methods require you to memorize information, communicate in writing or verbally, organize ideas, analyze or plan problems, and come up with creative ideas (Seyihoğlu, A & Kartal, A .2010). As expected, the researcher conclude that applying this technique should be a reference to English teacher to adjust in the class to improve their students' extensive speaking skill increase. In this way, students can better develop their speaking skills.

B. Research Problem

Based on its background above, the researcher has formulated the research theme as follows:

"Is there any significant effect of using mind mapping technique in improving the second-grade student extensive speaking skills at MAS Madani Pao-Pao?"

C. Research Objective

Based on the research problem above, this research had a specific objective that was:

"To find out whether using mind mapping technique had a significant effect in improving the second-grade student extensive speaking skill at MAS Madani Pao-Pao"

D. Research Significance

Results of this research should provide the following benefits:

1. Theorical Significance

The research was expected to be useful at English and educational learning. As expected, this research can provide reasonable information about the effectiveness of long talk using mind mapping techniques.

2. Practical significance

a. For students

The research should be able to find solutions to extensive speaking skills by using mind mapping techniques. Hopefully this technique can improve a student's extensive speaking skills.

b. For Tecaher

The research was expected to help teachers apply teaching and learning strategies to speaking skills, especially extensive speaking with mind mapping techniques.

c. For Other Research

This research should be helpful to other researcher and motivate them to do other research on similar topics.

E. Research Scope

This research focues on finding the effectiveness of using mind mapping in improving students' speaking skills, especially the extensive speaking skills of second-rate MAS Madani Pao-Pao. There were several types of speaking skills, but the research focused on extensive speaking because it is suitable for mind mapping techniques. It also made the students easy in improving their speaking skills at the extensive speaking skill. In assessing extensive speaking, the researcher used the Test of Spoken English.

F. Operational Definition of Terms

Research title was the Effect of Using Mind Mapping Technique in Improving the Second Grade Students extensive Speaking Skill at MAS Madani Pao-Pao. Researcher want to provide a valid definition of the term so that the subject of this research can be easily understood.

1. Mind Mapping

Mind mapping is a technique that brings together the right and left brain to accept various kinds of new ideas and can help elaborate on the details of the theme and understand the concept especially speaking practices.

2. Technique

The technique is a procedure or steps in implementing for teaching and explaining the material to make students understand.

3. Speaking

Speaking is the ability to express an opinion, fellings, desire, reaction, or feeling verbally. Speaking can be defined as the ability to present ideas verbally for good communication. This allows students to communicate well in their target language.

4. Extensive Speaking

Extensive speech requires students to give a speech, give an oral presentation, and speak.

CHAPTER II

LITERATURE REVIEW

A. Review of Related Research Findings

In this research, there were several reviews of related studies by previous research, they were:

Firstly, Yeny (2012) conducted research about *Using the Mind Mapping Technique to Improve the Seveth Grade Students at SMP Negeri 3 Kedungwaru Tulung Agung in the Acedemic Year 2011/2012*. The purpose of this research was to find out how mind mapping techniques can improve students' speaking ability. The indicators of observation were teaching materials, teaching method, and teaching-learning process. Data was collected through unguided observations, interviews, and survey checklists. In the second cycle, research used revised teaching methods and strategies using mind mapping techniques. The results of cycle I and cycle II action research showed that the implementation of mind mapping improved students' speaking ability.

Secondly, Tati (2018) stated that the Implementation of Mind Mapping Technique to Improve Students SpeakingSskill (a Classroom Action Research at the Seventh Grade in MTs At-Toyybah Curuglemo). The purpose of was to explain the teaching process using mind mapping techniques when teaching speaking skills at Attoyba Junior High School. In this study, researcher used classroom action research. The survey was conducted in two cycles and included planning, execution, observation, and reflection. The survey found some improvements in student speaking performance.

The last, Riska (2018) in her research entitled the *Effect of Using Mind Mapping Technique Towards Students' Speaking Skills at the Second Graders of SMPN 30 MUaro Jambi*. The purpose of the study was to insvestigate the effect of SMPN30 Muarojambi on language skills in sophomores when using mind mapping techniques. The study design used in this study was quasy-experiment and used a non-equivalent group design with pre-test and post-test. Survey data was collected by providing students with pre-test and post-tests. The data collected was analyzed using the t-test (independent sample test). The result of this research showed that mind mapping techniques are effective for students' speaking skills.

With reference to all previous studies, researcher shown that these are similar to improving speaking skills through the use of mind mapping techniques, initially related to improving speaking using mind mapping. I conclude that the second is about speaking. I used action research in the classroom. The other side of the previous third study focused on general speaking skills. In this study, the researcher focused on examining the effectiveness of mind mapping techniques in extensive speaking skills, targeting student second rate at MAS Madani Pao-Pao.

B. Some Partinent Ideas

1. Concept of Speaking

a. Definition of Speaking

Speaking is part of the language skills used to communicate with each other to share our ideas, feelings and opinions. Speaking is an interactive process between the speaker and the listener. Lindsay and Knight (2006) stated that speaking is a productive skills that involves, communicating, and interacting with others. There are various physical, mental psychological, social and culture factors that all interact with when people speak (Bailey & Nunan, 2005).

According to Harris (1974), speaking skills has five elements that deal with comprehension, grammar, vocabulary, pronunciation, and fluency" The five elements of the speaking skills test were as follows:

1) Comprehension:

Oral communication certainly requires the subject to begin in responsive to language.

2) Grammar

Grammar is necessary for the student to form the correct sentence in the conversation, or for the students' ability to manipulate the structure to distinguish between the proper grammar form and the appropriate form. The usefeness of grammar is also about learning the right way to acquire linguistic expertise, both verbal and written.

3) Vocabulary

Without sufficient vocabulary, people will not be able to communicate effectly and express their ideas both verbally and in writing. Therefore, vocabulary mans the appropriate language used in communication.

4) Pronunciation

Pronunciation is a way for students to produce a clear speech when speaking. It deals with the phonological process that determines how sounds and patterns change in a language.

5) Fluency

Fluency can be defined as the ability to speak fluently and accurately. Fluency is goal of many language learners. Signs of fluent speech include relatively fast speech speeds, only a few pauses and "hmm"

b. Types of Speaking

Speaking types according to Brown (2004) stated that there are five basic speeches: Imitation, Intense, Reactive, Interactive, and Extensive:

1) Imitative

According to Brown (2004), this is described as the ability to simply duplicate (imitate) a word or pharase, or perhaps a senrence. It just imitates a word, pharase, or sentence. It is important to focus on pronunciation.

2) Intensive

According to Brown (2004), this is the production of short range of oral language aimed at demonstrating ability in a narrow abnd of grammatical, phrasal, lexical, or phonological relationships. This is a speaking performance by a student practicing some of the phonological and grammatical aspects of the language. Students usually perform

tasks in groups. Directed response task, reading aloud, completing sentence and conversations, limited image-based task including sequences, and transtions to simple sentence level's.

3) Responsive

According to Brown (2004), speaking responses that require students to respond to voice prompts "for validation" and converse briefly with prompts to a limited extent using standard and low-pitched greetings, simple requests, and comments.

4) Interactive

According to Brown (2004), similar to the previous type, but different in duration and complexity of interactions, when one person includes multiple excganges and/or participants.

5) Extensive

According to Brown (2004), extensive oral productions include speech, oral presentation, story telling, and listeners' opportunities for verbal interactions for nonverbal reactions are very limited or integrated. An extended monologue, usually in the form of oral reports, summaries, story, and short speeches.

c. Extensive Speaking

According to Brown (2004), extensive speaking skills is ability seen when monolog include oral presentations, speeches, and story-telling, duyring which the opportunity for oral interaction from listeners is either highly limited nonverbal responses or ruled out all tighter.

1) Oral Presentations

According to Brown (2004), academics and disciplines are often required to submit reports, papers, marketing plans, sales ideas, new product designs, or methods. Therefore, the summary of verbal evaluation techniques is incomplete without consideration of extensive speaking tasks.

2) Picture-Cued Story-Telling

According to Brown (2004), visual images, photographs, charts, charts are of the most techniques to evoke verbal production. Research is already seen this research device for extensive tasks, but at this level research is looking at one image or a series of images as inspiration for longer stories and explanations.

3) Retelling a Story, News Event

According to Brown (2004) in this type of task, the student hears or reads a story or report that they are asked to tell. The goals of assigning such tasks vary, from authentic listening comprehension to producing some feature of discourse (communicating the sequence and relationship of events, emphatic model).and emphasis, "expression" in the case of dramatic stories), fluidity and interaction with listeners.

4) Test of Spoken English

According TSE is a tes that uses language activities such as communicating, recommending, persuading, giving, and supporting to measure a student's ability to speak English. Students are asked to tell a story, explain graphics, and answer questions.

- i) Explaining the physical
- ii) Telling about the materials presented.
- iii) Summarizing the information
- iv) Providing direction based on visual material
- v) giving instructions
- vi) Stating your opinion
- vii) Comparing / Contrasting
- viii) Making a hypothesis
- ix) Interactiing function

2. Concept of Mind Mapping

a. Definition of Mind Mapping

Based on Buzan (2006), mind mapping technique is a thinking system that works in accordance with the natural workings of the human brain and is able to open and utilize all the potential and capacities of the human brain so as to guarantee a higher level of creativity and thinking ability for its use. (Saputri, Irafahmi, & Sumadi, 2015), mind mapping is a praphical related to central key idea or theme (Hallen and sangeetha, 2015).

Buzan's guidelines are as: a central focus or grphic representation of the main topic is placed in the center of a page; ideas are allowed to flow freely without judgements: keyword are used to represents ideas; one keyword is written per line: key words are connected the the central focus with organic lines: color used to highlight and ideas and images, symbols, and codes are used to highlight ideas and simulate the mind to make connection (Tee, Mohamed, and Azman, 2014)

Hand-painted mind mapping of figs. Figure 1 shows the overall structure of the topic "Mind Mapping Buzan's Law".

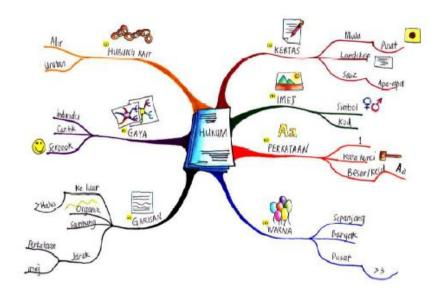


Figure 1: Mind Mapping Technique

b. How Can Mind Maps Help

Mind mapping can help us in many ways. Hre are just a few of them. Mindmap can help us:

- 1. Plan
- 2. Communicate

- 3. Be more creative
- 4. Save time
- 5. Problem solvin
- 6. Concerntration
- 7. Explain tought together
- 8. Remember well
- 9. Learn faster and more effeciently
- 10. view the big picture

According to michaelko, in his bestselling book: Cracking Crearivity,

Mind Map is:

- 1. Activites the entire brain
- 2. Get rid of the spiritual entanglement
- 3. You can focus on the topic
- 4. Helps to show the relationship between information
- 5. Provides a clear image of the whole and details
- 6. Concepts can be grouped and help to compare them

easy for us to remember the Mind Map information.

Mind mapping use the brain's ability to visualize to get the most out of it with a combination of colors, images and curved branches. Mind Maps are more visually stimulating than traditional note taking technique, which tend to be linear ane color. This will make it very

c. Mind Map Makers in History

1. Leonardo Da Vinci

See Leonardo da vinci'snotes for a perfect example of a great creative genius who came up with thousands of great ideas using the language of images. Leonardo used drawings, figures, symbols and illustrations as the purest way to capture the thoughts that came to his mind and write them down on paper. Leonardo's notebook is one of the most valuable in the world due to its wonderful creative expression, and the most important of these is the drawing. These paintings helped Leonardo explore his mind in a variety of disciplines, art, physiology, engineering, hydrologi, and biology.

For leaonardo, the language of words is second only to the language of images, and is used to label, specify, and explain his creative thoughts and inventions. This is the primary tool of visual language for creative tghingking.

2. Galileo Galilei

Galileo was a world-renowned creative thinker who revolutionized science in the late 16th and earlyth centures by applying his own note-taking technique. His contempories sed traditional mathematical and linguistic approaches to the analysis of scientific problem, but Galilei expressed his mind through illustrations and drawings, Leonardo also so.

Like Leonardo, Galileo was a great dreamer. According to his famous "Legend of Light", when Galileo experienced "Eureka", he silently watched the flickering light of the Cathedral of Pisa. Galileo noticed that the lamp always took the same amount of time to complete its oscillation, regardless of the range of the lamp's rotation. Galileo extended this "isochronous" observation to the law of the pendium and applied it to the determination of time and the development of the pendulum clock.

3. Richard Feynman

Nobel prize-winning physicist Richard Feynman recognized in his youth that imagination and visualization area are most important parts of the creative thought process. So he plays amazing games and learns to draw. Like Galileo, feynman decided not to imitate his more traditional scribe colleague, but to give all electromechanical quantum theory a new visual and schematic from. This led to the development of the now famous Feynman diagram. It is a graphical representation of particle interactions that students around the world use to understand, remember, and generate practical ideas in Physics and the Natural Sciences in general Feynman was so proud of his figure that he drew it in his car.

4. Albert Einstein

The 20th-century genius Albert Einstein also rejected forms of linear, numerical, and linguistic creative thingking. Like leonardo and

galileo before him, Einstein believed that these tools were isefiuul but useless, and that imagination was far more important.

Einstein said;"imagination is more important than knowledge because imagination is limitless". In letter to his friend, Maurice solovon, he explained the difficulty of putting his scientific philosophy in words. He considers it rather crude and generic.

d. Advantages and disadvantages of mind mapping technique

According to Tee, Mohamed & Azman (2014), the benefits of applying mind mapping techniques to the learning process are:

- 1) Make a memo from the textbook.
- 2) Mind map principles are easy and interesting to follow.
- 3) Mind maps include the use of both the left and right hemispheres.
- 4) Students can learn better.
- 5) Students can use mind maps to plan their daily lives.
- 6) Revisions are quick and effective
- 7) Students appreciate their product (mind map)
- 8) Increase creativity

Mind Maps are also benefit for

- 1) Brainstorming-individually and as a group
- 2) Summarize the information and take notes.
- 3) Integration of information from various research sources
- 4) Think about a complex problem.

- 5) Present information in a format that shows the overall structure of the subject.
- 6) Research, retention and acquisition of information.
- 7) Encourage meaningful learning, not memorizeation.

However, the drawbacks are:

- 1) Cannot be digital stored than as a scanned document.
- 2) It can only be saved digitally as a scanned document.
- 3) There is a limit to the map size.
- 4) User preference for the benefits of mind mapping software..

e. How to perform a mind mapping technique

A complete mind map can have mind subject lines radiating in all directions from the center, subtopic and events branching off, like branches and branches from a tree trunk. Learners don't have to about the structure being created, as will develop as they learn to develop their Mind map. Here are the step and purpose of mind mapping given below (Buzan, 2004, 21-23), in the mind maping book untuk meningkatkan kreativitas:

- Write the topic in the center of the paper and use a simple word or sentence to get the information, this allows the brain to freely explore our mind.
- 2) Using images (symbols) of thr central idea, besuse using images can help to spark our imagination to open our minds.

- 3) Using color, color makes life mind map, more creative and interesting.
- 4) Connecting the branch the spirit to image, creating a permanent cross-link. It can help us understand and remember, about a part of the subject, to connect with others.
- 5) Curve because straight line are boring to the brain, a healthy branch likes attractive tree movements.
- 6) Using the key for each line as a unique keyword gives mind mapping power and flexibility.
- 7) Using a picture a picture can help or remember information more effectly than words.

After reading the above steps, the researcher came to the conclusion that the mind map should be interesting, colorful and fun to learn. As a result, students can create mind maps more creatively.

C. Theoretical Framework

Below is a theoretical framework that is given to describe the whole process of teaching extensive speaking.

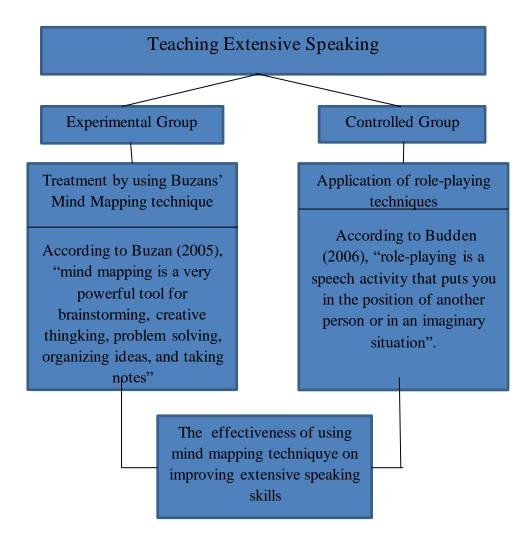


Figure 2: Theoretical Framework

This study was carried out by selecting students of MAS Madani Pao-Pao who have problems in extensive speaking skill as data for learning to speak, especially using Mind Mapping technique.

D. Hypothesis

The hypothesis of this study is formulated as follows:

- H_0 : There is no effect using mind mapping technique in improving the second grade student extensive speaking skill at MAS Madani Paopao.
- H_1 : There is the effect of using mind mapping technique in improving the second grade student extensive speaking skill at MAS Madani Pao-pao.

CHAPTER III

RESEARCH METHOD

A. Research Methodology

The design of this research used a quasi-experimental design consisting of two classes (non-equivalent design pre-test and post-test). According to Gay (2016), there are four types of empirical research: pre-empirical design, real experimental design, quasy-experimental design and factorial design. According to Sugiyono (2013), this design is nearly identical to the design of the control group before the experiment, but the design of the experimental class and the control class was randomly selected.

A quantitative method is a method used in specific population and sample that uses research tills to collect data and analysze it by statiscal analysis. Cresswell (2008), noting that "quantitative research is a type of educational research in which the research decides what to study. The analysis conducted investigations fairly and objectively.

The researcher gave the students a pre-test to know the students extended speaking skills. Then, the students were treated with mind mapping technique. Treatments are given to improve students speaking skills. Finally, the students receive a test. The test is used to determine wheter mind mapping technique were effecting students speaking skills.

To demonstrate significant strength by comparing pre-test and pre-test result, the study design is presented as follows:

Group	pretest	treatment	posttest
Е	0 1	Х	02
С	02	-	02

Where:

E = group of experiment

C = group of control

01 = pretests

02= posttests

X= Treatments

B. Research Variable

This study consisted of two variables, one dependent variable and the other independent variable.

1. Independent variable

An independent variable (x) is a variable that influence another variable to gain the researcher's point of view. For the research, the independent variable is the mind mapping technique.

2. Dependent Variable

The dependent variable (Y) is the result of the implementations of the independent variable. The dependent variable is the effect of students' extensive speaking skills. A dependent variable is "dependent" on the

independent variable. When the experimenter changes the independent variable, the effect on the dependent variable will be observed and recorded.

C. Population and Sample

1. Population

The population of this study was taken from second year MAS Madani Pao-pao students. The total number of students of the school is 98 students including 3 classes.

2. Sample

For this research applied the purposeful sampling technique. Usman and Setiady (2008) specify that this technique is used when the researcher only takes samples that conform to the research objectives. There are three classes of second graders at MAS Madani Pao-Pao, namely 11 MIA 1, MIA 2 and MIA 3. The sample was selected based on the teacher's recommendation to take 11 MIA 1 as experimental class and 11 MIA 2 as the control class.

D. Research Instrument

Instrument is a tool that the research used in his research. It can help research data collection by linking research variables. The instrument used in this study was the English speaking test. The TSE is a test of proficiency in spoken language in an academic or professional setting. TSE is designed to produce spoken works in a wider range of discourse genres rather than chosen phonological, grammatical or lexical objectives (Brown, 2004).

In this part, the researcher implement the five oral speaking test about describing a daily routine suggesting a gift and supporting ones' choice, recommending a place to visit and supporting one's choice, describing a favorite movie and sipporting one's choice, describing an important new event, and giving an opinion about animals in the zoo that tudents choose one topic and speak sixty second minimal for knowing the students' extensive speaking skills. The test used in the pre-test and the post-test. The pre-test was given to finnd out the data result. The post-test was given to find out the students' achievement in learning extensive speaking skills. Then, mind mapping technique was given in treatment for experimental class.

E. Data Collection procedures

This research was carried out using a group of whatsapp and zoom apps due to the e-learning system in this pandemic era. During data collection, the researcher conducted quasi-experimental teaching for six meetings for the experimental class and two meetings for the pre-test and post test to find out whwtwer the use of the technique mind mapping has any effect on improvement students extensive speaking skill. Next, the research used a test to measure the students' extensive speaking skills before and after applying the treatment: the data collection process in this study was as follows:

1. Pre-test

The first data collection procedure used pre-test and it was conducted during the first meeting. This pre-test was used to measure the students' extensive speaking skill to express themselves or all before treatment.

2. Treatment

Using treatment was a way to improve extensive of speaking skills through mind mapping. After the pre-test, students had learned how to use mind mapping as a technique. It was done in 6 sessions. Each session lasts 85 minutes.

a) The first meeting in experiment class

The researcher entered the Zoom application and introduced it to the students. The researcher also explained the purpose of his research and why English learners need to learn to speak. After five minutes of self introduction, the researcher reviewed the student attendance record and gave the student an overview of the mind map. Next the researcher distributed examples of mind mapping techniques to students. After that, the researcher explained the mind map distributed earlier and taught how to make a mind map. After explaining mind mapping the researcher explained the material from silabus about suggestion and offer by using mind mapping technique then asked the students to create a simple mind map on a suggestion and offer topic, and the researcher guided them during their activities.

b) The second meeting in experimental class

At the second meeting of the experimental class, the researcher began the lesson by reviewing attendance records, filling out curriculum materials, suggesting topics, and explaining the materials using mind mapping techniques. At the end of the class, the research asked the studentgs if they had any questions. Finnaly, the esearcher gave greeting and finished the process of education and learning.

c) The third meeting in experiment class

At the third meeting of the experimental class, researcher checked attendance records and started the class. The researcher then asked the students about the material from the previous week to review the lessons. Researcher then gathered in the Grub discussion to continue the topic and mindmap the topic's suggestions. The researcher then asked the students to ask questions about things related to the lesson. At the end of the class. The lesson, the research asked the students to create a mind map of the recommended homework locations. Finally, the researcher asked some of his disciples to come to a conclusion, and finally the researcher said Salam and finished the lesson.

d) The Fourth Meeting in Experiment Class

At the fifth meeting of the experimental class, the researcher confirmed the attendance sheet and started the lesson, and the researcher entered the materials from the curriculum, tought the topic, and gave an opinion on the material by using the mind mapping technique. at the end of class, the research asked the student if they have a question. Finnally, the researcher gave greeting and finished the process of education and learning.

e) The Fifth Meeting in Experiment Class

At the fifth meeting of the experimental class, the researcher confirmed the attendance sheet and started the lesson, and the researcher entered the materials from the curriculum. Teaching topics agree and disagree with the material explain by using the mind mapping technique, at the and ef clas, the researcher asked the students if they had any questions. Finally, the researcher gave greeting and finished the process of education and learning.

f) The sixth meeting in experimental class

For the fourth meeting in experimental class, the researcher began the class by checking the attendance list and the researcher entered the material from the syllabus, teaching the topic on the material by using mind mapping technique. at the end of the class, the research ended the teaching and learning process by saying salam.

At at the fourth meeting of the experimental class, researcher start the lesson by reviewing attendance records, researcher enter material from the curriculum, teach topics giving opinion, and use mind mapping techniques. At the end of the class, the researcher asked the students if they had any questions. Finally, the researcher gave greeting and finished the process of education and learning.

3. Post-test

The post test was done at the last meeting. This posttest was used to measure the student's extensive speaking after treatment. The researcher gave the post test to talk about the same topic at as the first meeting, but at his meeting the students spoke based on their ideas. After treating the student with mind mapping as a technique, the researcher used a post-test determine if the studentss' speaking skills were affected. At the end of the lesson, researcher ask them to create a video of at least 60 seconds and explain how they can use

mind mapping techniques to learn how mind mapping techniques have affected their extensive speaking skills. Students submitted a video on WhatsApp.

F. Data Analysis Technique

1. Speaking Test

a. Scoring and Classifying students' extensive speaking score.

The rubric was adapted by Harris (2007) and modified by researcher for research purposes.

Table 1: Rubric of Research

Level Score	Level Score	Level score indication
Indicators	Indicators	
Fluency	25 Students speak fluently and the	
		major pauses.
		Students talk enough and pause here and
	20	there.
	15	Students speak vaguely and there are too
	10	many pauses.
		Students speak indistinctly
Vocabulary	25	Students use key dictions, support dictions, and additional dictions.
		and additional dictions.
	20	Students use supportive and
	20	complementary language.
	15	Students use supportive language
	10	No key dictions, auxiliary dictions, no
		additional dictions
Comprehension	25	Students understand the topic witout any
	20	problems.
		Students understand most of the topics,
		there are sone repetitions.
	15	Students have little understand of topic and

	10	there are many repetitions. Students have little understanding of the topics
Pronunciation	25	The pronunciation is very clear and easy to understand.
	20	The students easily understood the word. Nevertheless, the influence of the native language is significant.
	15	The pronunciation is not very clear, but it is understandable to the listener.
	10	The pronunciation is not clear.

This rublic was used to measure a student's speaking performance before and after the test to determine a student's speaking ability. If the students can speak clearly, the maximum score is 100 points. And has a minimum score of 40 points if you can't speak English well.

b. Data Analysis technique

The test was used by students to measure a student's extensive speaking skills before and after treatment.there are two test that students have taken pre-test and posttest. XI A consists of 15 students as an experimental class and XI B 2 consisted of 15 students as a control class.

. Researcher has taken several steps to get results. The data was collected through testing with estimated statistical percentages.

Scores were used to determine student's extensive speaking skills the researused the procedures as follows:

a. Scoring students' score

Scoring students' score was adapted from Sudjana Nana (2009).

Score =
$$\frac{\text{Students' correct answer}}{\text{X 100}}$$
Total number of the item

2. Classifying the Students' score

To classify the students' score was adapted from Depdikbud in Hernawati (2014).

Table 2: Classifying the Students' Score

No	Classifications	Score
1	Very good	90-100
2	Good	70-89
3	Fair	50-69
4	Poor	30-49
5	Very poor	10-29

3. Calculation of student score percentage frequency

The calculation of the frequency of student score percentages was adopted from Sudijono (2010).

Where:

P :percentage

F :frequency

N : the total number of students

4. Mean

Mean scores were taken from Gay (2016). Calculate the Mean student score using the following formula:

$$\overline{X} = \sum_{X} X$$

Notation:

 \overline{X} :mean score

 $\sum X$:sum of all score

N : the total number of students

5. Standard deviation

Adapted from Gay, L.R., Mills Geofrey E. (2016).

$$SD = \sqrt{\frac{SS}{N}}$$
, where $SS = \sum X^2 - (\sum X)^2$

N1

Where:

SD : standar deviation

SS : the sum of square

N :total number of topics

 $\sum X^2$: sum all square, each score is squared and all square are

summed

 $(\sum X)^2$: the square of the total, all the points are added, and total is square to make the total.

6. T-test

T-test was adopted from Gay, L.R., Mills Geofrey E. (2016).

$$t = \underline{\overline{X1}} - \underline{\overline{X2}}$$

$$\sqrt{\left(\frac{SS1 + SS2}{n1 + n2 - 2}\right)\left(\frac{1}{n1} + \frac{1}{n2}\right)}$$

Where:

t : Significance test

 $\overline{X1}$: Average of experimental group

 $\overline{X2}$: Average of control group

SS1: sum of square of experimental groups

SS2: Sum of squares of controlled groups

N1: number of students in the experimentalled group

N2: number of students in the controlled group

2 : Number of affected classes

1 : Constant

7. The result of t test

The result of t test compared with t table to answer hypothesis was adapted from Gay, L.R., Mills Geofrey E. (2016).

T table < t test = there is an effect.

T table > t test = there is no effect

CHAPTER IV

FINDINGS AND DISCUSSION

In the previous chapter, research was conducted through research design of quantitative method, This chapter discussed the research findings and discussed these findings. This finding was consistent with the problem formulation presented in the instruction. The research findings presented an overview of the results of data collection through the mind mapping technique. Furthermore, In this chapter, researcher analyzed the data obtained from the students' pre-test and posttest result. The data consists of pre test and psot test results. The pretest was designed to determine a student's extensive speaking skills before treatment, and the posttest was design to determine whether a students extensive speaking skills improved after multiple treatments.

A. Findings

1. Classification of results before and after the test for students in the experimental class

Table 3:
Score-Percantage of experimental class in Pre-Test

No.	Classification	Score	Frequency	Percentage
1	Very Good	90-100	0	0%
2	God	70-89	1	7%
3	Fair	50-69	9	60%
4	Por	30-49	5	33%
5	Very Poor	10-29	0	0%
	Total		15	100%

The table above showed the studens' in the expremental clas in. the pretest. The data indicated that the students' extensive speaking skill was fair where 60% of students got score fair (50-69), poor 33 % (30-39), and the highest score was 7% (70-89) It explained to us that all the students had a problem on students extensive speaking skills so that we needed good technique. Nevertheless, there was one student who got a good clasification which meant providing some new alternative ways or strategies that could stimulate extensive speaking skills.

Table 3:

The Rate Percantage of Score Experemental Class in Post-Test

NO.	Classification	Score	Frequency	Percentage
1	Very Good	90-100	1	7%
2	Good	70-89	7	47%
3	Fair	50-69	7	47%
4	Poor	30-49	0	0%
5	Very Poor	10-29	0	0%
	Total		15	100%

The table above showed the percentage of experimental classes after testing. There was one student who received a very good evaluation. This suggests that the student's score increased during the researcher's treatment. No student had poor grades. According to the data, 47% performed well. This means that the use of mind mapping techniques has improved studens' extensive speaking skills.

From these results, the researcher can conclude that the post-test percentage rate was more effective than the pre-test percentage rate,

•

demonstrating the improvement overall speaking skills trough the use of mind mapping techniques.

2. Classification of results before and after the test for control class students

Table 4:
The Rate Percentage of Score Control Class in Pre-Test

No.	Classification	Score	Frequency	Percentage
1	Very Good	90-100	0	0%
2	Good	70-89	1	7%
3	Fair	50-69	6	40%
4	Poor	30-49	8	53%
5	Very Poor	10-29	0	0%
	Total		15	100%

The table above showed the results of the pretest control class students. According to the data, students' extensive speaking skills were low with 53% having a bad rating, 40% having a fair rating, and 7% having a good rating. It turned out that the students are having a hard time acquiring comprehensive extensive speaking skills.

Table 6:
The rate percentage of score *ControlClass in post-test*

No	Classification	Score	Frequency	Percentage
01	Very Good	90-100	0	0.00%
02	Good	70-89	1	7%
03	Fair	50-69	11	73.30%
04	Poor	30-49	3	20%
05	Very Poor	10-29	0	0%
	Total		15	100%

The table above showed the percentage of control classes in the post-test. According to the data, 73.30% of students received a fair evaluation, 20% of students received a bad evaluation, 7% received a good evaluation, and extensive of students' speaking skills improved without treatment by researcher.

From these results, the researcher can conclude that the percentage of postests is higer than percentage of pretest, indicating that students have increased their learning of extensive speaking skills.

3. Mean and standard deviation of experimental and control clasess

After calculating the student score results, the mean scores and standar deviations for both classes are shown in the following:

Table 5:

The Mean Score and Standard Deviation of Experimental Class and ControlClass in Post-Test

	Pretest		Posttest	
Class	Mean score	Standar deviation	Mean score	Standar deviation
Experimental	52,5	8.3	70	13.01
Controlled	50.3	10.8	57	10.15

The table above showed that the mean score of the experimental class in the pretest is (52.5) for standard deviation of the experimental class was (8.3) while in the pretest mean score of the control class was (50.3) and for controlled class at standard deviation was (10.8). in the mean sores of the experimentaled class was (70) and the standard deviation of the experimental

class was (13.01) while the mean score of the controlled in the posttest was(57) and the standar deviation was (10.15). it can be concluded from the two tests that the experimental group scored higher on the test than the control group. The significant score between the experimental class and the control class can be known using the t-test.

4. T-Test

T-test after it was found that the pre and post test sample were normally distributed, the implication of mind mapping technique on students' extensive speaking skills was tested through the following hypothesis:

t table <t test= There is an effect

t table >t test= There is no effect

The significant score between the experimental class and the control class can be known using the t-test. The result of the t-test can be viewed in table 4.6 as follows:

Table 8:

Distribution of t-test and t-tabel values in posttest

Variable	t-test value	t-table value
Posttest	4.05	1.701

Table 8 showed the result of the test indicating indicating that there is a significant difference between the t-table, 1.701 < 4.05 or the T test is greater than the t-table, which means that after adjusting treatment, the student was generous. Extensive speaking skills have increased.

After analyzing the data, the researcher tested the hypothesis. The result of the hypothesis test is the null hypothesis (H0) was rejected and the

alternative hypothesis (Ha) was accepted, the statement was proved by the t-test value (4.05) which higher than the t-table value (1.701). From the data analysis, it is the students of the experimental class who got better results than the students of the controlled class. Therefore, the mind mapping technique was a useful technique in improving students' extensive speaking skills in the second-grade students of MAS Madani Pao-pao at the level of significance of 0.05 and the degree of freedom (N1 + N2) - 2 = (15 + 15) - 2 = 28. Thus, the alternative hypothesis (H1) was accepted or there was the effect of using the mind mapping technique in improving the second-grade students' extensive speaking skill at MAS Madani Pao-pao.

B. Dicussion

This study aimed to determine whether the use of mind mapping technique had a signifant effect on improfing the extensive speaking skill of second graders in classroom interaction at MAS Madani Pao-Pao. The speaking test in the control class and the test class was the same, requiring studnets to take all five speaking tests. students choose a topic and speak for a minimum of sixty seconds to experience the student's extensive speaking skill.

The result of the pretest and posttest showed that the pre-treatment class scored 855 and postest score 1050. It is clear that there is a significant effect of the experience class after the mapping technique. on the other hand, the score of the control class before before test is 755 and after the test is 790. This means that there is a small score of the control class showing that there is no significant effect on the control class. The t-test result 4.05 and the t-panel result is 1.701 where

the t-test is larger than the t panel result. The improvement of students' speaking result from pre-test to post-test showed that the use of mind mapping technique can improve students' speaking skill, especially extensive sspeaking skill.

The use of the mind mapping technique affected improving speaking skills, especially extensive speaking skills. This is in line with previus research according to Yeny (2012), teaching technique and strategies, by using mini picture of mind mapping. The result of the action research cycle I and cycyle II showed that the students speaking ability had improved through the implementation of mind mapping. Otherside, according to Tati (2018), the Implementation of mind mapping technique to improve students speaking skills was conducted in two cycles and covered plan, action, observing, and reflection. The result of the research showed that there were some improvements in the students's speaking achievement, and according to Riska (2018), the effect of using mind mapping technique towards students' speaking skills was effective on students' speaking skills. The use of mind mapping was effective in improving speaking skills". Because according to Buzan (2005), mind mapping is very powerful tool for brainstorming, creative thingking, problem-solving, organiozing of ideas, and note taking.

Mind mapping technique have brought advantages to students in learning such as brainstorming - individually and in groups, synthesizing information and taking notes, synthesizing information from different research source, thingking about complex issues, present information in a form that represents the overall structure of your topic, Research, retain and recall information, promote

meaningful learning instead of memorization. This is why mind mapping techniques have influenced teaching-learning. Mind mapping techniques are often used in writing and reading skills to generate task ideas, but it is not only in writing and reading skills, but people can use mind mapping techniques. unique in speaking skills, especially extended speaking skills.

There are several differences between this study and the previous one described above. In this study, the research used mind mapping technique to improve extensive speaking skills previous studies discussed speaking in general in their research, while in this study it specified. There are six types of Brown (2004) speaking namely imitative, intensive, responsive, interactive, and extensive speaking. In this study focused on extensive speaking skills. Furthermore, previous research above was took face-to-face in class, while this research was conducted online due to the Corona virus 19 pandemic.

The researcher hopes that this mind mapping technique can be used by teachers as one of the learning techniques in English classes, especially in extensive speaking. Apart from being a medium, mind mapping can also be used as a technique for students to show their creativity and make it easier to suppress ideas. Teachers who can apply mind mapping as a learning technique. However, future researchers can also use mind mapping to research different topics.

CHAPTER V

CONCLUSION AND SUGGESTION

This chapter presents the conclusion as well as recommendations related to this research. Recommendations and conclusion have been made based on the result of this.

A. Conclusion

Based on the analysis of the outcome data, research findings, and discussion from the previous chapter, the research concludes that:

The teaching of mind mapping techniques influenced the intensive speaking skills of students in second grade MAS Madani Pao-pao. Based on the students' scores, the posttest score in the experimental class is higher than the posttest score in the control class (the mean score of the experimenatal class) after the test is 70 while the mean score of control class after test is 57). In addition, the improvement of students' extensive speaking skills has been demonstrated in the calculation of the t-test where t-test 4.05 > t table 1,701 Ha (mind mapping technique has an influence on skill). students' extensive speaking skills) is accepted. In other whord, using mind mapping as an English teaching technique has the effect of improving students' extensive speaking skills.

A. Suggestions

For the above conclusion, the research would like to suggest the following points.:

1. The reseach suggest that English teachers can use mind mapping technique as an alternative technique to teach speaking skills especially expansive

- because English teachers can ask students to broadcast and organize ideas before they begin to express themselves.
- 2. For further researchers who have similar problem in teaching deep speaking skill, please continue this study so that follow up study will be more helpful for students and teachers to learn to speak English using the technique mind mapping technique.
- 3. It is also suggested that future researchers a similar study on other skills such as listening, reading, and spewriting. with different levels of students to improve English language teaching
- 4. Limitation of this research is in the process of data collection, all of the activities hold in online learning for specific zoom and whatsApp because of the pandemic where the students have to study from home. So, the students need a long time to understand the materials. On the other hand, mind mapping technique take longer time for the students to finish their mind mapping in speaking. The researcher hopes that the future researcher can find the solution of that problem.

BIBLIOGRAPHY

- Aisyah Siti, and Rido Sari, (2011) "Improving Students' Achievement in Writing Descriptive Paragraph Through Semantic Mapping Technique" *Journal*, Medan.
- Bailey, K. M., & Nunan, D. (2005). Practical English language teaching: speaking.
- Bashir, M., Azeem, M., & Dogar, A. H. (2011). Factor Effecting Students' English Speaking Skills. *British Journal of Arts and Social Sciences*.
- Boonkit, K. (2010). Enhancing the development of speaking skills for non-native. *Procedia Social and Behavioral Sciences* 2.
- Brown H. D. (2003). Language Assessment Principles and Classroom Practices, San Francisco, California, Longman.
- Brown, H. D. (2004). *Language Assessment: Principles and Classroom Practices*. 10 Bank Street, White Plains, NY 10606: Pearson Education, Inc.
- Buzan, T. (2004). *Mind map untuk meningkatkan kreativitas*. Gramedia Pustaka Utama.
- Budden, J. (2006). Role play. UK, London: BBC.
- Creswell, J. W. (2008). Educational research planning, conducting, and evaluating quantitative and qualitative research (3rd ed.). upper saddle River, NJ: Pearson Education, Inc.
- Lindsay, C. and Knight, P. (2006). Learning and teaching English: A course for teachers.
- David P. H., (1974), *Testing English as A Second Language*, New York: Grow Hill Press.
- Duffy, Gerald. (2009) "Explaining Reading" Second Edition. London, The Guilford Press,
- Hallen, D., & Sangeetha, N. (2015). Effectiveness of Mind Mapping in English Teaching. *i-manager's Journal on English Language Teaching*, 45.
- Harris, David. (1974). Testing English as a Second Language. New York: Mc. Graw. Hill Book Company.

- Gay, L.R. (2006) Education Research: Competence for Analysis and Applications, Eight Edition. Colombus: Charles E. Meril,
- Gay, L.R., Mills Geofrey E. 2016. Educational Research: Competencies for Analysis and Application, ElevenEdition.
- Hernawati. Building Up the Students' English Vocabulary Through Funny Stories at SMP Negeri 2 Duampanua. A thesis UIN Alauddin Makassar. 2014. Accessed on 16th June 2019.
- Rahmawati, T. (2018). the Implematation of Miond Mapping Technique to Improve Students Speaking Skills (A Classroom Action Research at the Seventh grade in MTs At-toyibah Curuglemo).
- Riska, (2018). The effect if using mind mapping technique towards students' speaking skill at the second graders of SMPN 30 Muaro Jambi.
- Saputri, I. J., Irafahmi, D. T., & Sumadi, S. (2015). Media Presentasi Prezi Pada Mata Pelajaran Akuntasi Untuk Meningkatkan Motivasi Belajar Siswa. *Journal of Accounting and Business Education*.
- Seyihoğlu, A & Kartal, A. (2010). The Views of the Teachers about the mind mapping technique in the Elementary Life Science and Social Studies lessons Based on the Constructivist Method. *Educational Sciences: Theory & Practice*, 10.
- Sudjana Nana. (2009). Penilaian Hasil Proses Belajar Mengajar. Bandung : Remaja Rosdakarya.
- Sudijono, Anas. (2010). *Pengantarstatistikapendidikan*, Jakarta: PT. RajagrafindoPersada.
- Sugiyono, (2014). *Cara Mudah Menyusun Skripsi Tesis dan Disertasi*. 2nd Edition. Yogyakarta: Afabeta.
- Sianturi Dermawati and all (2013) "The Use of Semantic Mapping to Improve Students Vocabulary" *Thesis*, University Pontianak,
- Sugiyono, (2016) Metode Penelitian Pendidikan: Pendekatan Kuantitatif, Kualitatif, dan R&D. Bandung: Alfabeta,

- Tee, T. K., Mohamed, S., & Azman. (2014). Buzan Mind Mapping: An Efficient Technique for Note-Taking. *International Journal of Social, Human Science and Engineering*.
- Usman, Husaini, and Setiady Purnomo (2008). Pengantar Statistika Edisi Kedua. Jakarta Bumi Aksara.
- Yeny, Tri, Indarwaty (2012). Using Mind Mapping technique to Improve the Students' Speaking Ability of the Seventh Grade Students at SMP Negeri 3 Kedungwaru Tulungagung in the Academic Year 2011/2012.

APPENDICES

Appendix 1

RENCANA PELAKSANAAN PEMBELAJARAN (Experiment Class)

Satuan pendidikan : MAN Madani Pao-pao

Mata pelajaran : Bahasa Inggris

Kelas : XI/Ganjil

Materi pokok : suggestion and offer

Alokasi waktu : 2JP satu pertemuan

Pertemuan : Pertama

A. Kompetensi Inti

1. Menghayati serta menghargai ajaran agama yang diyakininya.

 Menghayati serta menghargai sikap disiplin, jujur, bertanggung-jawab, santun, peduli, percaya diri, dalam bersosial sosial dan alam dalam ruang lingkup keberadaanya serta pergaulannya.

 Memahami pengetahuan factual, presedural, dan konseptual, menurut keinginan tahuan tentang tecknologi, pengetahuan, budaya, seni terkait kejadian dan fenomena yang nampak pada mata.

4. Menyajikan, mecoba, dan mengolah dalam ruang lingkiup konkret menguraikan, menggunakan, merangkai, membuat, dan memoldifikasikan.
Dan ruang lingkup abstrak seperti membaca, menulis menggambar, mengarang dan menghitung sesuai pelajaran yang dipelajri disekolah.

B. Kompetensi Dasar

- 3.1 menerapkan fungsi struktur teks, unsur kebahassan teks, dan fungsi sosial yang melibatkan tindakan meminta dan memberi informasi terkait tawaran dan saran sesuai cara penggunaanya.
- 4.1 menyususn teks interaksi transaksioanl, tulis dan lisan, sedederhana dan pendek,yang melibatkan tindakan meminta dan memberi tawaran, informasi, dan saran dengan memperhatikan fungsi kebahasan teks dan struktur teks yang sesuai dan benar.

C. Indikator

Peserta pendidik diharapkan dapat:

- Membaca, menirukan, dan menyimak, guru membacakan teks pendek tawaran dan beririsan dengan tekanan dan ucapan kata yang tepat.
- Menanyakan hal-hal yang berbeda atau yang tidak diketahuinya.

D. Tujuan Pembelajaran

- Mampu secara baik memberikan saran dalam berbhasa inggris
- Baik dengan mampu memberikan tawaran
- Mampu membuat diskusi grup bersama siswa lainnya

E. Sumber Belajar

 Kementrian pendidikan dan kebidayaan. 2014. Buku siswa mata pelajaran bahasa inggris, Jakarta: Kementrian pendidikan dan kebudayaan.

F. Materi Pembelajaran

• Suggestion (halaman 8)

G. Metode Pembelajaran

• Discovery learning dan mind mapping

H. Penilaian

• Rubric penilaian

I. Tahapan kegiatan pembelajaran

Pertemuan pertama

No	Kegiatan	Deskripsi kegiatan	Alokasi waktu
1.	Pendahuluan.	 Guru mengucapkan salam kepada siswa Mengecek kehadiran siswa Guru mengajukan pertanyaan-pertanyaan untuk membangkitkan pengetahuan awal yang dimiliki siswa dengan materi yang akan dipelajari 	15 menit
2.	Inti	 Mengamati Guru menjelaskan tentang mind mapping. Siswa didik diberi motivassi untuk memberikan fokus pada topic suggestion dan offer. Guru menjelaskan offer dan suggestion dengna menggunkan mind mapping technique. Menanya Guru memberikan kesempatan pada peserta didik untuk mengidentifikasi sebanyak mungkin pertanyaan yang berkaitan dengan materi suggestion dan offer dan akan dijawab melalui kegiatan belajar. Mengumpulkan informasi Guru memberikan penjelasan kepada peserta didik mengenai pengertian dan contoh dari suggestion dan offer dalam bahasa inggris juga penggunaanya dalam keseharian. Siswa membuat contoh penggunaan suggestion dan offer menggunkan simpel mind mapping. 	60 menit

3	Penutup	•	Guru dan siswa melakukan refleksi	
			pembelajaran	
		•	Guru menyampaikan rencana kegiatan	
			pembelajaran pertemuan berikutnya.	

RENCANA PELAKSANAAN PEMBELAJARAN (Experiment Class)

Satuan pendidikan : MAS Madani Pao-pao

Mata pelajaran : Bahasa Inggris

Kelas : XI/Ganjil

Materi pokok : suggestion and offer

Alokasi waktu : 2JP satu pertemuan

Pertemuan : Kedua

A. Kompetensi Inti

1. Menghayati serta menghargai ajaran agama yang diyakininya.

- 2. Menghayati serta menghargai sikap disiplin, jujur, bertanggung-jawab, santun, peduli, percaya diri, dalam bersosial sosial dan alam dalam ruang lingkup keberadaanya serta pergaulannya.
- 3. Memahami pengetahuan factual, presedural, dan konseptual, menurut keinginan tahuan tentang tecknologi, pengetahuan, budaya, seni terkait kejadian dan fenomena yang nampak pada mata.
- 4. Menyajikan, mecoba, dan mengolah dalam ruang lingkiup konkret menguraikan, menggunakan, merangkai, membuat, dan memoldifikasikan. Dan

ruang lingkup abstrak seperti membaca, menulis menggambar, mengarang dan menghitung sesuai pelajaran yang dipelajri disekolah.

B. Kompetensi Dasar

- 3.1 Menerapkan fungsi struktur teks, unsur kebahassan teks, dan fungsi sosial yang melibatkan tindakan meminta dan memberi informasi terkait tawaran dan saran sesuai cara penggunaanya.
- 4.1 Menyususn teks interaksi transaksioanl, tulis dan lisan, sedederhana dan pendek,yang melibatkan tindakan meminta dan memberi tawaran, informasi, dan saran dengan memperhatikan fungsi kebahasan teks dan struktur teks yang sesuai dan benar.

C. Indikator

Peserta pendidik diharapkan dapat:

- Membaca, menirukan, dan menyimak, guru membacakan teks pendek tawaran dan beririsan dengan tekanan dan ucapan kata yang tepat.
- Menanyakan hal-hal yang berbeda atau yang tidak diketahuinya.

D. Tujuan Pembelajaran

- Mampu secara baik memberikan saran dalam berbhasa inggris
- Baik dengan mampu memberikan tawaran
- Mampu membuat diskusi grup bersama siswa lainnya

E. Sumber Belajar

 Kementrian pendidikan dan kebidayaan. 2014. Buku siswa mata pelajaran bahasa inggris, Jakarta: Kementrian pendidikan dan kebudayaan.

F. Materi Pembelajaran

• Offering

G. Metode Pembelajaran

• Discovery learning dan mind mapping

H. Penilaian

• Rubric penilaian

I. Tahapan kegiatan pembelajaran

Pertemuan kedua

No	Kegiatan	Deskripsi kegiatan	Alokasi waktu
1.	Pendahuluan.	 Guru mengucapkan salam kepada siswa Mengecek kehadiran siswa Gmealakukan apersepsi dengan bertanya tentang materi sebelumnya. Guru menyajikan pertanyhaan untuk mengulang pelajaran sebelumnya. Guru menguraikan sasaran pembelajaran yang akan dicapai. 	10 menit
2.	Inti	 Mengkomunikasikan Siswa bersama dengan teman kelompoknya menunjukkan pernyataan yang merupkan suggestion dan offer menggunkan mind mapping technique Guru dan siswa berkesmpatan bertanya kepada kelompok apabaila terdapat hal yang kurang dimengerti. Siswa memberikan kesempatan untuk menyampaikan hal-hal yang kurang dipahami kepada guru Mengasosiasikan Guru memperoleh umpan balik dari teman dan guru tentang unsur kebahasan dan dan fungsi sosial yang digunkan. 	60 menit
3	Penutup	Guru dan siswa melakukan refleksi pembelajaran	15 menit

•	Guru menyampaikan rencana kegiatan	
	pembelajaran pertemuan berikutnya.	

RENCANA PELAKSANAAN PEMBELAJARAN (Experiment Class)

Satuan pendidikan : MAS Madani Pao-pao

Mata pelajaran : Bahasa Inggris

Kelas : XI/Ganjil

Materi pokok : Giving Opinion

Alokasi waktu : 2JP satu pertemuan

Pertemuan : ketiga

A. Kompetensi Inti

1. Menghayati serta menghargai ajaran agama yang diyakininya.

2. Menghayati serta menghargai sikap disiplin, jujur, bertanggung-jawab, santun, peduli, percaya diri, dalam bersosial sosial dan alam dalam ruang lingkup keberadaanya serta pergaulannya.

- 3. Memahami pengetahuan factual, presedural, dan konseptual, menurut keinginan tahuan tentang tecknologi, pengetahuan, budaya, seni terkait kejadian dan fenomena yang nampak pada mata.
- 4. Menyajikan, mecoba, dan mengolah dalam ruang lingkiup konkret menguraikan, menggunakan, merangkai, membuat, dan memoldifikasikan. Dan ruang lingkup abstrak seperti membaca, menulis menggambar, mengarang dan menghitung sesuai pelajaran yang dipelajri disekolah.

•

B. Kompetensi Dasar

- 3.2 menerapkan fungsi struktur teks, unsur kebahassan teks, dan fungsi sosial yang melibatkan tindakan meminta dan memberi informasi terkait pendapat dan pikiran sesuai cara penggunaanya.
- 4.2 menyususn teks interaksi transaksioanl, tulis dan lisan, sedederhana dan pendek,yang melibatkan tindakan meminta dan memberi tawaran, informasi, dan saran dengan memperhatikan fungsi kebahasan teks dan struktur teks yang sesuai dan benar.

C. Indikator

Peserta pendidik diharapkan dapat:

- Mengidentifikasi dan menyebutkan situasi yang memunculkan pernyataan pikiran dan pendapat. Serta menyebutkan penyataan yang dimaksud.
- Bertanya dan mempertanyakan hal yang tidak dikatahui.
- Diberikan situasi pasa siswa untuk menyatakan pikiran dan pendapatnya yang tertulis keduian dibacakan didepan temannya.

D. Tujuan Pembelajaran

- Mampu secara baik memberikan pendapat dalam berbhasa inggris
- Baik dengan mampu memberikan pendapat

E. Sumber Belajar

 Kementrian pendidikan dan kebidayaan. 2014. Buku siswa mata pelajaran bahasa inggris, Jakarta: Kementrian pendidikan dan kebudayaan.

F. Materi Pembelajaran

- Giving opinion
- Sentence structure to express opinions
- The ways to express opinions

G. Metode Pembelajaran

• Discovery learning dan mind mapping

H. Penilaian

• Rubric penilaian

I. Tahapan kegiatan pembelajaran

Pertemuan ketiga

No	Kegiatan	Deskripsi kegiatan	Alokasi waktu
1.	Pendahuluan.	 Guru mengucapkan salam kepada siswa Menyakan dan menyapa kabar siswa. Mengecek kehadiran siswa. Guru mengulang materi sebelumnya. Guru menjelaskan tujuan pembelajaran. 	10 menit
2.	Inti	 Siswa didik diberi motivassi untuk memberikan fokus pada topic giving opinion. Guru mempersiapkan materi giving opinion. Guru memberikan penjelasan kepada peserta didik mengenai pengertian dan contoh dari giving opinion dalam bahasa inggris juga penggunaanya dalam keseharian. Menarik kesimpulan Siswa diberikan kesempatan untuk bertanya tentang hal yang belum dipahami, atau guru melemparkan beberapa pertanyaan kepada siswa. 	70 menit
3	Penutup	Guru dan siswa melakukan refleksi	10 menit

	•	pembelajaran Guru menyampaikan rencana kegiatan	
	•	5 1	
		pembelajaran pertemuan berikutnya.	

RENCANA PELAKSANAAN PEMBELAJARAN (Experiment Class)

Satuan pendidikan : MAS Madani Pao-pao

Mata pelajaran : Bahasa Inggris

Kelas : XI/Ganjil

Materi pokok : Giving Opinion

Alokasi waktu : 2JP satu pertemuan

Pertemuan : ke-empat

A. Kompetensi Inti

1. Menghayati serta menghargai ajaran agama yang diyakininya.

- 2. Menghayati serta menghargai sikap disiplin, jujur, bertanggung-jawab, santun, peduli, percaya diri, dalam bersosial sosial dan alam dalam ruang lingkup keberadaanya serta pergaulannya.
- 3. Memahami pengetahuan factual, presedural, dan konseptual, menurut keinginan tahuan tentang tecknologi, pengetahuan, budaya, seni terkait kejadian dan fenomena yang nampak pada mata.
- 4. Menyajikan, mecoba, dan mengolah dalam ruang lingkiup konkret menguraikan, menggunakan, merangkai, membuat, dan memoldifikasikan. Dan ruang lingkup abstrak seperti membaca, menulis menggambar, mengarang dan menghitung sesuai pelajaran yang dipelajri disekolah.

B. Kompetensi Dasar

- 3.2 menerapkan fungsi struktur teks, unsur kebahassan teks, dan fungsi sosial yang melibatkan tindakan meminta dan memberi informasi terkait pendapat dan pikiran sesuai cara penggunaanya.
- 4.2 menyususn teks interaksi transaksioanl, tulis dan lisan, sedederhana dan pendek,yang melibatkan tindakan meminta dan memberi tawaran, informasi, dan saran dengan memperhatikan fungsi kebahasan teks dan struktur teks yang sesuai dan benar.

C. Indikator

Peserta pendidik diharapkan dapat:

- Mengidentifikasi dan menyebutkan situasi yang memunculkan pernyataan pikiran dan pendapat. Serta menyebutkan penyataan yang dimaksud.
- Bertanya dan mempertanyakan hal yang tidak dikatahui.
- Diberikan situasi pasa siswa untuk menyatakan pikiran dan pendapatnya yang tertulis keduian dibacakan didepan temannya.

D. Tujuan Pembelajaran

- Mampu secara baik memberikan pendapat dalam berbhasa inggris
- Baik dengan mampu memberikan pendapat

E. Sumber Belajar

 Kementrian pendidikan dan kebidayaan. 2014. Buku siswa mata pelajaran bahasa inggris, Jakarta: Kementrian pendidikan dan kebudayaan.

F. Materi Pembelajaran

- Giving opinion
- Sentence structure to express opinions
- The ways to express opinions

G. Metode Pembelajaran

• Discovery learning dan mind mapping

H. Penilaian

Rubric penilaian

I. Tahapan kegiatan pembelajaran

Pertemuan ketiga

No	Kegiatan	Deskripsi kegiatan	Alokasi waktu
1.	Pendahuluan.	 Guru mengucapkan salam kepada siswa Menyakan dan menyapa kabar siswa. Mengecek kehadiran siswa. Guru mengulang materi sebelumnya. Guru menjelaskan tujuan pembelajaran. 	10 menit
2.	Inti	 Sisw mengamati topic permasalahan yang ditulis oleh guru, topic permasalahan terkait stidy. Mengidentifikasi masalah Guru memberikan topic debat yang akan diperdebatkan oleh dua kelompok pro dan komtra. Siswa bekerja sama dengan teman kelompok utnuk memcahkan topic Mengumpulkan data Kesempatan diberikan oleh guru kepada siswa untuk mengeksplor pengetahuan tentang cara untuk menyampaikan pendapat. Siswa bekerja sama dengan teman kelompok untuk memecahkan topic 	70 menit

		permasalahan yang diberikan oleh guru. Pengolahan data • Peserta didik menuliskan hasil pendapat mereka terkait topic permaslahan yang diberikandi atas kertas masing-masing dengan memperhatikan struktur kalimat salam memberikan pendapat. Mengkomunikasikan • Setiap peserta didik mengumpulkan hasil kerja yang dituliskan dikertas selembar mereka kepada guru. Menarik kesimpulan • Siswa diberikan kesempatan untuk bertanya tentang hal yang belum	
		dipahami, atau guru melemparkan beberapa pertanyaan kepada siswa.	
3	Penutup	 Guru dan siswa melakukan refleksi pembelajaran Guru menyampaikan rencana kegiatan pembelajaran pertemuan berikutnya. 	15 menit

RENCANA PELAKSANAAN PEMBELAJARAN (Experiment Class)

Satuan pendidikan : MAS Madani Pao-pao

Mata pelajaran : Bahasa Inggris

Kelas : XI/Ganjil

Materi pokok : agree and disagree

Alokasi waktu : 2JP satu pertemuan

Pertemuan : ke-lima

A. Kompetensi Inti

1. Menghayati serta menghargai ajaran agama yang diyakininya.

- 2. Menghayati serta menghargai sikap disiplin, jujur, bertanggung-jawab, santun, peduli, percaya diri, dalam bersosial sosial dan alam dalam ruang lingkup keberadaanya serta pergaulannya.
- 3. Memahami pengetahuan factual, presedural, dan konseptual, menurut keinginan tahuan tentang tecknologi, pengetahuan, budaya, seni terkait kejadian dan fenomena yang nampak pada mata.
- 4. Menyajikan, mecoba, dan mengolah dalam ruang lingkiup konkret menguraikan, menggunakan, merangkai, membuat, dan memoldifikasikan. Dan ruang lingkup abstrak seperti membaca, menulis menggambar, mengarang dan menghitung sesuai pelajaran yang dipelajri disekolah.

B. Kompetensi Dasar

- 3.2 menerapkan fungsi struktur teks, unsur kebahassan teks, dan fungsi sosial yang melibatkan tindakan meminta dan memberi informasi terkait pendapat dan pikiran sesuai cara penggunaanya.
- 4.2 menyususn teks interaksi transaksioanl, tulis dan lisan, sedederhana dan pendek,yang melibatkan tindakan meminta dan memberi tawaran, informasi, dan saran dengan memperhatikan fungsi kebahasan teks dan struktur teks yang sesuai dan benar.

C. Indikator

Peserta pendidik diharapkan dapat:

 Mengidentifikasi dan menyebutkan situasi yang memunculkan pernyataan pikiran dan pendapat. Serta menyebutkan penyataan yang dimaksud.

- Bertanya dan mempertanyakan hal yang tidak dikatahui.
- Diberikan situasi pasa siswa untuk menyatakan pikiran dan pendapatnya yang tertulis keduian dibacakan didepan temannya.

D. Tujuan Pembelajaran

- Mampu secara baik memberikan pendapat dalam berbhasa inggris
- Baik dengan mampu memberikan pendapat

E. Sumber Belajar

 Kementrian pendidikan dan kebidayaan. 2014. Buku siswa mata pelajaran bahasa inggris, Jakarta: Kementrian pendidikan dan kebudayaan.

F. Materi Pembelajaran

- Agree and disagree
- Word power

G. Metode Pembelajaran

• Problem based learning dan mind mapping

H. Penilaian

• Rubric penilaian

I. Tahapan kegiatan pembelajaran

Pertemuan ke-lima

No	Kegiatan	Deskripsi kegiatan	Alokasi waktu
1.	Pendahuluan.	Guru mengucapkan salam kepada siswaMenyakan dan menyapa kabar siswa.	10 menit
		Mengecek kehadiran siswa.Guru mengulang materi sebelumnya.	

		Guru menjelaskan tujuan pembelajaran.	
2.	Inti	Menyimak	70 menit
		Siswa didik diberi motivassi untuk memberikan fokus pada agree and disagree.	
		Guru mempersiapkan materi agree and disagree	
		Guru memberikan penjelasan kepada peserta didik mengenai pengertian dan contoh dari agree dan disagree dalam	
		bahasa inggris juga penggunaanya	
		dalam keseharian.	
		Menarik kesimpulan	
		Siswa diberikan kesempatan untuk	
		bertanya tentang hal yang belum	
		dipahami, atau guru melemparkan	
	D (beberapa pertanyaan kepada siswa.	15
3	Penutup	Guru dan siswa melakukan refleksi	15 menit
		pembelajaran	
		Guru menyampaikan rencana kegiatan pembelajaran pertemuan berikutnya	
		pembelajaran pertemuan berikutnya.	

RENCANA PELAKSANAAN PEMBELAJARAN (Experiment Class)

Satuan pendidikan : MAS Madani Pao-pao

Mata pelajaran : Bahasa Inggris

Kelas : XI/Ganjil

Materi pokok : agree and disagree

Alokasi waktu : 2JP satu pertemuan

Pertemuan : ke-enam

A. Kompetensi Inti

1. Menghayati serta menghargai ajaran agama yang diyakininya.

- 2. Menghayati serta menghargai sikap disiplin, jujur, bertanggung-jawab, santun, peduli, percaya diri, dalam bersosial sosial dan alam dalam ruang lingkup keberadaanya serta pergaulannya.
- 3. Memahami pengetahuan factual, presedural, dan konseptual, menurut keinginan tahuan tentang tecknologi, pengetahuan, budaya, seni terkait kejadian dan fenomena yang nampak pada mata.
- 4. Menyajikan, mecoba, dan mengolah dalam ruang lingkiup konkret menguraikan, menggunakan, merangkai, membuat, dan memoldifikasikan. Dan ruang lingkup abstrak seperti membaca, menulis menggambar, mengarang dan menghitung sesuai pelajaran yang dipelajri disekolah.

B. Kompetensi Dasar

- 3.2 menerapkan fungsi struktur teks, unsur kebahassan teks, dan fungsi sosial yang melibatkan tindakan meminta dan memberi informasi terkait pendapat dan pikiran sesuai cara penggunaanya.
- 4.2 menyususn teks interaksi transaksioanl, tulis dan lisan, sedederhana dan pendek,yang melibatkan tindakan meminta dan memberi tawaran, informasi, dan saran dengan memperhatikan fungsi kebahasan teks dan struktur teks yang sesuai dan benar.

C. Indikator

Peserta pendidik diharapkan dapat:

- Mengidentifikasi dan menyebutkan situasi yang memunculkan pernyataan pikiran dan pendapat. Serta menyebutkan penyataan yang dimaksud.
- Bertanya dan mempertanyakan hal yang tidak dikatahui.
- Diberikan situasi pasa siswa untuk menyatakan pikiran dan pendapatnya yang tertulis keduian dibacakan didepan temannya.

D. Tujuan Pembelajaran

- Mampu secara baik memberikan pendapat dalam berbhasa inggris
- Baik dengan mampu memberikan pendapat

E. Sumber Belajar

• Kementrian pendidikan dan kebidayaan. 2014. Buku siswa mata pelajaran bahasa inggris, Jakarta: Kementrian pendidikan dan kebudayaan.

F. Materi Pembelajaran

- Agree and disagree
- Word power

G. Metode Pembelajaran

• Problem based learning dan mind mapping

H. Penilaian

• Rubric penilaian

I. Tahapan kegiatan pembelajaran

Pertemuan ke-enam

No	Kegiatan	Deskripsi kegiatan	Alokasi waktu
1.	Pendahuluan.	 Guru mengucapkan salam kepada siswa Menyakan dan menyapa kabar siswa. Mengecek kehadiran siswa. Guru mengulang materi sebelumnya. Guru menjelaskan tujuan pembelajaran. 	10 menit
2.	Inti	 Siswa didik diberi motivassi untuk memberikan fokus pada agree and disagree. Guru mempersiapkan materi agree and disagree Mengidentifikasi masalah Guru memberikan materi tentang agree and disagree tentang using mobile phone in the school. Kesempatan diberikian oleh guru kepada siswa untuk mengidentfikasi sebnayak mungkin pertanyaan yang berkaitan dengan masalah yang diberikan.dan di jelaskan menggunakan mind mapping. Mengumpulkan data Kesempatan diberikan oleh guru kepada siswa untuk mengeksplor 	70 menit

		pengetahuan tentang cara untuk menyampaikan pendapat.			
		Pengolahan data			
		 Peserta didik menuliskan hasil pendapat mereka terkait topic permaslahan yang 			
		diberikandi atas kertas masing-masing			
		dengan memperhatikan struktur kalimat			
		salam memberikan pendapat.			
		Mengkomunikasikan			
		Setiap peserta didik mengumpulkan			
		hasil kerja yang dituliskan dikertas			
		selembar mereka kepada guru.			
		Menarik kesimpulan			
		 Siswa diberikan kesempatan untuk 			
		bertanya tentang hal yang belum			
		dipahami, atau guru melemparkan			
		beberapa pertanyaan kepada siswa.			
3	Penutup	Guru dan siswa melakukan refleksi	15 menit		
		pembelajaran			
	pembelajaran pertemuan berikutnya.				

Appendix 2

The Raw Score of the Students' Pretest and Posttest

in Experimental Class

INITIALS	PRE TEST		POST TEST	
INITIALS	X1	X1 ²	X2	$X2^2$
NA	60	3600	90	8100
AA	55	3025	55	3025
AK	65	4225	75	5625
R	60	3600	85	7225
M	55	3025	60	3600
F	60	3600	65	4225
ВН	60	3600	50	2500
NA	65	4225	70	4900
M	45	2025	65	4225
AS	40	1600	80	6400
DC	55	3025	75	5625
RA	70	4900	85	7225
AR	45	2025	60	3600
MR	55	3025	65	4225
MA	65	4225	70	4900
JUMLAH	855	49725	1050	75400

The Mean Score of Experimental Class and Control Class

A. Experimental Class

1. Pretest 2. Posttest

$$\overline{X}_1 = \frac{\Sigma X}{N}$$

$$\overline{\overline{X}}_1 = \frac{\Sigma X}{N}$$

$$\overline{\overline{X}}_1 = \frac{790}{15}$$

$$\overline{\overline{X}}_1 = \frac{1050}{15}$$

$$\overline{\overline{X}}_1 = 52.5$$

$$\overline{\mathbf{X}}_1 = 70$$

B. Control Class

1. Pretest

$$\overline{\overline{X}}_2 = \frac{\Sigma X}{N}$$

$$\overline{\overline{X}}_2 = \frac{\Sigma X}{N}$$

$$\overline{X}_2 = \frac{755}{15}$$

$$\overline{X}_2 = \frac{855}{15}$$

$$\overline{\overline{X}}_2 = 50.3$$

$$\overline{\overline{X}}_2 = 57$$

Appendix 4

Standard Deviation of Experimental Class and Controlled Class

A. Experimental Class

1. Pretest

$$SD = \sqrt{\frac{SS_1}{n-1}}$$

Where:
$$SS_1 = \sum X_1^2 - \frac{(\sum X_1)^2}{n}$$

$$SS_1 = 49725 - \frac{(855)^2}{15}$$

$$SS_1 = 49725 - \frac{731025}{15}$$

$$SS_1 = 49725 - 48753$$

$$SS_1 = 972$$

$$SD = \sqrt{\frac{SS_1}{n-1}}$$

$$SD = \sqrt{\frac{972}{15 - 1}}$$

$$SD = \sqrt{\frac{972}{14}}$$

$$SD = \sqrt{69.42}$$

$$SD = 8.3$$

2. Posttest

$$SD = \sqrt{\frac{SS_1}{n-1}}$$

Where:
$$SS_1 = \sum X_1^2 - \frac{(\sum X_1)^2}{n}$$

$$SS_1 = 75400 - \frac{(1050)^2}{15}$$

$$SS_1 = 75400 - \frac{1102500}{15}$$

$$SS_1 = 75400 - 73500$$

$$SS_1 = 2400$$

$$SD = \sqrt{\frac{SS_1}{n-1}}$$

$$SD = \sqrt{\frac{2400}{15 - 1}}$$

$$SD = \sqrt{\frac{2400}{14}}$$

$$SD = \sqrt{171.4}$$

$$SD = 13.1$$

B. Control Class

1. Pretest

$$SD = \sqrt{\frac{SS_2}{n-1}}$$

Where:
$$SS_2 = \Sigma X_1^2 - \frac{(\Sigma X_1)^2}{n}$$

$$SS_2 = 39675 - \frac{(755)^2}{15}$$

$$SS_2 = 39675 - \frac{570025}{15}$$

$$SS_2 = 39675 - 38001$$

$$SS_2 = 1675$$

$$SD = \sqrt{\frac{SS_2}{n-1}}$$

$$SD = \sqrt{\frac{1675}{15 - 1}}$$

$$SD = \sqrt{\frac{1675}{14}}$$

$$SD = \sqrt{116.64}$$

$$SD = 10.8$$

2. Posttest

$$SD = \sqrt{\frac{SS_2}{n-1}}$$

Where:
$$SS_2 = \sum X_l^2 - \frac{\left(\sum X_l\right)^2}{n}$$

$$SS_2 = 743050 - \frac{(790)^2}{15}$$

$$SS_2 = 45050 - \frac{624100}{15}$$

$$SS_2 = 43050 - 41606$$

$$SS_2=1444$$

$$SD = \sqrt{\frac{SS_2}{n-1}}$$

$$SD = \sqrt{\frac{1444}{15-1}}$$

$$SD = \sqrt{\frac{1444}{14}}$$

$$SD = \sqrt{103.14}$$

$$SD = 10.15$$

The Significance Different

$$\overline{X}_1 = 90.66$$
 $SS_1 = 393.333$

$$\overline{X}_2 = 70.66$$
 $SS_2 = 3143.34$

1. t-Test

$$t = \frac{\overline{X}_1 - \overline{X}_2}{\sqrt{\left(\frac{SS_1 + SS_2}{n_1 + n_2 - 2}\right)\left(\frac{1}{n_1} + \frac{1}{n_2}\right)}}$$

$$t = \frac{70 - 57}{\sqrt{\left(\frac{972 + 24000}{15 + 15 - 2}\right)\left(\frac{1}{15} + \frac{1}{15}\right)}}$$

$$t = \frac{13}{\sqrt{\left(\frac{3372}{28}\right)\left(\frac{2}{15}\right)}}$$

$$t = \frac{13}{\sqrt{(187.33)(0.13)}}$$

$$t = \frac{13}{\sqrt{24.35}}$$

$$t = \frac{13}{4.93}$$

 $t_{\text{Hitung}} = 4.05$

2. t-Table

For level of significance (D) = 0.05

Degree of freedom (df) =
$$(N_1 + N_2)-2 = (15 + 15) - 2 = 28$$

$$t - Table = 1.70$$

.

Appendix 6

Pre-Test

- "Students choose one topic then speak for at least 60 seconds:
- 1. Describing a daily routine suggesting a gift and supporting one's choice
- 2. Recommending a place to visit and supporting one's choice
- 3. Describing a favorite movie and supporting one's choice
- 4. Describing an important news event
- 5. Giving an opinion about animals in the zoo"

(Adopted from: Brown, 2003)

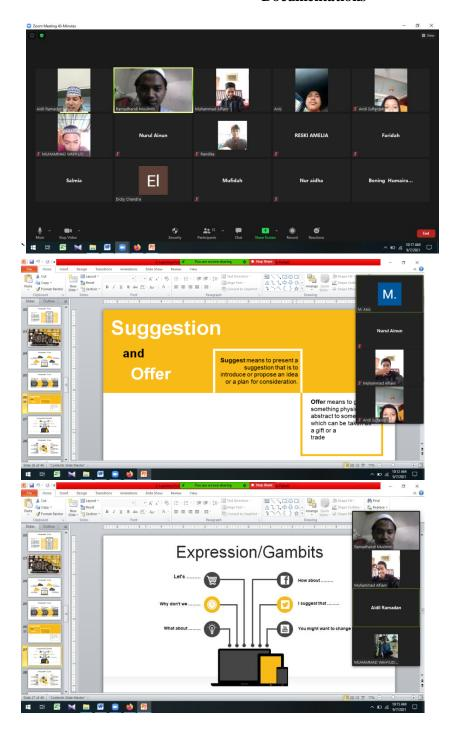
Post-Test

- "Students choose one topic then speak for at least 60 seconds by using mind mapping:
- 1. Describing a daily routine suggesting a gift and supporting one's choice
- 2. Recommending a place to visit and supporting one's choice
- 3. Describing a favorite movie and supporting one's choice
- 4. Describing an important news event
- 5. Giving an opinion about animals in the zoo"

(Adopted from: Brown, 2003)

Appendix 7

Documentations



.





