STUDENTS' PERCEPTIONS OF BLENDED LEARNING IMPLEMENTATION USING GOOGLE CLASSROOM IN THE ENGLISH LANGUAGE TEACHING FOR THE SECOND GRADE OF SMA NEGERI 1 BULUKUMBA



A THESIS UNIVERSITAS ISLAM NEGERI

Submitted in Partial Fulfillment of Requirements for the Degree of Sarjana Pendidikan (S.Pd) of English Education Department Tarbiyah and Teacher Training Faculty

Alauddin State Islamic University

of Makassar

By:

ALDHYANSAH. S

Reg. Number: 20400116103

ENGLISH EDUCATION DEPARTMENT TARBIYAH AND TEACHER TRAINING FACULTY ALAUDDIN STATE ISLAMIC UNIVERSITY OF MAKASSAR 2023

PERNYATAAN KEASLIAN SKRIPSI

Mahasiswa yang bertanda tangan di bawah ini:

Nama : Aldhyansah. S

NIM : 20400116103

Tempat/Tgl. Lahir : Bulukumba, 8 April 1998

Jurusan : Pendidikan Bahasa Inggris

Fakultas : Tarbiyah dan Keguruan

Alamat : Jl. Mon. Emmy Saelan III, Komp. Agraria Blok B4

Judul : Students' Perceptions of Blended Learning

Implementation Using Google Classroom in the

English Language Teaching for the Second Grade

of SMA Negeri 1 Bulukumba

menyatakan dengan sesungguhnya dan penuh kesadaran bahwa skripsi ini benar adalah hasil karya sendiri. Jika di kemudian hari terbukti bahwa ia **UNIVERSITAS ISLAM NEGERI** merupakan duplikat, tiruan, plagiat atau dibuat oleh orang lain sebagian atau seluruhnya, maka skripsi dan gelar yang diperoleh karenanya batal demi hukum.

MAKASSAR

Gowa, 15 Maret 2023

Penyusun,

Aldhyansah. S

PERSETUJUAN PEMBIMBING

Pembimbing penulisan skripsi saudara Aldhyansah. S, NIM: 20400116103, mahasiswa Jurusan Pendidikan Bahasa Inggris pada Fakultas Tarbiyah dan Keguruan, UIN Alauddin Makassar, setelah meneliti dan mengoreksi secara seksama skripsi yang bersangkutan dengan judul "Students' Perceptions of Blended Learning Implementation Using Google Classroom in the English Language Teaching for the Second Grade of SMA Negeri 1 Bulukumba" memandang bahwa skripsi tersebut telah memenuhi syarat-syarat ilmiah dan dapat disetujui untuk diajukan pada Ujian Munaqasyah.

Samata-Gowa, 14 Februari 2023

Pembimbing I,

Dr. H. Abdu Muis Said, M.Ed. TESOL.

NIP. 19651231 1990031 024

Pembimbing II,

Muthi'ah, M.Pd

NIP. 19870816 201903 2 011

PENGESAHAN SKRIPSI

Skripsi berjudul, "Students' Perceptions of Blended Learning Implementation Using Google Classroom in the English Language Teaching for the Second Grade of SMA Negeri 1 Bulukumba.", yang disusun oleh Aldhyansah. S, NIM: 20400116103, mahasiswa Jurusan/Prodi Pendidikan Bahasa Inggris, Fakultas Tarbiyah dan Keguruan, UIN Alauddin Makassar, telah diuji dan dipertahankan dalam sidang Skripsi/Munaqasyah yang diselenggarakan pada hari Kamis, tanggal 16 Maret 2023 M, bertepatan dengan 23 Syakban 1444 H, dinyatakan telah dapat diterima sebagai salah satu syarat untuk memperoleh gelar sarjana dalam Ilmu Tarbiyah dan Keguruan, Jurusan/Prodi Pendidikan Bahasa Inggris dengan beberapa perbaikan.

Samata-Gowa,

16 Maret 2023 M 23 Syakban 1444 H.

DEWAN PENGUJI: Nomor SK1398 Tahun 2023

Ketua

: Prof. Dra. St. Azisah, M.Ed.St., Ph.d.

Sekretaris

: Dr. Sitti Nurpahmi, S.Pd., M.Pd.

Munaqisy I

: Dr. Hj. Mardiana, M.Hum.

Munagisy II

: Dr. Serliah Nur, S.Pd., M.Hum., M.Ed.

Pembimbing I: Dr. H. Abdul Muis Said, M.Ed. TESOL.

Pembimbing II: Muthi'ah, M.Pd.

Fakultas Tarbiyah dan Keguruan

Un Alauddin Makassar,

AMAPON. Dr. H. Marjuni, S.Ag., M.Pd.I.

NIP 197810112005011006

ACKNOWLEDGMENTS



AlhamdulillahiRobbil'Alamin Praise be to Allah Subhanahu Wa Ta'ala the Almighty God, the most Merciful, and most Beneficent, for His blessing, the writer with His mercy and guidance can finish this thesis. Salawat and Salam to our prophet Muhammad Shalallahu Alaihi Wassalam, who has guided us from the darkness to the lightness. This thesis entitled "Students' Perceptions of Blended Learning Implementation Using Google Classroom in the English Language Teaching for the Second Grade of SMA Negeri 1 Bulukumba" is submitted as a compulsory fulfillment of the requirements for the S1 degree in English study program at Tarbiyah and Teaching Training Faculty, Alauddin State Islamic University of Makassar. Without help support, and encouragement from several people and institutions, this thesis would never come into existence. Therefore, the researcher would sincerely thank:

1. The resercher's beloved mother Nursyamsi S.Ag and his beloved father Sahrun S.Ag, who always send prayers and support, there is no words that can describe the deepest gratitude for everything they have done for the

UNIVERSITAS ISLAM NEGERI

success and completion of this research.

- Prof. Hamdan Juhannis M.A., Ph.D. the Rector of Alauddin State Islamic University of Makassar.
- 3. Dr. H. A. Marjuni S.Ag., M.Pd.I. The Dean of Tarbiyah and Teaching Training Faculty of Alauddin State Islamic University of Makassar.

- Prof. Dra. Hj. St. Azisah M. Ed.St., Ph.D. The Head of English Education
 Department, Tarbiyah and Teaching Training Faculty of Alauddin State
 Islamic University of Makassar.
- Dr. St. Nurpahmi S.Pd., M.Pd. The Secretary of English Education
 Department, Tarbiyah and Teaching Training Faculty of Alauddin State
 Islamic University of Makassar.
- 6. Dr. H. Abd Muis Said, M.Ed., M. TESOL. The first consultant of the researcher, who has always gives suggestions and patiently guided and directed the writer until the completion of this thesis
- 7. Muthi'ah, M.Pd. the second consultant of the researcher, who has always given support and provided convenience for the completion of this thesis.
- 8. Dr. Hj. Mardiana, M.Hum, the first Examiner of the researcher who has gives some criticism and give advice in revising this thesis.
- 9. Dr. Serliah Nur, S.Pd., M.Hum., M.Ed, the second Examiner of the researcher who has gives criticism and suggestions for revising this thesis.
- 10. The most thanks to all lecturers in the English Education Department and all the staff of Tarbiyah and Teaching Training Faculty who have always helped and supported in term of academic matters.
- 11. The Headmaster of SMA Negeri 1 Bulukumba Drs. Rusli Umar, who has permitted the Researcher to conduct the research in the School.
- 12. All teachers of SMA Negeri 1 Bulukumba especially the English teacher, Drs. H. Muhammad Umar, who has helped and guided the researcher to complete this research.

13. All students of SMA Negeri 1 Bulukumba, especially the second grade students of SMA Negeri 1 Bulukumba who have participated as the research sample in the process of taking data for this research.

14. The last, the researcher would like to say thanks to all of beloved friends of the English Education Department batch 2016 especially Muh. Najamuddin MR, Ucok Fardianur, Achmad Fahrizal, Yudistira, Saddang Husein, and Herdyan Pratama who have always given supports and prayers for his success.

The researcher realizes that the thesis is still far from perfect. Hence, the researcher truthfully welcomes criticism and suggestion from the readers to enhance the quality of this thesis. Furthermore, the researcher hopes that this thesis will be useful to the readers. *Aamiin Yaa Rabbal 'Alamiin*.

UNIVERSITAS ISLAM NEGER | 15 Maret 2023
The Researcher,

 $\mathsf{M} \mathsf{A} \mathsf{K} \mathsf{A} \mathsf{S} \mathsf{S}$

Aldhyansah. S NIM. 20400116103

TABLE OF CONTENT

STUDENTS' PERCEPTIONS OF BLENDED LEARNING IMPLEMEN USING GOOGLE CLASSROOM IN THE ENGLISH LANGUAGE TEAC	
FOR THE SECOND GRADE OF SMA NEGERI 1 BULUKUMBA.	
PERNYATAAN KEASLIAN SKRIPSI	ii
PERSETUJUAN PEMBIMBING	iii
PENGESAHAN SKRIPSI	iv
TABLE OF CONTENT	viii
LIST OF TABLES	
LIST OF CHARTS	xii
ABSTRACT	xiii
CHAPTER I	1
A. Background	1
B. Research Question	4
C. Research Objectives	4
D. Significance of Research	5
E. Scope of Research	5
F. Operational Definition of Terms	6
1. English Language Teaching (ELT)	6
2. Blended Learning	
3. Google Classroom	
4. Perception A K A S S A R CHAPTER II	0
A. Some Previous Research Findings B. Some Pertinent Ideas	
English Language Teaching	
2. Blended Learning	
3. Google Classroom	
4. Perception	
C. Conceptual Framework	
VIIALIUN III	

A. Research Method	38
B. Research Setting	38
C. Research Subject	39
1. Population	40
2. Sample	41
D. Research Instrument	42
E. Data Collection Procedure	43
F. Data Analysis Technique	43
CHAPTER IV	
A. Findings	47
1. The Result of Respondent Personal Information	
2. Frequency of the Internet Access	48
3. Finding of each part from the questionnaire	
4. Finding of the Students' Perception toward the implementation of	
Blended Learning Using Google Classroom	62
B. Discussion	
CHAPTER V	68
A. Conclusion	68
B. Suggestion	68
BIBLIOGRAPHY UNIVERSITAS ISLAM NEGERI	70
APPENDICES	74
APPENDIX A	75
ADDENINIV D	
APPENDIX C M A K A S S A R	82
APPENDIX D	84
APPENDIX E	86
APPENDIX F	88
APPENDIX G	90
APPENDIX H	
APPENDIX I	
APPENDIX I	97

LIST OF TABLES

Table 3 1 Details of the research population of second-grade students at SMA
Negeri 1 Bulukumba
Table 3 2 Details of the research sample of second-grade students at SMA
Negeri 1 Bulukumba
Table 3 3 The Gradation of Likert Scale
Table 3 4 Frequencies and criteria of students' responses about the
Implementation of Blended Learning (Nazir 2005)
Table 4 1 Categories of Students' Response about "Ease of Access" to the
Implementation of Blended Learning Using Google Classroom
51
Table 4 2 Frequency and Criteria of Students' Response about "Ease of
Access" to the Implementation of Blended Learning Using Google Classroom
Table 4 3 Categories of Students' Response about "Perceived Usefullness" to
the Implementation of Blended Learning Using Google Classroom54
Table 4 4 Frequency and Criteria of Students' Response about "Perceived
Usefullness" to the Implementation of Blended Learning Using Google
ClassroomUNIVERSITAS ISLAM NEGERI
Table 4 5 Categories of Students' Response about "Communication and
Interaction" to the Implementation of Blended Learning Using Google
Classroom
Table 4 6 Frequency and Criteria of Students' Response about
"Communication and Interaction" to the Implementation of Blended
Learning Using Google Classroom
Table 47 Categories of Students' Response about "Students Satisfaction" to
the Implementation of Blended Learning Using Google Classroom61
Table 4 8 Frequency and Criteria of Students' Response about "Students
Satisfaction" to the Implementation of Blended Learning Using Google
Classroom

Table 4 9 Frequency and Criteria of Students' Perception toward the	
Implementation of Blended Learning Using Google Classroom	63



LIST OF CHARTS

Chart 4 1 Result of Respondent Personal Information	
Chart 4 4 Finding of Perceived Usefullness	



ABSTRACT

Name : Aldhyansah. S Reg. Number : 20400116103

Department : English Education Department

Faculty : Tarbiyah and Teaching Science Faculty

Title : Students' Perceptions of Blended Learning Implementation

Using Google Classroom in the English Language Teaching

for the Second Grade of SMA Negeri 1 Bulukumba.

Consultant I : Dr. H. Abd Muis Said, M.Ed., M.TESOL.

Consultant II : Muthi'ah, M.Pd

In the current era the implementation of internet-based technology in the world of education has been essential. There are many online platforms that can support the face-to-face learning process, one of which is the implementation of Blended Learning using Google Classroom. This study aims to determine students' perceptions toward the implementation of Blended learning using Google Classroom. To determine students' perception, perceptions in this case are divided into three namely positive, neutral and negative perception.

This study employs a quantitative research design, where the instrument is a questionnaire consisting of four parts with a total of 23 statements. The population of this study is 364 and sample is 74 students of the second grade at SMA Negeri 1 Bulukumba. The data is analyzed using frequencies Likert Scale and mean score.

The results of the Likert Scale frequency from this research are Ease of Access 75.76%, Perceived Usefulness 70.2%, Communication and Interaction 64.22% and Students' Satisfaction 66.54%, then the mean score of the four sections shows a percentage of 69.18%. The results shows that the students are in the category of "Agree" to the implementation of Blended Learning using Google Classroom.

From the explanation above, it can be concluded that the students have positive perceptions toward the implementation of Blended Learning using Google Classroom. Besides, this research is expected to provide new information on the implementation of Blended Learning using Google Classroom at the high school level. In addition, the implication of this research can be a guide for English teachers at the school through students' perceptions, so that teachers can help students get their learning process more effective.

CHAPTER I

INTRODUCTION

A. Background

In the current era, the use of technology in education have been essential. Online learning has been implemented massively by utilizing technology to facilitate the students and teachers in the teaching and learning process. Information Communication and Technology (ICT) is not only used in teaching and learning activities, but it has also become an alternative option in helping the effectiveness of the learning process.

In the field of education, Information and Communication Technology (ICT) plays a critical role, ICT is based on technology or advanced computer software that can facilitate the teaching and learning process, allowing it to become an element that completes the teaching and learning process. Information Communication Technology (ICT) innovations are expanding the number of UNIVERSITAS SLAM NEGER practical solutions that can improve educational inputs, learning techniques, and outcomes (Pardede, 2012). ICT teaching and learning can be integrated through two models called E-Learning and Blended Learning. E-Learning is learning that takes place outside of traditional classrooms or face-to-face classes and uses electronic technology to access educational programs. Daryanto in Hidayah (2012) argues that E-learning is a learning system that utilizes electronic media as a tool to assist learning activities. More specifically, Rosenberg in Surjono (2013) defines E-learning as the use of internet technology to distribute learning materials so that students can access them from anywhere.

Blended Learning is described as a combination of digital content and face-to-face information that is cost-effective, time-saving, and adaptable. It means that the students can learn according to their pace and time. Blended Learning has become an alternative in teaching English combined with face-to-face learning in the classroom with the help of virtual learning to assist teachers and students in achieving an optimal teaching and learning process (Shivam & Singh, 2015). It is also in line with Akkoyunlu & Soylu (2008) who stated that Blended Learning supported all the benefits of E-Learning including cost reductions, time efficiency, and location convenience for the learners as well as the essential one-on-one personal understanding and motivation that face to face instructions presents. Moreover, blended learning harmoniously combines the advantages of face-to-face learning with the advantages of online learning to achieve graduate learning outcomes (Darmayasa & Aras, 2019). In addition, Ja'ashan (2015) defines that Blended Learning courses have some face-to-face class meetings, but also have some class sessions that are replaced with online instruction.

Blended Learning implementation has a significant impact on the world of education, and its development has lately accelerated, allowing teachers to simplify the time they spend as learning facilitators while simultaneously enhancing the flexibility and individualization of the student's or students' learning experience. As stated by Sohaya (2020), the development of Blended Learning has become a trend in all educational circles. Blended Learning is generally recognized to be the type of learning to be employed in a typical school of the future.

SMA Negeri 1 Bulukumba is one of the Senior high school in Ujung Bulu. This school is located on Bung Tomo street, No. 28, Terang-Terang sub-district, Ujung Bulu district, South Sulawesi, Indonesia. SMA Negeri 1 Bulukumba has motto "terpuji dalam citra, unggul dalam prestasi" during this pandemic the school implements Blended Learning, Blended Learning is one approach to complete the learning process. During this pandemic, colleges have begun to employ blended learning to achieve an effective teaching and learning process. Google Classroom, Edmodo, Gmail, Zoom, and Lentera are some of the platforms that can be used to incorporate blended learning in the learning process. In this study, the subjects to be researched were using the Google Classroom platform. Based on the results of the researcher's observations, the school has applied Blended Learning in English Language Teaching. The implementation of blended learning at SMA Negeri 1 Bulukumba was never applied before. The school applies face-to-face English learning as well as online learning to facilitate online learning teachers use the Google Classroom application to create an efficient and effective environment in the learning process.

Google Classroom Application was introduced in 2014 from Google Apps which is devoted to the world of education, Google Classroom Apps is considered one of the best platforms out there for enhancing teachers' workflow. It provides a set of powerful features that make it an ideal tool to use with students. Google Classroom Application helps teachers save time, keep classes organized, and improve communication with students. Google Classroom functions as a place for teachers to create and post materials (images, videos, links), invite students, assign

students, give quizzes and manage administrative needs. Google Classroom application is considered the best platform capable of improving the performance of the teacher. Google Classroom provides very useful facilities that can be utilized by students. Google Classroom helps teachers to organize classes, utilize time and improve the quality of communication with students (Latif, 2016).

Based on the results of the previous observation at SMA Negeri 1 Bulukumba, the researcher's found that the learning approach using blended Learning in English Language Teaching was the first time to be applied in the school. Therefore, the researcher wants to investigate the students' perceptions toward the implementation of Blended Learning using Google Classroom in English Language Teaching.

B. Research Question

In line with the background above, the researcher formulates the following research question:

"How do the students perceive the implementation of Blended Learning using Google Classroom?"

C. Research Objectives

Based on the background and problem described above, the objective of the research is to find out the students' perception toward the implementation of Blended Learning using Google Classroom in the English Language Teaching for the Second Grade of SMA Negeri 1 Bulukumba.

D. Significance of Research

The researcher expected that this study will be able to give advantages as follows:

- a. Theoretically, the researcher hopes to give information about students' perceptions of blended learning using Google Classroom in the English Language Teaching for the second grade of SMA Negeri 1 Bulukumba.
- b. Practically, the significance of the research is as follows:
 - a) For the teacher. This research is expected to provide information about how students perceive the implementation of Blended Learning using Google Classroom in teaching English. In addition, this research can also be an evaluation for teachers who will implement Blended Learning using Google Classroom by reviewing the needs of students.
 - b) For researcher. By carrying out this research, researcher will gain new knowledge and experience about students' perception toward the implementation of Blended Learning using Google Classroom in English Language Teaching.
 - c) For the next researchers. This research is expected to provide benefits and provide new information for other researchers about blended learning using Google Classroom in English Language Teaching.

E. Scope of Research

In doing research, it is critical to collect relevant data and to set limits on what will be researched; in this case, the researcher sets limits on students' perception of Blended Learning using Google Classroom in the English Language Teaching at SMA Negeri 1 Bulukumba either it is positive, neutral, or negative perception.

F. Operational Definition of Terms

To avoid misunderstanding between the researcher and the reader, it is important to explain the definition of the key terms used in this study as follows:

1. English Language Teaching (ELT)

English Language Teaching is a practice and theory of learning to teach English for the benefit of people whose first language is not English.

2. Blended Learning

Blended learning is mixed learning in which the teacher uses face-to-face learning as usual, besides that the teacher also optimizes the learning process in an online environment.

3. Google Classroom

Google Classroom is a learning management system (LMS) that aims to simplify creating, distributing, grading, assignments, and engaging students in learning online or remotely. Google Classroom is a free application designed to help teachers and students communicate, collaborate, organize, and manage assignments, go paperless, and much, more.

4. Perception

Perception is a direct response obtained from individuals to find out several things through sensing so that they can conclude various information obtained and then form a mindset towards the phenomena that occur.

CHAPTER II

REVIEW OF RELATED LITERATURE

A. Some Previous Research Findings

Several studies have been conducted about the implementation of Blended Learning in English teaching. The studies was done in different places as well as used different research design and instrument.

The first research was conducted by Megawati (2020). She conducted research entitled "The Students' Perception Toward the Implementation of Blended Learning Method Used by the English Teacher at SMAN 9 Luwu Timur". This research focused on the perception about Blended Learning itself and the benefit of it for the students in English Language Teaching at SMAN 9 Luwu Timur. This research employed a descriptive qualitative research design. 10 students were the sources of data for this study. A questionnaire and interview was utilized to collect data for this study. The purpose of this research is to find out the students' perceptions about blended learning method in English language teaching. From the results of the data analysis, she found that the students give a positive response to the blended learning method with edmodo, blended learning made it easier for the students to collected the assignment and can motivated the students to explore content related. The students also not only used their smartphone for Youtube, Instagram, Facebook, or WhatsApp but also can be tool of learning. the students more economical, because the students did not need to write down their task on the paper.

The second research was conducted by Mariani (2020). She conducted research entitled "Lecturers' and Students' Perception on Blended Learning Model In EFL Class". This research discussed the perceptions of lecturers and students towards blended learning in the English class of the University of Muhammadiyah North Sumatra. This research employed a descriptive qualitative research design. Two lecturers and fifty students were the sources of data for this study. A questionnaire was utilized to collect data for this study. The purpose of this research is to find out the students' and lecturers' perceptions of the blended learning model. From the results of the data analysis, she found that the students give a positive response to the blended learning model, blended learning made it easier for them to learn but they find it difficult to use applications used in online learning. Lecturers also give a positive response to the blended learning model, blended learning made it easier for them to teach but the blended learning model does not foster students" active attitudes and does not increase students' understanding of learning.

The third research was conducted by Sudewi (2020). She conducted research entitled "Learning Experiences Using Blended Learning on EFL Learners at Sulawesi Barat". The focused of this research was on the students learning experiences using blended learning in the English Education Department batch of 2018. This research was conducted using a qualitative research design. The researcher found that 5 learning experiences were faced by all students. The students were more enthusiastic about Blended Learning because it can be done anywhere, it is less embarrassing, it is flexible, it motivates them to be active

learners, and it simplifies and speeds up the process of uninterrupted communication. Furthermore, difficulties/challenges that were faced by all subjects using the method were network connection. The portion of independent learning using the web has the same composition as the face-to-face process. Blended learning is mainly focused on students. Students must be independent at a certain time and responsible for their learning experience.

The fourth research was conducted by Talis (2018). She conducted research entitled The Students' Perception Toward Implementing Blended Learning Method In English Language Teaching (ELT) at The 5th Semester Students Of English Education Department. The purpose of this research is to find out the students' perception toward implementing the Blended learning method in English Language Teaching (ELT) at fifth-semester students English Department Makassar Muhammadiyah University. This research applied the descriptive qualitative research design for the data collection by using the close-ended questionnaire consisting of 15 statements, an open-ended questionnaire consisting of 5 numbers, and 5 numbers for lecturer interview. The data was taken from 35 students in a class by using the purposive sampling technique. She found that the result of this research was of this study gave their positive perception toward the implementing Blended Learning method in ELT. The positive judgment from the respondents came from their experience in learning by receiving the Blended Learning method. It can be seen from the students' questionnaire, their agreement was showed that they enjoy learning when the lecturer implemented the Blended Learning method. Besides that, the benefit of the Blended Learning method for

the students made them more interested in learning. It also can be seen from the students' questionnaire that they got some benefits from the method, one of them was the students become more active and responsible for learning.

Based on the previous studies above, there is a similarity between this research with the previous research that is attempted to find out the students' perception and learning experience by using the blended learning method. However, this research would only focus to explore the students' perception of the Blended Learning using Google Classroom at senior high school. The researcher made it as a guideline in arranging research about Students Perception Towards Implementing Blended Learning using Google Classroom. The difference between this research and the previous studies, this research gave an information about Frequency of the Internet Access from the students. This research also focus on four indicator namely Ease of Access, Perceived Usefulness, Communication and Interaction and Students' Satisfaction to find out the students' perception. This research is also expected to provide new information to teacher regarding blended learning using google classroom where the implementation of blended learning in learning can be a good option to use even after the Covid-19 pandemic has passed by reviewing the needs of students in the English learning process, this implementation also can not only be applied in English subjects only but can also be applied to all subjects at the high school level. In addition, this research also provides new information on blended learning using the Google Classroom Application platform.

B. Some Pertinent Ideas

1. English Language Teaching

Learning is the process of gaining knowledge about a subject or skill through study, experience, or instruction about learning (Brown, 2012). Brown (2012) also states that teaching is the process of guiding and facilitating learning, teaching also enables the learners to learn and sets the condition for learning. It implies that teaching cannot be separated from learning. The teacher's understanding of what learning is will determine his or her understanding of what teaching is.

Teachers understanding of how students learn will determine the teacher's philosophy of education, teaching style, approaches, methods, and the technique that are used in the classroom. Richards in Talis (2018) says that language teaching is hence a complex issue, encompassing socio-cultural linguistic, psycholinguistics, as well as curricula and instructional dimensions.

Alcina (2011) states that the subject design it is planning, describing, and assimilation to become a unified whole of all educational processes which consist of objectives, contents, methodology, resources, and assessment:

a. Objectives M A K A S S A R

These are the results they expect to get with their teaching activity. They provide criteria to select the teaching methods, the students learning activities, and the performance assessment systems.

b. Contents

These include what to teach. It consists of narrowing down the learning area and grouping the curriculum aspects into insignificant entities.

c. Methodology

It includes the training strategies and the resources that will be used to carry out the teaching-learning process. We must take into account the number of students and their maturity level, the length of the subject and the planned activities, as well as other factors related to the infrastructure and the institutional context.

d. Assessment

It refers to how the teaching-learning process is controlled and students learning results are measured.

Zulfa & Hastuti (2017) said some of the preparation is the necessity to implement blended learning in English Language Teaching, which are:

a. Planning

The first step to implement blended learning is to consider the situations consisting of the curriculum used and how course design guidelines. Next, the aims of conducting the course and learning objective need to be figured out. Further, what must consider are course-level and who our students are, such as year of study (first-year students or later year students, class numbers (large or small class), students type (international, low socioeconomic background, students with disabilities, or mature age students)

b. Designing and developing

In this step, we must consider course learning objectives, decide the purposeful activities, the timing of tutorial, and the content, of course, must be connected to the lecture/module/topic progression. Students' resources, assessment, and management are also considered in developing this course.

c. Implementing

Learning English for Secondary Education is structured to improve language skills. The presentation is by using a text-based learning approach, both oral and written, by placing English as a tool for communication. Understanding of the types, rules, and context of a text is emphasized so that it makes it easier for students to grasp the explicit and implied meanings in a text as well as to present ideas in text form that is easy to understand the meaning its content and appreciate the beauty of the choice of words.

As part of the 2013 Curriculum which emphasizes the importance of a balance of attitude, knowledge, and skill competencies, English language skills in secondary education are required to be formed through continuous learning starting with increasing competence in knowledge about the type, rules, and context of a text, followed by skill competence in presenting a written and spoken text. both planned and spontaneous with proper pronunciation and intonation, and lead to the formation of an attitude of language politeness and an attitude of appreciating the beauty of language (Bashir, 2014).

In implementing Blended Learning, we must consider designing formal courses including purpose, expectation (by using consistent and transparent communication to help students understand the blended learning process), guidelines, community (to influence students' motivation and engagement),

supporting and sustaining students learning, and evaluation (teacher, self or peer evaluation).

2. Blended Learning

1. Concept of Blended Learning

Blended consists of two words, according to Oxford Dictionary *blended* is a *(mix)* and *Learning* is *a (studying)*. Hassan Ja'ashan (2015) defines Blended learning as an education program formal or informal that combines online digital media with traditional classroom methods. Blended learning courses have some face-to-face class meetings, but also have some class sessions that are replaced with online instruction.

Blended learning is also a combination of face-to-face teaching and online teaching, but more than that as an element of social interaction (Wijoyo, 2020). Semler in Wijoyo (2020) "Blended learning combines the best aspects of online learning, structured face-to-face activities, and real-world practice. Online learning systems, classroom training, and on-the-job experience have major drawbacks by themselves. The blended learning approach uses the strengths of each to counter the others' weaknesses." Moreover, Melbourne in Talis (2018) defines Blended learning that combining teaching and learning methods from both face-to-face, mobile, and online learning and that includes elements of both synchronous and asynchronous online learning options.

Blended learning harmoniously combines the advantages of face-to-face learning with the advantages of online learning to achieve graduate learning outcomes (Darmayasa & Aras, 2019). In blended learning, students not only get a

learning experience when accompanied by a lecturer in class or outside the classroom but they also get a wider learning experience independently. According to Handoko & Waskito (2018) Blended learning can be defined as a learning model that combines traditional (face-to-face) learning models with online learning models (e-learning).

Blended learning allows teachers or lecturers to provide a more comprehensive learning experience to students. They can combine face-to-face learning models with online learning. Blended learning combines face-to-face learning in the classroom and online learning to increase active independent learning by students and reduce the amount of face-to-face time in class (Nasution et al., 2019). It should be understood that there is a difference between blended learning and hybrid learning. According to Hediansah & Surjono (2020) hybrid learning is a learning method that combines two or more methods and approaches in learning to achieve the objectives of the learning process while blended learning is a combination of face-to-face and online teaching, but more than that as an element of social interaction.

2. Characteristics of Blended Learning

Based on the elements in blended learning, the learning theory that underlies the blended learning model is constructivism learning theory or individual learning (Nasution et al., 2019). The characteristics of constructivism learning theory (individual learning) for blended learning according to Hasibuan in Nasution et al (2019) are as follows:

a. Active learners.

- b. Learners construct their knowledge.
- c. Subjective, dynamic, and expanding.
- d. Processing and understanding of information.
- e. Learners have their learning.

In addition to the list above, the specific characteristics of Blended Learning, according to Nasution et al (2019) are:

- a. Learning activities are separated from the process of learning activities.
- b. During the learning process, students as learners and teachers as educators are separated by place, geographical distance, and time or a combination of all that has been mentioned.
- c. Because students and teachers are separated during learning, communication between the two is assisted by learning media, both print media (teaching materials in the form of modules) and electronic media (CD-ROM, VCD), telephone, radio, video, television, and computers.
- d. Services are provided both for students and for teachers, such as resource learning centers or learning resource centers, teaching materials, learning infrastructure. So both students and teachers do not have to work on their own needs in the teaching and learning process.
- e. Communication between students and teachers can be done either through one-way or two-way communication, for example, two-way communication these are: (teleconferencing, video conferencing, etc.).
- f. The teaching and learning process in distance education is still possible by conducting face-to-face meetings, although it is not a must.

- g. During learning activities, students are more likely to form study groups, although his not appropriate and is not mandatory.
- Because of the things mentioned above, the role of the teachers is more as
 a facilitator and students act as participants.

Beside the characteristic of Blended Learning, blended learning is also needed when:

- a. The teaching and learning process is not only face-to-face but increases learning time by utilizing virtual world technology.
- b. Simplify and speed up the process of non-stop communication between teachers and students.
- c. Students and teachers can be positioned as learning parties.
- d. Helping the process of accelerating teaching.

3. The Procedure of Blended Learning

Nasution (2019) in her books defined that Blended learning can be used for face-to-face and online learning (online), model that can be used for distance learning is blended model learning. The blended learning model is a combination of several learning approaches namely conventional learning in the form of face-to-face and Internet-based E-Learning (Nasution et al., 2019:40). According to Brooke as cited in Dewi et al (2019), the model that is often used in blended learning is the rotation model. This approach involves student learning in several activities or different learning centers, including whole group instruction, small group instruction, peer-to-peer activities, assignments, and individual works on your computer or tablet.

One of the rotation models is the flipped classroom. learning strategy with the flipped classroom model, students individually access learning materials online which are instructed by the teacher outside of class time. Students prepare learning materials in advance before attending the teacher's schedule face-to-face. Face-to-face activities in class are used to assess individual student understanding with interactions between teachers and students. can be done one-on-one, small group, or large group in one learning group. the target of flipped classroom learning is to assist students in deepening their understanding of the subject matter instructed by the teacher.

Furthermore, Carman (2004) describes five main keys in the process of blended learning, namely:

a. Live Events

Synchronous direct or face-to-face learning in same time and place or same time but different place.

b. Self-Paced Learning

Which combines with independent learning (self-paced learning) that allows students to learn anytime, anywhere online.

c. Collaboration

Combining collaboration, both collaboration between educators and students, and collaboration between students.

d. Assessment,

Educators must be able to mix a combination of assessment types online and offline, both test and non-test (class projects).

e. Performance Support Materials

Make sure learning materials are prepared in digital form, can be accessed by students both offline and online.

4. Advantages of blended learning

Blended learning has some good advantages to be implemented in the teaching and learning process, there are some of the advantages of blended learning according to Hancock & Wong in Kaur (2013):

- a. It represents a switch from passive learning to active learning. The focus of the classroom shifts from a presentational format to one of active learning. This involves putting learners in situations that compel them to read, speak, listen and think.
- b. It offers learners the opportunity to be either together or apart. The model of blended learning emphasizes bringing together the online and face-to-face classroom components. In addition, a blended delivery system allows students to learn and access material in a variety of modes—an important feature since students often have very different learning styles. Research indicates that blended learning increases students' chances of meeting course outcomes compared with fully online and even fully face-to-face courses, by decreasing dropout rates, increasing test scores, and increasing motivation on the part of students.
- c. It adds a human touch to the teaching. The interactive content enables the instructor to create a high level of interest, accountability, and real assessment.

- d. It enhances individualization, personalization, and relevance. It lets the instructor tailor learning content to the unique needs of different audience segments
- e. The model offers students the best of both worlds because instructors and students have greater flexibility and accessibility without sacrificing face-to-face contact. A blended learning approach is an effective and low-risk strategy aimed at meeting the challenge of the transformational changes that technological developments bring to higher education.

As a learning method, blended learning certainly has many advantages. The following are some of the benefits of using blended learning according to Darmayasa & Aras (2019):

- a. More effective use of classroom time
- b. Easier Differentiation
- c. More active students
- d. More creativity for students
- e. Better prepared students
- g. Less paperwork
- h. All your teaching resources in one place
- i. Low Cost
- j. Better informed parents

So, it is not just about using technology as available, Blended Learning is about finding better ways to support students in achieving their learning goals and

give them the best teaching and learning experience, as well as supporting teachers in their roles including course management and administration.

5. Disadvantages of Blended Learning

Wijoyo (2020) addressed some of the disadvantages of blended learning as follows:

- a. The learning process that only utilizes technology cannot be fully successful. This is because each student's learning style is different.
- b. Teachers cannot fully control student activities outside face-to-face.
- c. The results of working on assignments allow students to share.
- d. Students who tend to have low interest in learning have difficulty learning independently with this online learning.
- e. A good level of access not all students have.

Szadziewska & Kujawski (2017) find that there are some disadvantages to implementing blended learning as follows:

- a. The students experienced that they faced the log-in problem
- b. Download problem
- c. Not enough material 🔐 🔒
- d. Lower motivation to learn
- e. Lower creativity in searching for knowledge
- f. No direct communication with other participants

Although blended learning has disadvantages, this blended learning has its charm. In the learning process, attraction needs to be possessed to attract or lure students into the learning process. Therefore, a teacher is required to have their

charm in teaching students. Blended learning is currently being discussed because the learning process in the classroom is boring and the development of technology is getting wider, so many practitioners are developing and giving their opinions about the meaning of blended learning. Blended learning is also one of the solutions to learning methods during the current Covid-19 pandemic, where students are limited to face-to-face learning to prevent and break the chain of the spread of the Covid-19 (Wijoyo, 2020).

3. Google Classroom

1. Concept of Google classroom

Google Classroom is defined as a product from Google connected to other services, such as Drive, Youtube, Gmail, Hangout, and a deep calendar with various kinds of facilities to help teachers conduct teaching and learning activities (Ranijayatri, 2022). Google Classroom is a free online classroom application that allows students and teachers to collaborate. Teachers may also create and deliver tasks to students (Beal in Muslimah, 2020). Meanwhile, Ketut Sudarsana et al (2019) define Google Classroom as part of the online Google Apps for Education (GAFE), a suite of packed productivity applications for teachers and students in learning and online collaboration.

Google Classroom is a complete place for teaching and learning activities, Google Classroom is very safe and easy to use which can help teachers manage, measure, and enrich the learning experience. Google Classroom is considered one of the best platforms out there for enhancing teachers' workflow. It provides a set of powerful features that make it an ideal tool to use with students. Google

Classroom helps teachers save time, keep classes organized, and improve communication with students (Iftakhar, 2016).

One of the solutions that teachers can use in the Blended learning process is Google Classroom. Besides, Google Classroom is also a free online service for schools, non-profit institutions, and anyone with a Google account. Yates in Sukmawati & Nensia (2019) argues that one of the ways that can be used to do the learning process is to use google classroom, google classroom is to offer a platform of blended learning in schools to simplify creating assignments and getting the grade out to the students in a paperless way. Google Classroom itself was developed for schools to simplify the creation, distribution, and assignments in a paperless way. By using google classroom teachers can create virtual classes, invite students to join the class, provide information related to the teaching and learning process, provide teaching materials that students can learn, give assignments and make a schedule for collecting assignments.

2. Advantages of google classroom.

Mafa (2018) states the advantages of using Google Classroom to support the learning process is:

a. Classroom Management

Google Classroom empowers teachers' authority to simply create and post content materials for students. The material itself can be in a form of documents, pictures, audio, file attachments, and even videos. It also provides a discussion board where students may discuss or interact with each other easily. It also empowers other features such as announcements,

upcoming tasks, datelines, and feedback, so students can manage their independent learning.

b. Flexibility

Students and teachers may access all the features of Google Classroom in any form of gadgets, such as personal computers or smartphones. Accessing Google Classroom is very simple. It is integrated with a Gmail account which connects everything to it.

c. Safety and security

Students can enroll in the class by entering the class code or based on the teacher's invitation through e-mail. It means, it is restricted to certain people only and that no interlopers or unapproved groups or classes may have access.

d. Promote collaboration

Students can interact with others on the discussion board which encourages them to have better collaboration. They can discuss the task or project online. Besides, the teacher may invite students' parents or guardians to get involved in the class. It means, they can track the progress of their children at any time. They can easily get informed of any announcements and/or otherwise questions in the class stream.

According to Brock (2020), Google classroom provides several advantages such as:

a. Classes can be set up easily

Teachers can prepare classes and invite students and teaching assistants.

Then within the class stream, they can share information such as assignments, announcements, and questions.

b. Save time and paper

Teachers can create classes, give an assignment, communicate and do management, all in one place.

c. Better management

In this case, students can view assignments on the assignment page, in the class stream, or the class calendar. All content is automatically saved in the Google Drive folder.

d. Improvement of communication and input

Teachers can create assignments, send announcements and start class discussions directly. Students can share material and interact in the class stream via email. Teachers can also quickly see who has and who hasn't completed an assignment, and instantly provide real-time grades and feedback.

e. Works with any app commonly used

The class works with Google Docs, Calendar, Gmail, Drive, and Forms.

f. Safe and affordable

Classes are provided free of charge. Classes contain no ads and never use student content or data for advertising purposes.

3. Limitation of Google Classroom

Although Google Classroom has several dominant advantages, it cannot be denied that this application still has several weaknesses, the limitation of google classroom is namely: the application is connected to the internet so that it is difficult for some students not to have internet access, the use of the application does not provide video conferencing features and the unavailability of a search field and no hint for error message (Hasibuan et al., 2019).

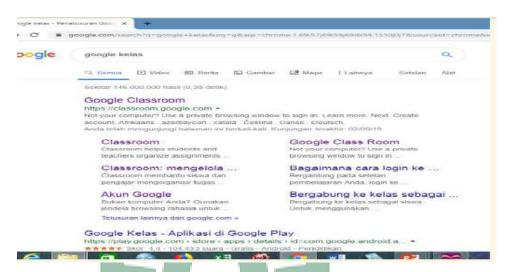
Moreover, Google Classroom is limited integration options, too many googlies, no automated updates, and difficult learner sharing and editing problems. The teacher will be challenged to manage teaching materials and set up a deadline for the assignment because it is not connected to a calendar. There is no auto-update feature, so students must refresh the page regularly to get the new announcement (Pappas in Saputri, 2020).

4. The way to access the Google Classroom

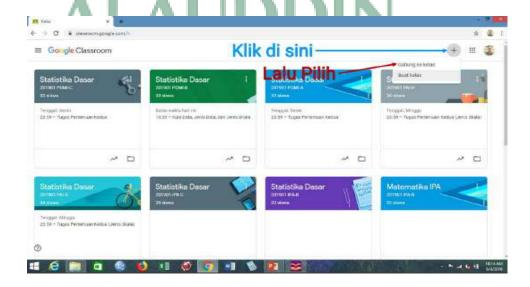
Google Classroom is available in two forms: a website and an application. Browsers such as Chrome, Firefox, and Internet Explorer can be used to visit the website. While the application can be downloaded from the Playstore for Android and the App Store for iOS.

Nisa (2021) found that there are five steps to use the google classroom application:

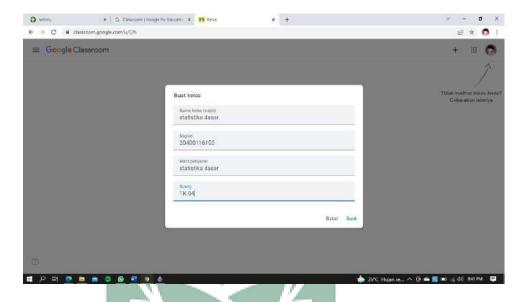
a. Users are required to have a Gmail account as one of the requirements to enter the main page. Then open Google Classroom via a browser or install it on a smartphone.



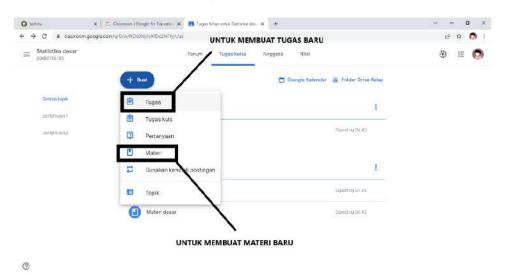
b. After logging in with a Gmail account, users can form study classes. Users can form several classes by using the class code as a description of the UNIVERSITAS ISLAM NEGERI learning class.



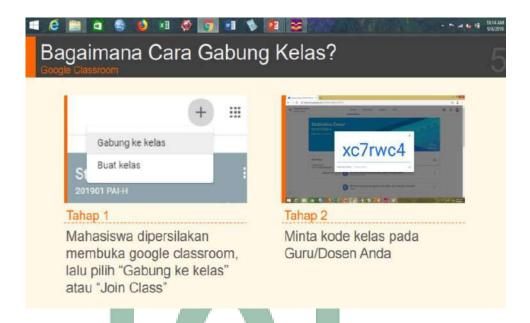
 Users can form several classes by using the class code as a description of the learning class.



d. After the learning class is formed, users can process the class by providing learning materials, learning videos, collecting study assignments, and giving quizzes.



e. Next, students can enter Google Classroom with the class code given by the teacher and after that, they can follow the learning class and the teacher's instructions according to the learning content provided.



5. Features of Google Classroom

The features that exist in Google Classroom are used by teachers to help the learning process. There are three pages available in Google Classroom, namely: streams, classwork, and people.

a. Stream M A K A S S

Streams are pages where teachers focus on announcements and posts. In addition, this feature provides a comment class to make it easier for students to comment on material or assignments if students do not understand the materials or assignments uploaded by the teacher.

b. Classwork

Classwork is the main page that allows teachers to organize assignments into modules and units. This is where teachers can create questions, quizzes, assignments, and post materials for students. Teachers can divide sections by topic, making it easier for students to find assignments.

c. People

In this menu, the teacher can see a list of teachers and students enrolled in the class. Teachers also make it possible to invite other students to join the class.

4. Perception

1. Concept of perception

According to the Oxford dictionary, perception means an idea, a belief, or an image you have as a result of how you see or understand something. Meanwhile, perception is an individual process in interpreting, organizing, and giving meaning to stimulate that comes from the environment in which the individual is located and give the result of how learning and experience (Asrori, 2009). From the explanation above, perception is a process of interpretation and giving responses obtained from experience.

Walgito (2015) perception is individuals observe the outside world by using their senses or processes in the form of receiving a stimulus by the individual through their receptors. Meanwhile, according to Sarwono (2000) perception is the ability to discriminate, classify, focus, and so on.

So it can be concluded that perception is a result of a person's cognitive actions that produce a view of something through the process of the human body itself, senses, brain, etc.

2. Types of Perception

According to Irwanto (2002), after the individual interacts with the perceived objects, the perception results can be divided into two, namely:

a. Positive perception.

The perception describes all knowledge (whether known or unknown) and reactions that are maintained with efforts to apply them. It will be followed by activeness or adopting and supporting the perceived thing.

b. Negative perception.

The perception describes all knowledge (whether known or unknown) and reactions that are out of sync with the item being viewed. It will either remain passive or reject and resist the viewed item.

As a result, both positive and negative perceptions will continuously influence a person's behavior. And whether positive or negative perceptions arise entirely depends on how the individual discloses all his information about an observed thing.

3. Process of perception

Humans use their senses to engage with the world in everyday life. They can see, feel, smell, hear, and taste the external world around them through interactions that normally begin with the first contact with their surroundings. The stimulus created or caused by the object in the environment, and the stimulus will

be received by the human senses. After that, they would receive information that processed in their brain (such as interpreting and comprehending it), and that information will be influenced by several elements such as their knowledge, motivation, IQ, and so on before they can finally produce their perception (result).

To make it easy to understand, take an example: when a student learns grammar, he or she will experience some process by using his/her senses such as listening to the teacher's explanation, involves (sees, feels, etc) in the process (activities) from the beginning until it's over. He/She may or may not understand grammar which is also influenced by his/her motivation, intelligence, interest, etc. This may result in his/her perception of grammar whether it is important, easy and difficult (Mualimah, 2016).

Finally, humans can express their perceptions when they have personally experienced something through a cognitive process that utilizes human senses to provide information. (They would be able to judge something once they understand their perception). To put it another way, perception serves to decide anything.

Concerning the process of perception, Walgito (2015) explained that perception is a complex process, those are as follows:

a. Physical process

It is the process when an object arouses stimuli caught by receptor. This process is called sensation.

b. Physiological process

It is the process of sending stimuli to the brain by a sense organ.

c. Psychological process

It is the process of changing the stimuli in the human brain to get a meaningful interpretation of stimuli.

The formation of perception through several process, as described above, begins with the object that causes the stimulus and the stimulus hits the sensory apparatus or receptor. This process is called natural (physical) process. Then the stimuli received by the sensory organs are continued by the sensory nerves to the brain. This process is called a (physiological) process.

Furthermore, a process occurs in the brain, so that the individual can realize what he received with the recipient, as a stimulus he received. The process that occurs in the consciousness of the brain/center is called a (psychological) process. At the last stage of the perceptual process, the individual is aware of what is received through the senses or receptors.

4. Factors of perception

Some factors influence someone's perception. Factors affecting perception are factors that influence perception relate to the perceiver, perceived, and situation. All these factors are two kinds: Internal factors and external factors. Two factors influence someone's perception, those are as follows (Slameto, 1995):

a. Internal factors

Internal factor is a factor that comes from inside of an individual. It depends on psychological factors such as thoughts, feeling, willingness, need, sex, attention, and motivation. Every human being has different characteristics and temperaments shaped by an individual's family and environment.

b. External factor

The external factor is a factor that comes from outside of an individual. The external factors are also affected someone's perception, and stimulus is an internal factor in the monitoring process. The process of stimulus connect through the sense of organ or receptor such as sight, sounds, hearing, etc. It can be concluded that an individual's sense of organ is a connector between an individual and the object in the world.

Perception is influenced by two major parts, namely external factors and internal factors. External factors are factors that are attached to the object while internal factors are factors that are presented in the person who perceives the stimulus. For example, external factors, namely someone experiencing something new, a new stimulus that attracts our attention more than something we already know. While internal factors are usually experience or knowledge possessed by a person which is a factor that plays a very important role in interpreting the stimulus obtained.

C. Conceptual Framework

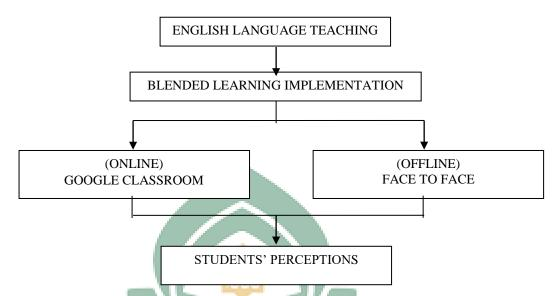


Figure 1: Conceptual Framework

As explained in the background of the study, the researcher found that schools apply blended learning methods in English Language Teaching, English Language Teaching have so many methods that can be applied, in this case, the school applied Blended Learning is online learning by using google Classroom Application and face-to-face learning. Ja ashan (2015) defines that blended learning courses have some face-to-face class meetings, but also have some class sessions that are replaced with online instruction, Blended learning is a combination of face-to-face learning and online learning, to facilitate online learning, teachers use Google Classroom application. One of the ways that can be used to do the blended learning process is to use google classroom, google classroom is to offer a platform of blended learning in schools to simplify creating assignments and getting the grade out to the students in a paperless way (Yates in Sukmawati & Nensia, 2019).

According to Walgito (2015) physical prosess it is the process when an object arouses stimuli caught by the receptor this process is called sensation, in this research when the teacher implementing the blended learning using google classroom for the first time it is called physical process. Physiological process it is the process of sending stimuli to the brain by a sense organ, in this research when the teacher teaches using blended learning it is included in the physiological process and after the students learning with blended learning google classroom it is called the psychological process. At the last stage of the perceptual process, the individual is aware of what is received through the senses or receptors at this time the researcher will give the questionnaire and to find out the students perception toward the implementation of blended learning using google classroom.

To find out students' perceptions of Blended Learning implementation using Google Classroom, the researcher used a questionnaire from Shaharanee et al. (2016) where he used theory for his questionnaire using TAM by Davis (1989) which consists of four indicators. According to Davis the ease of access indicator refers to the user's belief that the technology system used does not require great effort when used, perceived usefulness indicator is a level where a person believes that a certain system will be able to improve work performance or the performance of system users, communication and interaction is an indicator to see students' perception about teachers and students communicate and interact well or not, this refers to users that the technology used can provide good communication and interaction to other users and students' satisfaction is an indicator to see a

students' satisfaction toward the implementation, This refers to the user that the technology used can provide comfort to the technology has been used.



CHAPTER III

RESEARCH METHODOLOGY

A. Research Method

This research is Descriptive Quantitative, exactly survey research.

Quantitative research collects and analyzes numerical data to describe, predict,
and explain phenomena of interest.

Survey research is a quantitative research procedure to describe the attitudes, opinions, behaviors, or characteristics of a population (Cresswell, 2009). There are two designs of survey research namely survey cross-sectional studies and longitudinal studies, cross-sectional studies are carried out at one time and point or over a short period while longitudinal studies employ continuous or repeated measures to follow particular individuals over prolonged periods of time-often years or decade (Levin, 2006). However, this study provides a survey cross-sectional study because just gives survey to the sample once.

UNIVERSITAS ISLAM NEGERI

B. Research Setting

This research conducted at SMA Negeri 1 Bulukumba one of the Senior high school in Ujung Bulu. This school is located on Bung Tomo street, No. 28, Terang-Terang sub-district, Ujung Bulu district, South Sulawesi, Indonesia. The research was carried out in July 13th - 14th, 2022. This school was chosen as a place of research because this school uses Blended Learning using Google Classroom in the English learning process.

C. Research Subject

The subject of this research is the second-grade students of SMA Negeri 1 Bulukumba, the reason why the researcher take this subject is because the subject has received Blended Learning at School and already has experience with Blended Learning implementation. As for the implementation of blended learning at SMA Negeri 1 Bulukumba using an odd-even system, this was done because the spread of Covid-19 has begun to decrease so that face-to-face learning could be done but through a strict process, learning that used to be fully online learning is now interspersed with face-to-face. The school in this case uses an odd-even system to regulate student attendance. The number of students in each class is limited to 50 percent of the total capacity which is then adjusted to the date and attendance number.

The implementation is that students who have odd attendance numbers would go to school on Mondays, Wednesdays, and Fridays to attend face-to-face learning, then for Tuesdays and Thursdays with odd attendance numbers, they do not go to school but study online at home using Google Classroom. Students who have an even attendance number would take online learning for Monday, Wednesday, and Friday, and Tuesday and Thursday an even number of attendance take part in face-to-face learning at school. Then for the following week, the even attendance number would replace the odd attendance number who has attended face-to-face learning at school 3 times in the previous week.

1. Population

The population is the large number of subjects used in a study. The population in this research is second-grade students of SMA Negeri 1 Bulukumba who have learned using blended learning implementation with a total of 364 students from 11 classes. The students are divided into 11 classes. The classes are IPA 1-IPA 7 and IPS 1-IPS 4 with a total number of 364 students. The details are as follows:

Table 3 1 Details of the research population of second-grade students at SMA Negeri 1 Bulukumba

	Class	the number of students
	XI IPS 1	34
	XI IPS 2	34
	XI IPS 3	33
	XI IPS 4	33
	XI IPA 1	34
	XI IPA 2	36
	XNPA:RSITAS ISLA	M NEG33(I
1	XI IPA 4	36
7	XI IPA 5	35
	XI IPA 6	S A 25
	XI IPA 7	31
	Total	364

2. Sample

The research sample uses the Proportional Random Sampling technique. Arikunto (2012) states if the population is less than 100, it is better to take all, so the research is a population study because the entire population is taken as the research sample. Furthermore, if the number of subjects is greater than 100, it can be taken between 10-15% or 20-25% or more.

The total population of second-grade students at SMA Negeri 1 Bulukumba is 364 students. The number is more than 100 people, so by determining the number of samples of 20%, the calculation of the number of samples is 74 people. This research involve 74 students' classes from IPA and IPS academic year 2022 because they received the same treatment for the implementation of blended learning used by the teachers.

A total of samples in this study have taken from second-grade students of SMA Negeri 1 Bulukumba. The technique used to determine the sample is random with representatives of 5-7 students from each class at SMA Negeri 1 Bulukumba.

Table 3 2 Details of the research sample of second-grade students at SMA Negeri 1 Bulukumba

Class	The number of students	Percentage	Sample
V1 IDC 1	24	200/	7
X1 IPS 1	34	20%	/
X1 IPS 2	34	20%	7
X1 IPS 3	33	20%	7
W1 IDG 4	22	200/	
X1 IPS 4	33	20%	7
VI IDA 1	24	200/	7
XI IPA 1	34	20%	/

XI IPA 2	36	20%	7
XI IPA 3	33	20%	7
XI IPA 4	36	20%	7
XI IPA 5	35	20%	7
XI IPA 6	25	20%	5
XI IPA 7	31	20%	6
Total	364		74

D. Research Instrument



The research instrument used by the researcher is a questionnaire. The questionnaire is self-report question in written form which needs to be answered by the research participants (Gay et al., 2016).

In this research, students' responses have been measured using a questionnaire adapted from Shaharanee et al (2016), as well as the internet self-efficacy scale developed by Eastin & LaRose as a reference. The contents of the questionnaire were Ease of Access (6 questions), Perceived Usefulness (7 questions), Communication and Interaction (6 questions), and Students' Satisfaction (4 questions).

A Likert scale was utilized to answer each question. The questionnaire's items were rated on a scale of very positive to very negative. Respondents answered these questions using the following 5-point scale as followed:

Table 3 3 The Gradation of Likert Scale

Components	Score
Strongly Agree	5
Agree	4
Uncertain	3
Disagree	2
Strongly Disagree	1

E. Data Collection Procedure

Data collection procedures are the appropriate steps that the researcher takes to obtain the data and information needed. In this research, the data collection has been conducted offline. In collecting the data, the researcher carried out the following procedures:

1. The researcher asks permission from the head of the school and the English teachers.

UNIVERSITAS ISLAM NEGERI

 After obtaining permission, the researcher distributes the questionnaires to the students class to class using a paper questionnaire that has been filled out by students.

F. Data Analysis Technique

Data Analysis technique defines as an activity after collecting data from all respondents accumulated. In this study, the researcher was used a quantitative data analysis technique by using statistical methods. The steps are:

1. Tabulating and scoring the data according to gradation criteria has been determined, exactly strongly agree (5), agree (4), neutral (3), disagree

- (2), and strongly disagree (1).
- 2. Determining total score of respondents' answers to each questionnaire with the form by Nazir (2005):

Note:

T = Total number of respondents who answered

Pn= Choice of Likert score

3. Finding the percentage score of each questionaire with the form by Nazir (2005):

$$Index (\%) = \frac{Total \ Score}{Y} x100\%$$

Y =Highest score on Likert scale x Total respondents

UNIVERSITAS ISLAM NEGERI

4. Finding the interval class to determine positive and negative perceptions. students' response about the Implementation of Blended Learning by the form below:

$$I = \frac{100\%}{Likert\ Score}$$

Where the interval class was:

Table 3 4 Frequencies and criteria of students' responses about the Implementation of Blended Learning (Nazir 2005)

Frequency (%)	Criteria
0% - 19.99%	Strongly Disagree
20% - 39.99%	Disagree
40% - 59.99%	Uncertain
60% - 79.99%	Agree
80% - 100%	Strongly Agree

Positive perceptions included in the Strongly Agree and Agree criteria because positive perception described all knowledge (knowing or not) and responses that are followed by efforts to use it, this followed by activeness or acceptance and support of the perceived object (Irwanto, 2002).

Negative perceptions included in the Disagree and Strongly Disagree criteria because negative perceptions describes all knowledge (consciously or not) and response that are not in harmony with the perceived object, it **UNIVERSITAS ISLAM NEGERI** will continue with passivity or rejecting and opposing the perceived object (Irwanto, 2002).

Besides, Neutral perception included in the Uncertain criteria because this response is between the two which is neither negative nor positive perceptions. 5. Finding the mean score of each questionnaire with the form below:

$$Mean = \frac{\sum X}{N}$$

Where:

 $\sum X = \text{Total percentage score of the questionnaire}$

N = Number of data of questionnaire

6. Looking for students' responses about the implementation of Blended Learning in English Language Teaching of the second-grade of SMA Negeri 1 Bulukumba by determining the criteria for the average score that had been found previously.



CHAPTER IV

FINDINGS AND DISCUSSIONS

This chapter describes the findings and discussion of the data has been collected. In the findings section, the researcher describes all the data has been collected. In the discussion section, the researcher analyzes and discusses all the data found.

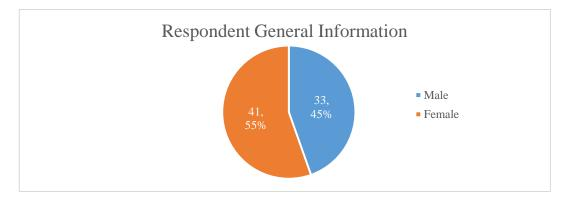
The researcher found three results from the data findings, namely the respondent's general information, the frequency of the internet access and students response about the implementation of blended learning using google classroom based on the adaptation of Sharanee (2016), the questionnaire was categorized into four parts, namely ease of access, perceived usefulness, communication and interaction and student satisfaction. In addition, the researcher also displays a chart to provide a more detailed explanation.

A. Findings

1. The Result of Respondent Personal Information

Respondent Personal Information that completed questionnaire shown in the chart below:

Chart 4 1 Result of Respondent Personal Information

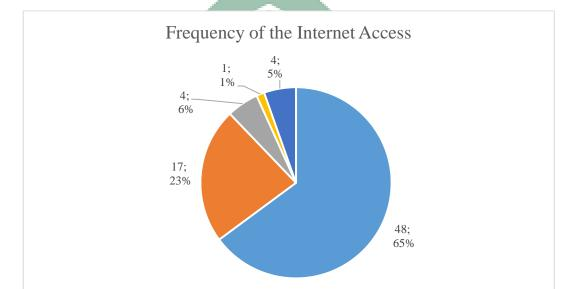


From the findings of the data shown above, the total sample used by the researcher was 74 students in second grade at SMA Negeri 1 Bulukumba, while the results of the general information respondents were dominated by female students with a total of 41 students while the percentage reached 55% followed by male students with a total of 33 students with a percentage of 45%.

2. Frequency of the Internet Access

Many Times a Day

Once a Day



Several Times a Week

Once a Week

Never

Chart 4 2 Result of Frequency of the Internet Access

From the findings of the data display above, the respondent frequency of the internet access for "Never" and "Several Times a Week" sections the respondents were 4 students with a percentage of "Several Times a Week" 6% and "Never" 5% and only one students who choose "Once a Week" with a percentage of 1%, then there are 17 students with a percentage of 23% choose "Once a Day" section followed by the "Many Times a Day" section with the number of respondents who chose 48 students while the percentage reached 65%. The "Many Times a Day" section is the part with the highest number of respondents who choose along with

the highest percentage of several parts of the frequency of the internet access, this proves that the respondents who are sampled are already familiar with the use of the internet and web based programs.

3. Finding of each part from the questionnaire

a. Ease of Acces

Ease of Access indicator is an indicator to measure students' perceptions of the technology has been used. This refers to the user's belief that the technology system used does not require great effort when used. The "Ease of Access" indicator consist of 6 statements, they are:

- 1) Signing on to the google classroom
- 2) Accessing course materials
- 3) Sending and receiving the assignments
- 4) Submitting assignments
- 5) Navigating the systems
- 6) Easy to understand the systems_

To find out the total score of student responses to the implementation of Blended Learning using Google Classroom from respondents who answered the questionnaire, the researcher used the formula from Nazir (2005) with the

T x Pn

following formula:

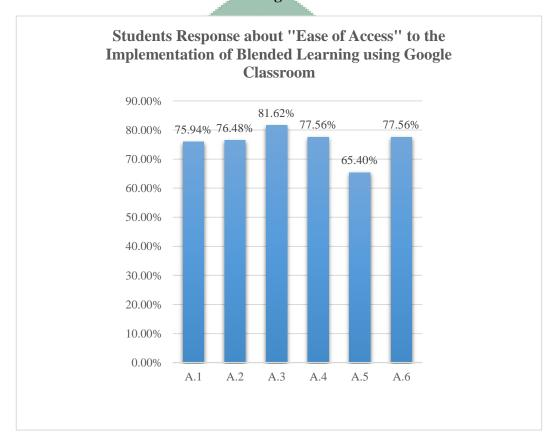
T = Total number of respondents who answered

Pn= Choice of Likert score

In addition, to determine the percentage of students' responses to the implementation of Blended Learning using Google Classroom from each respondent's statement who answered the questionnaire, the researcher used the formula below:

$$Index (\%) = \frac{Total \, Score}{Y} x 100\%$$

Chart 4 3 Finding of Ease of Access



The chart above describes the indicators of "Ease of Access" to the implementation of blended learning using Google Classroom. From the chart above, it can be seen that the highest percentage comes from the 3rd statement "Sending and receiving the assignments" with a score percentage reaching 81.62% and is included in the "Strongly Agree" category, so it can be

concluded that the respondents strongly agree with the ease of access to the implementation of blended learning by using google classroom especially to send and receive assignments from teachers.

Then for the lowest percentage for the ease of access indicator is the 5th statement "Navigating the systems" with a score percentage of 65.40%, although this percentage is considered to be in the "Agree" category, but the percentage is the lowest compared to other statements so it can be concluded that the respondents are somewhat lack of ease in exploring or navigating the system.

Table 4 1 Categories of Students' Response about "Ease of Access" to the Implementation of Blended Learning Using Google Classroom

No.	Statements	Categories	Score
1.	Signing on to the google classroom	Agree	4
2.	Accessing course materials	Agree	4
3.	Sending and receiving the assignments	Strongly Agree	5
4.	Submitting assignments	Agree	4
5.	Navigating the systems	Agree	4
6.	Easy to understand the systems	Agree	4

Based on the chart above, total percentage of students' response about "Ease of Access" to the implementation of blended learning using Google Classroom was 454.56%, while the mean score was

Mean
$$=\frac{\Sigma X}{N}$$

= $\frac{454.56\%}{6}$
= 75.76%

The Mean score above shows that the students' response about "Ease of Access" to the implementation of Blended Learning using Google Classroom in the category "Agree" with a percentage 75.76%, based on the gradation likert scale below:

Table 4 2 Frequency and Criteria of Students' Response about "Ease of Access" to the Implementation of Blended Learning Using Google Classroom

Frequency (%) UNIVERSITAS ISI	AM NEGERI Criteria
0% - 19.99%	Strongly Disagree
20% - 39.99%	Disagree
M.A.KAS	S A R
40% - 59.99%	Uncertain
60% - 79.99%	Agree
80% - 100%	Strongly Agree

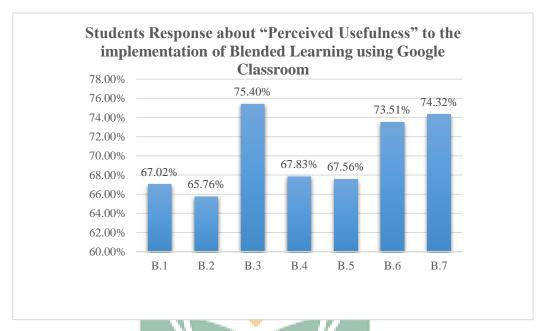
b. Perceived Usefulness

Perceived Usefulness indicator is a level where a person believes that a certain system will be able to improve work performance or the performance of system users. The statement items on the "Perceived Usefullness" indicator consist of 7 statements, they are:

- 1) The quality of the learning activity was excellent
- 2) Google classroom is an excellent medium for social interaction (teacher vs students and students vs student) for blended learning
- 3) Google classroom help me to submit an assignments on time
- 4) The course activities helped me to examine issues, evaluate new ideas, and apply what I have learned
- 5) The feedback provided by the teacher is useful
- 6) The grading system in Google classroom helped in monitoring my performance and understanding the current topic discussed
- 7) The subject objective, assessment, and content were consistent with the aid of Google Classroom.

Based on the result of the questionnaire answered by the students, the percentage of perceived usefullness indicator is shown in the chart below.





The chart above describes the indicators of "Perceived Usefulness" to the implementation of Blended Learning using Google Classroom. From the chart above, it can be seen that the highest percentage comes from the 3rd statement "Google Classroom help me to submit an assignment on time" with a score percentage reaching 75,40% and is included in the "Agree" category, so it can be concluded that the respondents agree with the perceived usefulness to the implementation of blended learning by using google classroom especially to submit an assignment on time, because there is a deadline in google classroom.

Table 4 3 Categories of Students' Response about "Perceived Usefulness" to the Implementation of Blended Learning Using Google Classroom

No.	Statements	Categories	Score
1.	The quality of the learning activity was excellent	Agree	4
2.	Google classroom is an excellent medium for social	Agree	4

	interaction (teacher vs		
	students and students vs		
	student) for blended learning		
3.	Google classroom help me		
	to submit an assignments on	Agree	4
	time		
4.	The course activities helped		
	me to examine issues,	Agree	4
	evaluate new ideas, and	13,500	
	apply what I have learned		
5	The feedback provided by	Agree	4
	the teacher is useful	*	ŕ
6.	The grading system in		
	Google classroom helped in		
	monitoring my performance	Agree	4
	and understanding the		
	current topic discussed		
7.	The subject objective,		
	assessment, and content	BLAM Agree RI	4
	were consistent with the aid of Google Classroom	DDIN	

Based on the chart above, total percentage of students' response about "Perceived Usefulness" to the implementation of Blended Learning using Google Classroom was 491.4%, while the mean score was:

Mean
$$=\frac{\Sigma X}{N}$$

$$=\frac{491.4\%}{7}$$

$$=70.2\%$$

The Mean score above shows that the students' response about "Perceived Usefulness" to the implementation of Blended Learning using Google Classroom in the category "Agree" with a percentage 70.2%, based on the gradation likert scale below:

Table 4 4 Frequency and Criteria of Students' Response about "Perceived Usefulness" to the Implementation of Blended Learning Using Google Classroom

Frequency (%)	Criteria
0% - 19.99%	Strongly Disagree
20% - 39.99%	Disagree
40% - 59.99%	Uncertain
60% - 79.99%	Agree
80% - 100%	Strongly Agree

c. Communication and Interaction

Communication and Interaction is an indicator to see students' perception about teachers and students communicate and interact well or not, this refers to users that the technology used can provide good communication and interaction to other users. The statement items on the "Communication and Interaction" indicator consist of 6 statements, they are:

- 1) I felt comfortable conversing through this medium for this activity
- 2) The teacher helped to keep course participants engaged and participating in productive discussion.
- 3) I felt comfortable interacting with other participants in this activity.

- 4) My point of view was acknowledged by other participants during this activity
- 5) Teachers are enthusiastic in teaching and explaining via Google Classroom.
- 6) Teachers are friendly, approachable, and could be easily contacted.

Based on the result of the questionnaire answered by the students, the percentage of communication and interaction indicator is shown in the chart below.

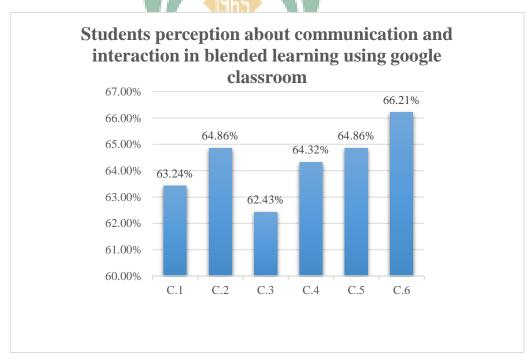


Chart 4 5 Finding of Communication and Interaction

The chart above describes the indicators of "Communication and Interaction" to the implementation of blended learning using Google Classroom. From the chart above, it can be seen that the highest percentage comes from the 6th statement "Teachers are friendly, approachable, and could be easily contacted." with a score percentage reaching 66.21% and is included in the "Agree" category,

so it can be concluded that the respondents agree with the communication and interaction to the implementation of blended learning by using google classroom especially communication with teacher beside that teacher also can be easily contacted.

Table 4 5 Categories of Students' Response about "Communication and Interaction" to the Implementation of Blended Learning Using Google Classroom

No.	Statements	Categories	Score
1.	I felt comfortable conversing through this medium for this activity	Agree	4
2.	The teacher helped to keep course participants engaged and participating in productive discussion.	Agree	4
3.	I felt comfortable interacting with other participants in this activity. UNIVERSITAS ISL	Agree AM NEGERI	4
4.	My point of view was acknowledged by other participants during this activity	Agree S A R	4
5.	Teachers are enthusiastic in teaching and explaining via Google Classroom.	Agree	4
6.	Teachers are friendly, approachable, and could be easily contacted.	Agree	4

Based on the chart above, total percentage of students' response about "Communication and Interaction" to the implementation of Blended Learning using Google Classroom was 385.92%, while the mean score was:

Mean
$$=\frac{\Sigma X}{N}$$

= $\frac{385.92\%}{6}$
= 64.22%

The Mean score above shows that the students' response about "Communication and Interaction" to the implementation of Blended Learning using Google Classroom in the category "Agree" with a percentage 64.22%, based on the gradation likert scale below:

Table 4 6 Frequency and Criteria of Students' Response about "Communication and Interaction" to the Implementation of Blended Learning Using Google Classroom

Frequency (%)	Criteria
0% - 19.99% M A K A S	S A R
20% - 39.99%	Disagree
40% - 59.99%	Uncertain
60% - 79.99%	Agree
80% - 100%	Strongly Agree

d. Students' Satisfaction

Students' Satisfaction is an indicator to see a students' satisfaction toward the implementation, this refers to the user that the technology used can provide comfort to the technology has been used. The statement items on the "Students Satisfaction" indicator consist of 4 statements, they are:

- 1) The subject met my personal goal through the medium introduced.
- 2) I would recommend this method of learning to be applied to another appropriate subject.
- 3) Google classroom is my first choice in active learning compared to another method.
- 4) I like the Google Classroom as a learning initiative and motivation booster.

Based on the result of the questionnaire answered by the students, the percentage of students satisfaction indicator is shown in the chart below.

Students perception about students satisfaction in blended learning using google classroom 69.00% 68.10% 68.00% 66.75% 67.00% 66.48% 66.00% 64.86% 65.00% 64.00% 63.00% Statement Statement Statement Statement D.1 D.2 D.3

Chart 4 6 Finding of Student Satisfaction

The chart above describes the indicators of "Communication and Interaction" to the implementation of blended learning using Google Classroom. From the chart above, it can be seen that the highest percentage comes from the 1st statement "The subject met my personal goal through the medium introduced" with a score percentage reaching 68.10% and is included in the "Agree" category, so it can be concluded that the respondents is satisfaction to the implementation of blended learning by using google classroom because respondent agree that the implementation can reach their personal goal.

Table 47 Categories of Students' Response about "Students Satisfaction" to the Implementation of Blended Learning Using Google Classroom

No.	Statements	Categories	Score
110.	Statements	Categories	Score
	The subject met my personal		
1.	goal through the medium	Agree	4
	introduced.		
	I would recommend this		
2.	method of learning to be	AM Agree RI	4
	applied to another		1
	appropriate subject.	חונונ	1
	Google classroom is my first	0	-
3.	choice in active learning	Agree	4
	compared to another method.		
	I like the Google Classroom		
4.	as a learning initiative and	Agree	4
	motivation booster.		

Based on the chart above, total percentage of students' response about "Students Satisfaction" to the implementation of Blended Learning using Google Classroom was 266.19%, while the mean score was:

Mean
$$=\frac{\Sigma X}{N}$$

= $\frac{266.19\%}{4}$
= 66.54%

The Mean score above shows that the students' response about "Students Satisfaction" to the implementation of Blended Learning using Google Classroom in the category "Agree" with a percentage 66.54%, based on the gradation likert scale below:

Table 4 8 Frequency and Criteria of Students' Response about "Students Satisfaction" to the Implementation of Blended Learning Using Google Classroom

Frequency (%)	Criteria	
0% - 19.99%	Strongly Disagree	
20% - 39.99%	Disagree	
40% - 59.99%	Uncertain	
60% - 79.99% SITAS IS DAM NEGERI Agree		
80% - 100%	Strongly Agree	
макая	SSAR	

4. Finding of the Students' Perception toward the implementation of

Blended Learning Using Google Classroom

Based on the percentage of each indicator questionnaire above, ease of access (75.76%), perceived usefullness (70.2%), communication and interaction (64.22%) and students satisfaction (66.54). Students' perception on the implementation of Blended Learning using google classroom as follows:

Mean
$$=\frac{\Sigma X}{N}$$

= 75.76% + 70.2% + 64.22% + 66.54%

$$=$$
 $\frac{276.72\%}{4}$

=69.18%

However, the result above shows that the students' perception toward the implementation of blended learning using google classroom included in the "Agree" category with a percentage 69.18%, the frequency and criteria based on the gradation of Likert Scale below.

Table 4 9 Frequency and Criteria of Students' Perception toward the Implementation of Blended Learning Using Google Classroom

Frequency (%)	Criteria	
0% - 19.99%	Strongly Disagree	
UNIVERSITAS ISLAM NEGERI		
20% - 39.99%	Disagree	
40% - 59.99%	Uncertain	
60% - 79.99% K A S	S A R Agree	
80% - 100%	Strongly Agree	

B. Discussion

Muslimah (2018) explains that the data obtained from 190 students showed that students used the internet more often in their daily lives with a percentage of 70%. Based on the findings of the data of this research, this data is almost similar

to the data obtained by Muslimah. In this research the respondent frequency of the internet access for "Many Times a Day" section is the part with the highest number of respondents who choose with a percentage of 65% along with the highest percentage of several parts of the frequency of the internet access. So it can be concluded that respondents are already familiar with the use of the internet in their daily lives, more than that this proves that the students in this era are already familiar with the use of the internet and web based programs and also denied Hasibuan et al (2019) who said the application is connected to the internet so this implementation it is difficult for some students not to have internet access.

Mariani (2020) stated that students did not agree that the implementation of blended learning with certain platforms was difficult to access or operate besides Mafa (2018) said accessing google classroom is very simple. This data is similar In ease of access indicator, the performance of blended learning using google classroom is included in the "Agree" category by reaching a percentage of 75.76%, this percentage being the highest percentage compared to other indicators. In addition Megawati et al (2020) said that blended learning with certain platforms can also help students send assignments and explore certain content. Moreover Nasution et al (2019) said that Blended Learning helping the process of accelerating teaching. This is similar to the data obtained above for the 3rd statement "sending and receiving the assignments" it falls into the "Strongly Agree" category by reaching a percentage of 81.62%. The third statement is the statement with the highest percentage of this indicator. In addition, this third statement is also the statement with the highest percentage compared to the

percentage of statements on other indicators. This result really different with Wijoyo (2020) and Hasibuan et al (2019) as they said this implementation it is difficult for some students not to have internet access and a good level of access not all students have.

In perceived usefulness indicator, the performance of blended learning using google classroom is included in the "Agree" category by reaching a percentage of 70.2% it can be concluded that students have a positive perception of perceived usefullness indicator, as stated by Mafa (2018) google classroom make clasroom management, flexibility, safety and security, and promote collaboration so it can be concluded that google classroom give some utility to the user. This percentage being the second highest percentage after ease of access indicators. This is supported by the highest percentage of the 3rd statement "Google classroom help me to submit an assignments on time" with a score percentage reaching 75.40% where students agree with this statement, Brock (2020) also explain that google classroom make students save time and paper. this is different from the data obtained by Sudewi (2020) through an interview where one of the students said "Sometimes very difficult to manage time because I have not finished the task but time is up", this research is also denied Pappas in Saputri (2020) who said this implementation had difficulty to manage teaching materials and set up a deadline. In this case the platform used is different, previous researcher used the platform Edmodo and this research use Google Classroom so it is possible to get different data.

Sudewi and Mariani (2020) agree that the implementation of blended learning with a certain platform can make students excited in the learning process because it can speed up the process of non-stop communication, Nasution et al (2019) and Brock (2020) said that blended learning using google classroom simplify and improvement of communication and input, this is similar to the data obtained by researcher that the performance of blended learning using google classroom in "Communication and Interaction" indicator is included in the "Agree" category by reaching a percentage of 64.22% it can be concluded that students have a positive perception of communication and interaction indicator and also denied Szadziewska & Kujawski (2017) who stated this implementation is make students no direct communication with other participant, the highest percentage is in the 6th statement "Teachers are friendly, approachable, and could be easily contacted" with a score percentage reaching 66.21% so that students agree with this statement. Talis (2018) and Mariani (2020) also reveal that the implementation of blended learning can help students communicate with teachers.

Darmayasa & Aras (2019) said that blended learning can make students more creative, make students more active, and better prepared students. In students satisfaction the performance of blended learning using google classroom is included in the "Agree" category by reaching a percentage of 66.54% it can be concluded that students have a positive perception of students satisfaction indicator it is similiar with Darmayasa & Aras before (2019) because the students in this case really satisfaction toward this implementation, the highest percentage is in the 1st statement "The subject met my personal goal through the medium

introduced" with a score percentage reaching 68.20% so it can be concluded that students agree that this implementation help them to reach their personal goal. This is similar to the data obtained by Megawati (2020) she said that the implementation of blended learning can give a positive impact on students' personalities.

Based on the mean score of students response toward the implementation of blended learning using google classroom in english language teaching from four indicator ease of access, perceived usefullness, communication and interaction and students' satisfaction, students have a "Positive" perception toward the implementation, it could be seen from the mean score of four indicators which inculede in the "Agree" category with a percentage reaching 69.18%. According to Irwanto (2002) positive perception describes all knowledge (whether known or unknown) and reactions that are maintained with efforts to apply them. It will be followed by activeness or adopting and supporting the perceived thing. This result indicates that students like the implementation, as stated by Darmayasa & Aras (2019) this implementation has benefits as teaching 21st-century skills, better prepared students, more creativity for students, less paperwork, low cost and more effective use of classroom time, this is also denied Wijoyo (2020) who stated the learning process that only utilizes technology cannot be fully successfull.

CHAPTER V

CONCLUSIONS AND SUGGESTIONS

A. Conclusion

Based on the results of the research that has been done, the researcher can conclude that students in second grade at SMA Negeri 1 Bulukumba have a positive response to the implementation of blended learning using google classroom. Students in second grade at SMA Negeri 1 Bulukumba have a positive response to the indicator of ease of access, perceived usefullness, communication and interaction and students' satisfaction, this is indicated by the number of students who agree toward all of the indicators.

B. Suggestion

Based on the conclusions above, the researchers provide the following suggestions:

- 1. The researcher suggests to schools to continue the implementation of UNIVERSITAS ISLAM NEGERI blended learning by using google classroom.
- 2. Researcher suggests English teachers to pay more attention to interactions between students in this implementation.
- 3. Researcher suggests students to be more prepared and more independent in the teaching and learning process in this implementation, because the implementation of this method can develop their learning process and can help them in the process of accelerating learning activities.
- 4. It is recommended for other researchers to research other subjects at the high school level, because researcher in this case only focus on English

Language Teaching, researcher expect other researchers to continue to develop this implementation so that they get various data from various places and can assist in developing implementation of E-learning at the high school level.



BIBLIOGRAPHY

- Akkoyunlu, B., & Soylu, M. Y. (2008). A Study of Student 's Perceptions in a Blended Learning Environment Based on Different Learning Styles. *Educational Technology & Society*, 11(May 2014), 183–193.
- Alcina, A. (2011). *Teaching and Learning Terminology: new strategies and methods*. john benjamins publishing company.
- Arikunto, S. (2012). *Prosedur Penelitian Suatu Pendekatan Praktek*. Rineka Cipta.
- Asrori, M. (2009). *Psikologi Pembelajaran : Seri Pembelajaran Efektif.* wacana prima.
- Bashir, M. (2014). Bahasa Inggris untuk SMA/MA/SMK/MAK Kelas XI semester I. In *Angewandte Chemie International Edition*, 6(11), 951–952.
- Brock, A. (2020). *Introduction to Google Classroom* (S. Calamar (ed.)). Ulysses Press.
- Brown, H. D. (2012). Principles of Language Learning and Teaching. In *Encyclopedia of the Sciences of Learning* (fifth edit). Pearson Education. https://doi.org/10.1007/978-1-4419-1428-6_347
- Carman, J. M. (2004). Blended learning design: Five Key Ingredients. Proceedings of the Seventh IASTED International Conference on Computers and Advanced Technology in Education, October, 491–496.
- Cresswell, J. W. (2009). Research Design Qualitative, Quantitative, and Mixed Methods Approaches. In *Intercultural Education* (third edit). SAGE Publication. https://doi.org/10.1080/14675980902922143
- Darmayasa, J. B., & Aras, I. (2019). *Panduan Bel (Blended Learning)*. Universitas Borneo Tarakan.
- Davis, F. D. (1989). Perceived usefulness, perceived ease of use, and user acceptance of information technology. *MIS Quarterly: Management Information Systems*, 13(3), 319–339. https://doi.org/10.2307/249008
- Dewi, K. C., Ciptayani, P. I., Surjono, H. D., & Priyanto. (2019). BLENDED LEARNING Konsep dan Implementasi pada Pendidikan Tinggi Vokasi. In *Jl. Tukad Batanghari VI.B No. 9 Denpasar-Bali* (Issue 28). SWASTA NULUS.
- Gay, L. R., Mills, G. E., & Airasian, P. W. (2016). *Educational Research Competences for analysis and applications*. Pearson.
- Handoko, H., & Waskito, W. (2018). Blended Learning: Konsep dan Penerapannya. In *Blended Learning: Konsep dan Penerapannya* (Issue April). Lembaga Pengembangan Teknologi Informasi dan Komunikasi. https://doi.org/10.25077/car.64.60

- Hasibuan, S., Sudirman, A., & Simanihuruk, L. (2019). *E-Learning : Implementasi, Strategi dan Inovasinya*.
- Hassan Ja'ashan, M. M. N. (2015). Perceptions and Attitudes towards Blended Learning for English Courses: A Case Study of Students at University of Bisha. *English Language Teaching*, 8(9), 40–50. https://doi.org/10.5539/elt.v8n9p40
- Hediansah, D., & Surjono, H. (2020). Hybrid Learning Development to Improve Teacher Learning Management. *JKTP: Jurnal Kajian Teknologi Pendidikan*, *3*(1), 1–9. https://doi.org/10.17977/um038v3i12019p001
- Hidayah, F. (2012). PENERAPAN E LEARNING SEBAGAI MEDIA PEMBELAJARAN MATA DIKLAT PEMROGRAMAN WEB KELAS XI TEKNIK KOMPUTER JARINGAN SMK N 2 PENGASIH. Universitas Negeri Yogyakarta.
- Iftakhar, S. (2016). Google Classroom: What Works and How? *Journal of Education and Social Sciences*, 3, 12–18. https://www.jesoc.com/wp-content/uploads/2016/03/KC3_35.pdf
- Irwanto. (2002). Psikologi Umum (buku panduan mahasiswa) (Prehellind).
- Kaur, M. (2013). Blended Learning Its Challenges and Future. *Procedia Social and Behavioral Sciences*, https://doi.org/10.1016/j.sbspro.2013.09.248
- Ketut Sudarsana, I., Bagus Made Anggara Putra, I., Nyoman Temon Astawa, I., & Wayan Lali Yogantara, I. (2019). The use of Google classroom in the learning process. *Journal of Physics: Conference Series*, 1175(1), 1–5. https://doi.org/10.1088/1742-6596/1175/1/012165
- Latif, S. (2016). Learning Engagement in Virtual Environment. *International Journal of Computer Applications*, 148(11), 7–13. https://doi.org/10.5120/ijca2016911289
- Levin, K. A. (2006). Study design III: Cross-sectional studies. *Evidence-Based Dentistry*, 7(1), 24–25. https://doi.org/10.1038/sj.ebd.6400375
- Mafa, K. R. (2018). Capabilities of Google Classroom as a Teaching and Learning Tool in Higher Education. *International Journal of Science Technology & Engineering*, 5(5), 30–34.
- Mariani, L. (2020). *LECTURERS' AND STUDENTS' PERCEPTION ON BLENDED LEARNING MODEL IN EFL CLASS*. University of Muhammadiyah Sumatera Utara.
- Meyer, S., Wohlers, S., & Marshall, B. (2014). Blended learning: Student experiences. *Proceedings of ASCILITE 2014 Annual Conference of the Australian Society for Computers in Tertiary Education*, 1(1), 89–98.
- Mualimah, L. N. (2016). Students' Perception Toward Grammar.

- Muhammadiyah University of Purwokerto.
- Muslimah, A. (2020). A Survey on the Use of Google Classroom in English Language Education Department of Islamic University of Indonesia. Islamic University of Indonesia.
- Nasution, N., Jalinus, N., & Syahril. (2019). *Buku Model Blended learning* (B. Simamora (ed.); Cetakan Pe). Unilak Press.
- Nazir, M. (2005). Metode Penelitian. Ghalia Indonesia.
- Nisa, A. N. (2021). MEDIA PEMBELAJARAN GOOGLE CLASSROOM UNTUK MENINGKATKAN MOTIVASI BELAJAR PADA MASA PANDEMI DI SMP NEGERI 1 SAWOO.
- Pardede, P. (2012). Blended Learning for ELT. *JET (Journal of English Teaching)*, 2(3), 165–178. https://doi.org/10.33541/jet.v2i3.54
- Ranijayatri, N. (2022). EFL Students Perspective of Google Classroom (GCR) Online Learning During The Covid-19 Pandemic (A Descriptive Qualitative Study at 2nd year students of SMAN 08 Kota Bengkulu) THESIS Submitted as A Partial Requirement for the degree of SarjanaPendid [State Institute of Islamic Studies of Bengkulu]. https://jurnal.unimus.ac.id/index.php/ELLIC/article/download/4704/4231
- Saputri, vero nanda dwi. (2020). STUDENTS' PERCEPTION TOWARD THE USE OF GOOGLE CLASSROOM IN TEACHING AND LEARNING PROCESS. Universitas Negeri Semarang.
- Sarwono, S. wirawan. (2000). Pengantar Umum Psikologi. Bulan Bintang.
- Shaharanee, I. N. M., Jamil, J. M., & Rodzi, A. S. S. M. (2016). The application of Google Classroom as a tool for teaching and learning. *Journal of Telecommunication, Electronic and Computer Engineering*, 8(10), 5–8.
- Shivam, R., & Singh, S. (2015). Implementation of blended learning in classroom: A review paper. *International Journal of Scientific and Research Publications*, 5(11), 369–372. www.ijsrp.org
- Slameto. (1995). Belajar dan faktor-faktor yang mempengaruhinya. Rineka Cipta.
- Sohaya, E. M. (2020). Blended Learning and 4Cs: Trends in the New Normal Life of Education, Globalization and the Next Decade. *AISTEEL*, 488(1), 77–81. https://doi.org/10.2991/assehr.k.201124.019
- Sudewi, P. W. (2020). Learning Experiences Using Blended Learning on Efl Learners At Sulawesi Barat University. *Jurnal Basis*, 7(1), 121–132. https://doi.org/10.33884/basisupb.v7i1.1787
- Sukmawati, S., & Nensia, N. (2019). The Role of Google Classroom in ELT. *International Journal for Educational and Vocational Studies*, 1(2), 142–145. https://doi.org/10.29103/ijevs.v1i2.1526

- Surjono, H. D. (2013). Membangun Course E-learning Berbasis Moodle. Edisi Kedua. In *UNY Press* (second edi). UNY Press.
- Szadziewska, A., & Kujawski, J. (2017). Advantages and Disadvantages of the Blended-Learning Method Used in the Educational Process At the Faculty of Management At the University of Gdansk, in the Opinion of Undergraduate Students. *ICERI2017 Proceedings*, *I*(March 2018), 3938–3946. https://doi.org/10.21125/iceri.2017.1051
- Talis, sri sherli novianti. (2018). THE STUDENTS' PERCEPTION TOWARD IMPLEMENTING BLENDED LEARNING METHOD IN ENGLISH LANGUAGE TEACHING (ELT) AT THE FIFTH SEMESTER STUDENTS ENGLISH DEPARTMENT MAKASSAR MUHAMMADIYAH UNIVERSITY. Makassar Muhammadiyah University.
- Walgito, B. (2015). Pengantar Psikologi Umum. Yogyakarta. Andi Offset.
- Wijoyo, H. (2020). *BLENDED LEARNING SUATU PANDUAN* (Alfioni (ed.)). Insan Cendekia Mandiri.
- Zulfa, P. F., & Hastuti, Y. T. (2017). Promoting Blended Learning as an Alternative Way to Teach English: from. *English Language and Literature* ..., 183–188.





APPENDIX I

















