ENHANCING THE SECOND YEAR STUDENTS' MOTIVATION IN STUDYING ENGLISH BY USING STUDENTS TEAM ACHIEVEMENT DIVISION METHOD AT MTS DDI KANANG KAB. POLMAN



A Thesis

Submitted in Partial Fulfillment
of the Requirements of the Degree of Sarjana Pendidikan in English Department of Tarbiyah
and Teacher Science Faculty of Alauddin State Islamic University Makassar

By:

RAHMAWATI.R Reg.Number: 20401106087

ENGLISH DEPARTMENT
TARBIYAH AND TEACHER SCIENCES FACULTY
ALAUDDIN STATE ISLAMIC UNIVERSITY OF
MAKASSAR
2010

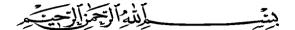
PERNYATAAN KEASLIAN SKRIPSI

Dengan penuh kesadaran, penulis yang bertanda tangan di bawah ini, menyatakan bahwa tesis ini benar hasil karya penulis sendiri. Jika di kemudian hari terbukti merupakan duplikat, tiruan dan plagiat atau di susun oleh orang lain secara keseluruhan atau sebahagian, maka tesis dan gelar yang di peroleh karenanya, batal demi hukum.

Makassar, Oktober 2010
Penulis,

UNIVERSITAS ISLAM NEGERI Rahmawati. R 20401106087

ACKNOWLEDGMENT



Alhamdulillahi Rabbal Alamin, the writer expresses her gratitude to the Almighty God for giving guidance, inspiration, and good health so that this writing Thesis on the title: "enhancing the second year students' motivation in studying english by using students team achievement division method at mts ddi kanang kab. Polman "could be finished. For the Prophet Rasulullah Shallalahu 'AlaihiWasallam, safety, guidance, and peace be upon Him, may the blessing and peace be toHis families, friends, and companions.

The writer really realizes that in finishing this writing thesis the writer has received advice, support, guidance, encouragements and many comments or opinions from many people. Therefore, the writer would like to express her deepest gratitude to them:

- 1. The writer deepest to her beloved parents, **Abd Rahman** and **Mannawiah** who never stop praying for, giving her the best material and non-material support, education and their affection has been being the most motivation of the writer in finishing her study and this writing thesis.
- Prof. Dr. H. Azhar Arsyad, M.A., the Rector of Alauddin Islamic State University (UIN) Makassar.
- 3. **Prof. Dr. H. Moh. Natsir Mahmud, M.A.,** the Dean of Tarbiyah and Teacher Science Faculty and teachership of Alauddin Islamic State University (UIN) Makassar.

4. Dra. Djuwairiah Ahmad, M.Pd. M. TESOL and Dra. Kamsinah M. Pd.I.,

the Head and the Secretary of English Departement of Tarbiyah and Teacher

Science Faculty and Teachership of Alauddin Islamic State University (UIN)

Makassar.

5. Dra. Djuwairiah Ahmad, M.Pd. M. TESOL and Drs. H. Wahyuddin Naro

M. Hum, the first and the second consultants who have spent much of their

time to correct, help, and guide the writer during the writing of this thesis.

6. The writer's great thanks to the Headmaster, the Teacher of English, the

Second Year Students and all of the staff of MTs DDI Kanang Kab.Polman,

for their kindness and cooperation during the period of the research.

7. The writer's classmates in PBI 5 and 6 in Academic 2005/2006 and the

writer's best friends: DzulAshfiah, Nuraeni, Ismayanti, Sukmawati, Izzatul

Jannah and all of her friends whose name could not be mentioned here for

always kidding and study together, who motivated, supported and help to

solve the writer's problems, and given her a sweet memory during her study.

8. All of the writer's big family for their pray to get success for her.

As human being, the writer does realize indeed that what she presents in

this thesis is still so far from being perfect. Therefore, criticism and suggestion

will surely be appreciated. Finally, the writer prays may Allah SWT bless them

all. Amen.

Makassar, Oktober 2010

The writer

RAHAMAWATI.R

Reg. Number: 20401106087

vi

ABSTRACT

Name : Rahmawati. R, Reg. No : 20401106087

Title : "Enhancing the Second Year Students' Motivation in

Studying English By Using Students Team Achievement Division Method at MTs DDI Kanang

Kab. Polman"

Consultant I : Dra. Djuwairiah Ahmad, M.Pd. M. TESOL

Consultant II : Drs. H. Wahyuddin Naro M. Hum

This thesis aimed to find out the students' motivation in studying English by using Student's Team Achievement Division Method of the second year students of MTS DDI Kanang Kab.Polman. the problem statement of the research was is to what extent is the use of Student Team Achievement Division Method effective to enhance the students' motivation in studying English?

The writer applied a descriptive method of the students' interest and motivation in studying English by using Students Team Achievement Division Method. The instrument of the research is questionnaire and observation checklist. The population of this research was the second year students of MTS DDI Kanang Kab. Polman in academic 2010/2011. The total population was 60 which consist of 30 students of sample and this research applied random sampling technique. So members of the population are taken random samples.

The result of based on the questionnaire and observation checklist the finding that the students have high motivation in studying English by using Students Team Achievement Division Method, as showed in item 2,3,4,5,7,8,9,10,13,17,18,19,21,22,23,and item 24.

LIST OF CONTENTS

TITLE PAGE		.i
PERNYATAAN I	KEASLIAN SKRIPSI	.ii
PERSETUJUAN	PEMBIMBING	.iii
PENGESAHAN S	SKRIPSI	.iv
ACKNOWLEDG	EMENT	.v
LIST OF CONTE	NTS	.vii
ABSTRACT		.X
CHAPTER I. IN		
	Background	
	Problem Statement	
	Objective of the Research	
	Significance of the Research	
E.	Scope of the research	.4
CHAPTER II. R	EVIEW OF RELATED LITERATURE	
A.	Previous Related Research Finding.	5
B.	Motivation	
	1. Definition of Motivation	
	2. Kinds of Motivation	.7
	3. The Extent is the Students Motivation	.10
	4. Function of Motivation	.11
	5. Characteristic of Motivation	.12
	6. The importance of Motivation in studying	.13
C.	Concept of Student Teams Achievement Division Method (STA	AD)
	1. Student Teams Achievement Division (STAD)	.14
	2. Implementing STAD in the classroom	.15

CHAPTER III. METHOD OF THE RESEARCH	
A. Research Method and Location	18
B. Variables of the Research	18
C. Population and Sample	19
D. Instrument	19
E. Procedure of Data Collection	20
F. Technique of Data Analysis	21
CHAPTER IV. FINDING AND DISCUSSION	
A. Findings	23
B. Discussions	37
CHAPTER V. CONCLUSION AND SUGGESTION	
A. Conclusion	42
B. Suggestions	42
BIBLIOGRAPHY	•••••
APPENDIX	•••••
CURRICULUM VITAE	•••••



LIST OF TABLES

Table 1:Item 1	23
Table 2: Item 2	24
Table 3: Item 3	24
Table 4: Item 4	25
Table 5: Item 5	26
Table 6: Item 6	26
Table 7: Item 7	27
Table 8: Item 8	27
Table 9: Item 9	28
Table 10: Item 10	29
Table 11 : Item 11	29
Table 12 : Item 12	30
Table 13: Item 13	30
Table 14 : Item 14UNIVERSITAS ISLAM NEGERI	31
Table 15 : Item 15	31
Table 16: Item 16	32
Table 17 : Item 17	
Table 18 : Item 18	33
Table 19: Item 19	33
Table 20 : Item 20	34
Table 21 : Item 21	34
Table 22 : Item 22	35

Table 23: Item 23	36
Table 24: Item 24	36



CHAPTER I

INTRODUCTION

This chapter consists of background, problem statement, objective, significance, and the scope of the research.

A. Background

English is one of the International languages studied in Indonesia as a foreign language. Beside that English is an important subject which is learned in school from elementary school until university level, but up to now some students do not realize it. Learning and teaching process is a process created particularly for the importance of students. One of the elements in the learning and teaching process, teachers have roles not only as a teacher but also as a counselor to support, the develop and motivate students.

Students in learning process must have motivation because the students who do not have motivation in learning are not possibly be able to learn. It is useless if students go to school without motivation in learning; in other words, the school is not proper place to play for students. The fact does to the motivation in learning shows that students have such as the following behavior: (1) students leave school earlier without notice, came late to school, do not do the homework, study irregular, (2) students behave rude such as arguing teacher and careless, (3) students in learning think

slowly, (4) students show improve emotional symptoms such as depressed, and cheerfully in a certain situation (Natawidjaja, 1988).

The student's lack of motivation is considered as the most troublesome of all problems in learning. This statement is supported by Makki in Hasmi (2008: 41) who argues that to have well run classed in which students learn, teacher must see that students motivation in favorable toward learning. High schools principles evidently feel that the students' apathy and lack of motivation are about the most troublesome of all problems they face. If learning and teaching to occur students and teachers must orderly well behaved, disciplined, and courteous. None of theses condition is likely to occur in classroom if students are not well motivated.

Obviously, Motivation is an important factor for the students in getting success in their life in learning. Generally, the problem that students are usually faced in learning is decreasing of motivation in joining of the subject from their teacher. Many students have good intelligence but they are failed in the exam. This is because they lost their motivation in studying (Makki in Hasmi:2008).

That condition become reason to make better learning process in the classroom, it will become motivation itself when we make interesting method in the class.

The researcher will use method to enhance students' motivation in learning English, namely the Students Team Achievement Division

(STAD) method. It is part of study group in which the typical heterogeneous and interaction pattern in order to the understanding of a subject. It can also make the students not bored, lazy, naughty ,came late to school in the classroom.

Related to the previous statements, the writer is interested in conducting a research entitled: Enhancing the students' Motivation in Studying English by Using Students Team Achievement Division (STAD) Method at the Second Year of MTs DDI Kanang Kab. Polman.

B. Problem Statement

In line with the background, the problem can be formulated as the following:

To what extent is the use of students Team Achievement Division (STAD) Method effective to enhance the students' motivation in studying English at the second year of MTs DDI Kanang Kab.Polman?

C. Objective of the Research

The objective of the research is to find out the effectiveness of Students Teams Achievement Division (STAD) Method to enhance the students' motivation in studying English.

D. The Significance of the Research

The result of the research is expected to be useful information to the students and the teacher about the positive impact of Student Teams

Achievement Division (STAD) Method in the teaching learning process. The positive impact to the students they will know that in learning English not only stagnant in the one way, but there are so many ways to get success of learning and specially to enhance motivation in studying English.

E. Scope of the Research

The scope of the research is limited to the use of Students Team Achievement Division (STAD) Method in enhancing students' motivation at the Second Year of MTs DDI Kanang Kab. Polman.



CHAPTER II

REVIEW OF RELATED LITERATURE

A. Previous Related Research Findings

There are some researchers who have conducted research on students' motivation building. Endang Setyowatty (2010), in her research about developing PowerPoint medium to improve the students' motivation and the learning civic education of the students of XI grade of SMKN 3 Palembang. This study is aimed to produce a valid and practical PowerPoint medium for learning civic education. The result of the research shows that the third prototype of PowerPoint medium is the valid can be used effectives for teaching and learning process. It is indicated by student level motivation and learning achievement as follows: 63.33 % students showed very high motivation, 96.67 % students showed good response, and positive attitude, 53.33 % students showed very good learning achievement. Thus, it can be concluded that PowerPoint medium which the researcher developed using Macromedia Flash software is potentially effective to use in teaching and learning civic science.

In addition, Rusnawati Umar (2010) wanted to use graphic media to improve the students' motivation and the learning mathematics in SDN. 128 Palembang. The aim of this study is to find and the use of graphic media increase students' motivation and the learning mathematics. The result of this research indicated that the use of graphic media (images) is significant influenced to students motivation and students learning. Beside that, there is also strong relationship between motivation and student achievement in mathematics subjects.

All the finding that, Endang Setyowatty wanted to develop PowerPoint medium to improve the students' motivation and the learning civic education of XI grade of SMKN 3 Palembang and Rusnawaty Umar wanted to use graphic media to improve the students' motivation and the learning mathematics in SDN 128 Palembang. The writer itself wanted to improve the students' English Motivation by using Students Team Achievement Division Method.

B. Definition of Motivation

There are some essential terms to be defined in this thesis of research, namely:

1. Motivation

a. Mc. Donal in Hamalik (2001:158) point out that motivation is an energy change within the person characterized by effective arousal and anticipatory goal reaction.

- b. Harmer (1991:3) states that motivation in some kind of internal drive that encourages somebody to pursue a course of action
- c. Thomas M. Risk in Ratnasari (2008:6) states that motivation is a pedagogical sense, as the conscious effort on the part of the teacher to establish in students motive sledding to sustained activity toward the learning goals
- d. Brown (1907:2) point out that motivation is commonly thought as an inner drive, impulse, emotion or desire moves are particular action.

The definition before that in motivation is a process within in individual knowledge of this process helps us to explain the behaviors of person which are include three elements, motivation begins in an energy change in the person motivation is characterized by anticipatory goal reaction

2. Kinds of Motivation

According to educational psychology, there are two kinds of motivation, they are:

a. Intrinsic Motivation

Intrinsic motivation is some kind of internal drive that encourage somebody to pursue of action. If we perceive a goal and if that goal is sufficiently attractive, we will be strongly motivated to do whatever is necessary to reach that goal. In relation their students, intrinsic motivations mean that the reason encourages in gaining success inside the classroom.

Intrinsic motivation is motivation concerning for reason that the willing and task writing the person, such as feelings of satisfaction or competence.

Intrinsic motivation is concerned with factors affecting inside the class. It divided into four categories.

1) Physical condition

This factor is one of the crucial ones that can influence the students' motivation is a good mood depend on this factors, the student without a good physical condition can not interpret the lesson as good as their friends with a good physical conditions.

2) Method

The method by which students are taught must have some effect universities and statement of their motivation. If they find it deadly boring they will be probably become demotivated. Where as if they have confidence in the method they will find it motivating. It also true those different students are more or less lymphatic to any particular method depending their expectation.

3) Teacher is of the most important elements, the teacher is the most factors affecting is student's confidence, interesting classes, and qualities of the students. The students' were

concerned in additional important qualities of the teacher, such as:

- a) The teacher shows sympathy for his pupils
- b) The teacher is fair to all his students wheaten good or bad at English
- c) The teacher inspires confidence

4) Success

Success or lack of it plays a vital part in the motivational drive of a student. Both a complete successes may the motivating. It will the teachers 'job to set goals and tasks at which he or she could realistically aspect the students to be able to achieve.

b. Extrinsic motivations

Extrinsic motivation concerned with factor outside the class, it is divided into two categories:

- 1) Interrogative motivation refers to whether or not the students need to attract by the culture of that foreign language, there fovea, it causes him interrogative himself into culture.
- 2) Instrumental motivation. It describes a situational in which students believe the mastery of the target language will be instrumentalist getting them into mutual, job, position, or status.

3. The extant is the students motivation

Katz and Scotland in Alamsyah (2007:16) define that there component of attitude, namely:

a. Cognitive

Cognitive is knowledge concerning the knowledge whethen it is right or wrong. The cognitive component is the way we perceive an object, event or situation or through, ideas and believes about something. In this simples formulation from the cognitive is a category that the employed or use in thinking.

b. Affective

The affective components of a motivation consist of emotional or feeling that real object, even or situation or it's symbols representation which become he cause within a person, when we see accidences we may feels pity to the people who got the accidences or when we hear rapping, this component still has something to do with first, cognitive because the feeling involved at once we see or hear those cases mentioned above we have knowledge. We may have knowledge that the people undergone an accidence must get suffering or that or the rapped women must have to the man who rapped hear, therefore emphatic of course appear in out soul.

c. Co native

The last component of motivation is conative component is tendency or the deposition to act certain ways with reference to some objects, even, in situation. In involves desire, ambition, effect demand and so forth. This also includes motivation to someone will be inspired to do something.

4. Function of Motivation

Generally, the function of motivation can be deveined as follow:

- a) To stimulate someone to do something;
- b) To determine goal orientation of behavior;
- c) To select behavior (Owens, 1981 in Khaerunnisa 2004: 13).

Regarding the function of motivation in studying English it can be concluded that there are two function of wishes to study more about the older culture community because he is interested in it in open-minded way, to the point of eventually being accepted as a member of that order group (Gardner and Lambert 1972 in Kasman 2006: 6).

Based on the statements before the researcher argued that, in studying, motivation is very important because motivation is an essential condition of studying. Motivation will be able to determine the intensity effort of students.

5. Characteristics of Motivation

To understand more about motivation, the explanation of its characteristics is needed. Although predisposition cannot easily be changed during a single unit of instruction or even, teachers should be aware that the way they interact with students can influence not only their motivation for particular task but also motivation as a personality characteristic (Ames in Alamsyah: 2007).

Naiman in Kasman A, (2006:7) makes conclusion that there are certain typical characteristic in students' motivation some of these are:

- a. Positive task orientation the learner is willing to tackle task and challenges and has confidence in his or her success.
- Ego-involvement the learner finds it important to succeed in learning in order to maintain and promote his or her own (positive) self-image.
- c. Need for achievement the learner has a need to achieve to overcome difficulties and succeed in what he or she sets out to do.
- d. High aspiration the learner is ambitious, goes for demanding challenges, high proficiency, top grades.
- e. Goal orientation the learner is very aware of the goals of learning activities, and directs his or her efforts to word achieving them.

- f. Perseverance the learner consistently invests a high level of effort in learning, and is not discouraged by set backs or apparent lack of progress.
- g. Tolerance of ambiguity the learner is not disturbed or frustrated by situations involving a temporary lack of understanding or confusion.

6. The Importance of Motivation in Studying

A teacher as motivator and facilitator in school should be able to create the best teaching learning condition at all times. A good teaching learning condition will produce success in goal at the planned objectives.

Motivation has a significant role in teaching learning process. The students who have a high motivation in studying will get a better opportunity to success in teaching and learning activities than those who have less of motivation.

Motivation is a rather abstract concept that is not defined. It is internal to the person and it cannot be observed. Motivation is some kind of internal drive that encourage somebody to pursue a course of action. Motivation determines how much a person will learn and when he will learn it and on what he believes to his advantage. It depends on the needs, interests and sense of values of an individual. It is the justification in language teaching method and techniques of the efforts

expended to make the learner wants to learn the second language (Makey 1965: 121).

From the definition above, concludes that motivation is a complex problem because it is an abstract concept and it will cause a change in human body. In teaching learning process giving a motivation to the students is mean to support then to learn. It can change or influence their learning activities, it is caused by a need, interest and purpose.

Motivation appears I live with the appearance of needs, when there is a need there will be action to full fill the need. In another words, motivation and interest appear after someone knows about his needs.

C. Concept of Student Teams Achievement Division Method (STAD)

1. Student Teams Achievement Division Method (STAD)

Student Teams Achievement Division is one of the cooperative learning method that is effective in increasing motivation for learning and self-esteem, redirecting attribution for success and failure, fostering positive feelings toward classmates, and increasing performance on test of comprehension, reasoning and problem solving (Johnson & Johnson, 1994)

Slavin in Norman (2005) Point out that STAD is not meant as a comprehensive teaching method, but rather as a way to organize classes' with the principal goal being to accelerate the achievement of all students. There are three central concepts of STAD, team rewards content, who are mixed in level, gender and ethnic. Individual accountability can be achieved through the use of individual assessment which is then used to determine the success level of group as a whole. While the equal opportunities for success is based on their individual improvement. STAD method is not only interesting, but it can also construct the students' relationship each other.

2. Implementing STAD in the classroom

According to Slavin (1994:68-69) outlines of five key components in the implementation of STAD in the classroom, class presentation, teams quizzes, and individually improvement scores, team recognition.

- 1) Class presentation: the material to be learned is initially presented to the whole class by the teacher. Therefore, we need to prepare a topic or a lesson material.
- 2) Team: next, the teachers ask the students to form a team which is comprised of four to five members of the students. Then, work in group of a given topic and are trying to master each question arises in the topic.

- 3) Quiz: next, the students are evaluated via individual quiz assesses individual achievement on the material given and that have discussed move in team. The quiz assesses individual achievement on the material presented in the class and practical in team. The purpose of this is to ensure individual accountability for learning the material.
- 4) Individual improvement score, the teacher puts the scores on improvement from pre to post question scores. Individual scores contribute to a group score, the points contribute to the group are based on the students' improvement over previous quiz performance.
- 5) Team recognizing: last, as the learning goes impressed, the teacher use news letter bulleting bounds, or other forms of social recognizing and to maximize the increase in student's intrinsic motivation teachers calculate the students and team score quickly and give out the rewards. The teams' recognition is basically aimed at giving motivation to all members and group to try to get to best result. Recognition is provided for individually who has performance exceptionally well or who are most improve.

However, the writer would like to research only four components of Students Team Achievement Division (STAD) method that can support this research. They are class presentation, teams, quizzes, individually improvement score.



CHAPTER III

METHOD OF THE RESEARCH

This chapter covers the research design, variable, population and sample, instrument of the research, procedure of collecting data and technique of data analysis of the research

A. Research Method and Location

In this research, the writer applied descriptive method of the students' interest and motivation in studying English by Using Students Team Achievement Division Method. There was one class of the second year student of MTs DDI Kanang Kab. Polman in Academic year 2010/2011.

B. Variable

The variables of the research consist of independent variable and dependent variable. The independent variable was the use of Students Team Achievement Division (STAD) in studying English. The dependent variable was students' motivation in studying English.

C. Population and Sample

a. Population

The population of the research was the Junior High School of MTS DDI Kanang Kab. Polman in academic year 2010/2011. The total number of the population is 60 students, which is divided into two classes: VIII.1,VIII.2

b. Sample

In taking sample, of the researcher is going to use random sampling technique. Therefore, the researcher chose one class as the sample of the research, namely class VIII. 2 that consist of 30 students.

D. Instrument

The instrument of the research, was questionnaire and observation checklist, was used to find out description about the information and level about the motivation in learning English by using Students Team Achievement Division Method. Questionnaire consists of 20 items with five options they are: strongly agree, agree, undecided, disagree and strongly disagree.

To find out the factor influence the students' motivation in studying English, the writer was use likert scale by scoring, 5,4,3,2,1, for positive statement and 1, 2, 3,4,5 for negative statement to more detail, the table below show it briefly.

Table 1
Scoring of the Instruments

No	Statement		O	ptio	ns	
		A	В	C	D	E
1	Favorable (+)	5	4	3	2	1
2	Unfavorable (-)	1	2	3	3	5

The research of the questionnaire was classified as the following classification:

- $20 \times 5 = 100$ is classified as high
- $20 \times 3 = 60$ is classified as neutral
- $20 \times 1 = 20$ is classified as low

If the mean score of the students is greater than 60, it is indicated that the students' motivation is high. While, if it is smaller than 60, it indicated that the students' motivation is low (Sudjana. 1991:5)

E. Procedure of Collecting Data

In collecting data, the writer was applied the procedure of follows:

The researcher took four meetings for the writer in collecting data. First
meeting until four meeting the writer just observe the application of the
Student Teams Achievement Division (STAD) method in the junior
high school.

2. Then last meeting the writer explain how to work out instrument for about five minutes, and writer given 40 minutes to answer the questionnaire. After that, the writer collected the data from the students.

F. Technique of Data Analysis

1. The result questionnaire was count as:

$$\bar{x} = \frac{\sum x}{N}$$

Where:

$$\bar{x}$$
 = mean score

$$\sum x$$
 = the sum of raw

$$N$$
 = the total number of the students

2. The data from questionnaire were analyzed into percentage, in analyzing the questionnaire, the writer used the following formula:

$$P = \frac{F_{\infty}}{N} \times 100\%$$

Where:

P : percentage

F_q : frequency

N : number of students

3. Observation checklist

The data are collected through observation checklist was analyzed into frequency and percentage technique to see the students' motivation in Studying English by using Student Teams Achievement Division Method.

The formula was applied:

$$P = \frac{F_q}{N} \times 100\%$$

Where:

P: Percentage

 F_q : Frequency

N: Number of students

(Gay, 1981: 29)



CHAPTER IV

FINDING AND DISCUSSION

This chapter deals with two sections, research findings and discussion of result of researcher findings. The first section entirely covers the description of the result of the data analysis and the second section deals with further explanation and discussion of data analysis.

A. Finding

Holding up the previous chapter, the questionnaire was the instrument used in this research to be presented to the students. The result is shows in the following explanation the student's motivation in studying English by using Students Team Achievement Division Method. By using Likert Scale model in analyzing, it was found that students mean score was (74.5) and categorized into high motivation.

Item 1:

Questionnaire	Number of students	Total score	Mean score
20	30	2235	74,5

The item 1 showed that 20 statement questionnaire of 30 students, and get score total 2235 and total mean score 74,5. So, the writer can that result of students' motivation by using Students Team Achievement Division Method.

Item 2:

Option	Frequency	Percentage
SA	12	40%
A	18	60%
U	-	-
D	-	-
SD		-
Total	30	100%

The item 2 above explains the rate percentage indicator that there are 12 (40%) respondents choose strongly agree, 18 (60%) respondents choose agree. So the writer can give the argument that basically the students interested study English.

Item 3:

Option	Frequency	Percentage
SA	24	80 %
A/ A	K A 5 S A	R 167 %
U	-	-
D	1	3,3 %
SD	-	-
Total	30	100 %

From item 3 showed that 24 (80 %) respondents chosen strongly agree, 5 (16,7 %)respondents choose agree, and 1 (3,3 %) respondents gave answer disagree. So the writer conclusion that the students can be motivated to study English by using Students Team Achievement Division Method.

Item 4:

Option	Frequency	Percentage
SA	16	53,4 %
A	911	36,7 %
U	1	3,3 %
D	1	3,3 %
SD	1	3,3 %
Total	30	100 %

The item 4 showed that 16 (53,4 %) respondents chosen strongly agree, 11 (36,7 %) respondents agree, 1 (3,3 %) respondents undecided, 1 (3,3 %) respondents disagree, and there are 1 (3,3 %) respondents strongly disagree.

Item 5:

Option	Frequency	Percentage
SA	17	56,7 %
A	11	36,7 %
U	-	-
D	2	6,6 %
SD	-	-
Total	30	100 %

The item 5 showed that 17 (56,7 %) respondents chosen strongly agree, 11 (36,7 %) respondents agree, and 2 (6,6 %) respondents disagree.

Item 6:

Option	Frequency	Percentage
SA	5	16,7 %
AJNIVER	SITAS ISLAM NE	GERI 20 %
Au_A		
D/I A	K A 14 S	46,6 %
SD	5	16,7 %
Total	30	100 %

The item 6 showed that 5 (16,7 %) respondents choose strongly agree, 6 (20 %) respondents agree, 14 (46,6 %) respondents gave answer disagree, and 5 (16,7 %) respondents strongly disagree.

Item 7:

Option	Frequency	Percentage
SA	14	46,6 %
A	11	36,7 %
U	-	-
D	1	3,3 %
SD	4	13,4 %
Total	30	100 %

The item 7 showed that 14 (46,6 %) respondents choose strongly agree, 11 (36,7 %) respondents agree, 1 (3,3 %)respondents disagree, and there are 4 (13,4 %) respondents gave answer strongly disagree.

Item 8:

Option	Frequency	Percentage
SA	RSITAS 20 LAM N	66,7,%
/A/	10	33,3 %
u M A	K A.S S	AR-
D	-	-
SD	-	-
Total	30	100 %

The item 8 showed that 20 (66,7%) respondents chosen strongly agree, and there are 10 (33,3%) respondents agree. Using Students Team Achievement Division Method can make students enjoyable in the class.

Item 9:

Option	Frequency	Percentage
SA	17	56,7 %
A	11	36,6 %
U		-
D	2	6,7 %
SD		4 -
Total	30	100 %

The item 9 showed that 17 (56,7 %) respondents chosen strongly agree, 11 (36,6 %) respondents gave answer agree, and 2 (6,7 %) respondents choose disagree. So conclusion of this data the students motivation in using Students Team Achievement Division Method in learning process.

Item 10:

Option	Frequency	Percentage
SA	14	46,7 %
A	13	43,4 %
U	1	3,3 %
D	2	6,6 %
SD	-	-
Total	30	100 %

The item 10 showed that 14 (46,7 %) respondents choose strongly agree, 13(43,4 %)respondents choose agree, 1 (3,3 %) respondents gave answer undecided, and 2 (6,6 %) respondents choose disagree. So the writer can take conclusion that the students feel happy studying English by using Students Team Achievement Division Method.

Item 11:

Option NIV	Frequency M	Percentage
A 7	AD ITS	
SA	<u>22</u>	73,3 %
A M	A K A S S	23,4 %
U	-	-
D	1	3,3 %
SD	-	-
Total	30	100 %

The item 11 showed that 22 (73,3 %) respondents choose strongly agree, 7(23,4 %) respondents agree, and 1(3.3 %) respondents choose disagree.

Item 12:

Option	Frequency	Percentage
SA	11	36,7 %
A	5	16,7 %
U	1	3,3 %
D	9	30 %
SD	4 1	13,3 %
Total	30	100 %

The item 12 showed that 11 (36,7 %) respondents choose strongly agree, 5 (16,7 %) respondents agree, 1 (3,3 %) respondents choose undecided, 9 (30 %) respondents choose disagree, and 4 (13,3 %) respondents strongly disagree.

Item 13:

Option A	Frequency	Percentage
SA	15	50 %
A	13	43,4 %
U	1	3,3 %
D	1	3,3 %
SD	-	-
Total	30	100 %

The item 13 showed that 15 (50 %) respondents choose strongly agree, 4 (43,4 %)respondents agree, 1 (3,3 %) respondents undecided, and 1 (3,3 %) respondents choose disagree.

Item 14:

Option	Frequency	Percentage
SA	3	10 %
A	4	13,3 %
U	-	-
D	10	33,3 %
SD	13	43,4 %
Total	30	100 %

The item 14 showed that 3 (10 %) respondents choose strongly agree, 4 (13,3 %) respondents agree, 10 (33,3 %) respondents choose disagree, and 13 (43,4 %) respondents choose strongly disagree.

Item 15:

Option	Frequency	Percentage
NA A	K V C C	A D
SA	8	26,6 %
A	9	30 %
U	-	-
D	10	33,4 %
SD	3	10 %
Total	30	100 %

The item 15 showed that 8 (26,6 %) respondents choose strongly agree, 9 (30 %) respondents choose agree, 10 (33,4 %) respondents choose undecided, and 3 (10 %) respondents strongly disagree.

Item 16:

Option	Frequency	Percentage
SA	1	3,3 %
A	6	20 %
U	1	3,3 %
D	170	56,7 %
SD	5	16,7 %
Total	30	100 %

The item 16 showed that 1 (3,3 %) respondents choose strongly agree, 6 (20 %)respondents agree, 1 (3,3 %)respondents choose undecided, 17(56,7 %) respondents choose disagree, and 5 (16,7 %) respondents strongly agree.

Item 17:.

Option	Frequency	Percentage
SA	15	50 %
A	13	43,4 %
U	-	-
D	2	6,6 %
SD	-	-
Total	30	100 %

The item 17 showed that 15 (50 %) respondents choose strongly agree, 13 (43,3 %) respondents choose agree, and 2 (6,6 %) respondents choose disagree. So that the high score can make students satisfied.

Item 18:

Option	Frequency	Percentage
SA	21	70 %
A	9	30 %
U		-
D	1965	-
SD	1000	-
Total	30	100 %

The item 18 showed that 21 (70 %) research choose strongly agree, 9 (30 %) respondents gave answer agree. So the writer can take conclusion of this data the teacher is motivator in using Students Team Achievement Division Method.

Item 19:

Option	Frequency	Percentage
SA	6	20 %
A	17	56,6 %
U	-	-
D	7	23,4 %
SD	-	-
Total	30	100 %

The item 19 showed that 6 (20 %) respondents choose strongly agree, 17 (56,6 %) respondents choose agree, and 7 (23,4 %) respondents choose disagree.

Item 20:

Option	Frequency	Percentage
SA	-	-
A	1	3,3 %
U	-	-
D	20	66,7 %
SD	9	30 %
Total	30	100 %

The item 20 showed that 1 (3,3%) respondents choose agree, 20 (66,7%) respondents choose disagree and 9 (30%) respondents choose strongly disagree.

Item 21:

Option	Frequency	Percentage						
SA	-	-						
A	4	13,3 %						
U	-	-						
D	15	50 %						
SD	11	36,7 %						
Total	30	100 %						

The item 21 showed that 4 (13,3 %) respondents choose agree, 15 (50 %) respondents choose disagree, and 11 (36,7 %) respondents choose strongly disagree.

Table 22:

Indicator	Frequency	Percentage			
Enthusiasm attend the lesson all time	25	83,33 %			
Enthusiasm attend the lesson most	1	3,33 %			
time	2	6,67 %			
Enthusiasm attend sometime	2	6,67 %			
Ignore about the lesson	4				
Total	30	100 %			

The item 22 showed that 25 (83,33%) respondents enthusiasm attend the lesson all time, 1 (3,33%) respondents enthusiasm attend the lesson most time, 2 (6,67%) respondents enthusiasm attend sometime, and 2 (6,67%) respondents ignore about the lesson.

Table 23:

Indicator	Frequency	Percentage			
Come to the class on time	22	73,33 %			
Late	2	6,67 %			
Noisy	2	6,67 %			
Didn't come	4	13,33 %			
Total	30	100 %			

The item 23 showed that 22 (73,33 %)respondents come to the class on time, 4 (13,33 %)respondents didn't come, 2 (6,67 %) respondents noisy in the class, and 2 (6,67 %) students come late.

Table 24:

Indicator	Frequency	Percentage
Do assignment	25	83,33 %
Didn't do assignment	NEGERI	3,33%
Relax and silence do		3,33 %
Anxious do the review test	A R	10 %
Total	30	100

The item 24 showed that 25 (83,33 %)respondents do assignment, 1(3,33 %) respondents didn't do assignment, 1(3,33 %) respondents relax and silence do, 3 (10 %) respondents anxious do the review test.

B. Discussion

This part, the writer would like to present the discussion of the result of data analysis. In line with scope of the research that has been previously discussed, this discussion was intended to describe the students' motivation in studying English by using Students Team Achievement Division Method.

Observing the result of the data analysis is in the questionnaire and observation checklist. The writer concluded that the students' motivation in studying English by using Students Team Achievement Division Method is high motivation. The writer found that most of the students motivated to study English in using Students Team Achievement Division Method as follow:

The item 1 showed that 20 statement questionnaire of 30 students, and get score total 2235 and total mean score 74,5. So, the writer can that result of students' motivation by using Students Team Achievement Division Method.

The item 2 above explains the rate percentage indicator that there are 12 (40%) respondents choose strongly agree, 18 (60%) respondents choose agree. So the writer can give the argument that basically the students interested study English.

From item 3 showed that, 24 (80 %) respondents chosen strongly agree, 5 (16,7 %)respondents choose agree, and 1 (3,3 %) respondents gave answer disagree. So the writer conclusion that the students can be motivated to study English by using Students Team Achievement Division Method.

The item 4 showed that, 16 (53,4 %) respondents chosen strongly agree, 11 (36,7 %) respondents agree, 1 (3,3 %) respondents undecided, 1 (3,3 %) respondents disagree, and there are 1 (3,3 %) respondents strongly disagree.

The item 5 showed that, 17 (56,7 %) respondents chosen strongly agree, 11 (36,7 %) respondents agree, and 2 (6,6 %) respondents disagree.

The item 6 showed that, 5 (16,7 %) respondents choose strongly agree, 6 (20 %) respondents agree, 14 (46,6 %) respondents gave answer disagree, and 5 (16,7 %) respondents strongly disagree.

The item 7 showed that, 14 (46,6 %) respondents choose strongly agree, 11 (36,7 %) respondents agree, 1 (3,3 %)respondents disagree, and there are 4 (13,4 %) respondents gave answer strongly disagree.

The item 8 showed that, 20 (66,7%) respondents chosen strongly agree, and there are 10 (33,3%) respondents agree. Using Students Team Achievement Division Method can make students enjoyable in the class.

The item 9 showed that, 17 (56,7 %) respondents chosen strongly agree, 11 (36,6 %) respondents gave answer agree, and 2 (6,7 %) respondents choose disagree. So conclusion of this data the students motivation in using Students Team Achievement Division Method in learning process.

The item 10 showed that, 14 (46,7 %) respondents choose strongly agree, 13(43,4 %)respondents choose agree, 1 (3,3 %) respondents gave answer undecided, and 2 (6,6 %) respondents choose disagree. So the writer can take conclusion that the students feel happy studying English by using Students Team Achievement Division Method.

The item 11 showed that, 22 (73,3 %) respondents choose strongly agree, 7(23,4 %) respondents agree, and 1(3.3 %) respondents choose disagree.

The item 12 showed that, 11 (36,7 %) respondents choose strongly agree, 5 (16,7 %) respondents agree, 1 (3,3 %) respondents choose undecided, 9 (30 %) respondents choose disagree, and 4 (13,3 %) respondents strongly disagree.

The item 13 showed that, 15 (50 %) respondents choose strongly agree, 4 (43,4 %)respondents agree, 1 (3,3 %) respondents undecided, and 1 (3,3 %) respondents choose disagree.

The item 14 showed that, 3 (10 %) respondents choose strongly agree, 4 (13,3 %) respondents agree, 10 (33,3 %) respondents choose disagree, and 13 (43,4 %) respondents choose strongly disagree.

The item 15 showed that, 8 (26,6 %) respondents choose strongly agree, 9 (30 %) respondents choose agree, 10 (33,4 %) respondents choose undecided, and 3 (10 %) respondents strongly disagree.

The item 16 showed that, 1 (3,3 %) respondents choose strongly agree, 6 (20 %) respondents agree, 1 (3,3 %) respondents choose undecided , 17(56,7 %) respondents choose disagree, and 5 (16,7 %) respondents strongly agree.

The item 17 showed that, 15 (50 %) respondents choose strongly agree, 13 (43,3 %) respondents choose agree, and 2 (6,6 %) respondents choose disagree. So that the high score can make students satisfied.

The item 22 showed that, 25 (83,33%) respondents enthusiasm attend the lesson all time, 1 (3,33%) respondents enthusiasm attend the lesson most time, 2 (6,67%) respondents enthusiasm attend sometime, and 2 (6,67%) respondents ignore about the lesson.

The item 19 showed that, 6 (20 %) respondents choose strongly agree, 17 (56,6 %) respondents choose agree, and 7 (23,4 %) respondents choose disagree.

The item 20 showed that, 1 (3,3%) respondents choose agree, 20 (66,7%) respondents choose disagree and 9 (30%) respondents choose strongly disagree.

The item 21 showed that, 4 (13,3 %) respondents choose agree, 15 (50 %) respondents choose disagree, and 11 (36,7 %) respondents choose strongly disagree.

The item 22 showed that, 25 (83,33%) respondents enthusiasm attend the lesson all time, 1 (3,33%) respondents enthusiasm attend the lesson most time, 2 (6,67 %) respondents enthusiasm attend sometime, and 2 (6,67 %) respondents ignore about the lesson.

The item 23 showed that, 22 (73,33 %)respondents come to the class on time, 4 (13,33 %)respondents didn't come, 2 (6,67 %) respondents noisy in the class, and 2 (6,67 %) students come late.

The item 24 showed that, 25 (83,33 %)respondents do assignment, 1(3,33 %) respondents didn't do assignment, 1(3,33 %) respondents relax and silence do, 3 (10 %) respondents anxious do the review test.

CHAPTER V

CONCLUSION AND SUGGESTION

This chapter deals with conclusion of the finding of the research and other deals with the suggestion.

A. Conclusion

Based on the result of the data analysis explained in the previous chapter, the writer concludes as follows:

- The motivation of the second year students of MTS DDI Kanang Kab.
 Polman in studying English by using Students Team Achievement Division Method was high.
- 2. The method use by teacher was also very motivate the students. And the teacher have to examine the students' assignments to attract their interest in studying English especially for motivation of studying.

B. Suggestion

The writer would like to give some suggestions as follow:

- 1. To make the students are more interested in learning, the teacher should give spirit and motivation to the students in studying English.
- The teacher should give more exercise, guidance, motivation to the students in studying English by using Students Team Achievement Division Method.
- Motivation is more important to study English as the lover English, it is never ignored.

BIBLIOGRAPHY

- Alamsyah.2007.the students' motivation in asking question in the teaching and learning process in vocational high school. thesis Universitas Muhammadiyah Makassar
- Arikunto, Suharsimi.2006.*presedure penelitian suatu pendekatan praktik*. Jakarta: Rineka cipta
- Brown, H.Douglas.1907.*Reading in second language acquisition*. New york: University of Illions
- Gay, L.R. 1981. *Educational Research*. USA: Charles E. Merril publishing co.
- Hamalik, Oemar 2001. Psikologi Belajar. Bandung: Sinar Baru Algessindo
- Harmer, Jeremy. 1991. *The practice of English language teaching*. New York: Longman to Inc.
- Hasanuddin. 1998. Factor in Fluencing the Students Motivation to Ask W-Question in Teaching and Learning Process at SLTP Hasyim. Makassar Thesis UNM.
- Kasman, A. 2006. The Correlation between Motivation and Reading Comprehension Ability. Makassar: FKIP Unismuh.
- Khaerunnisa.2004. The Students' Attitude and Motivation through Debating of Interesting Topics of the Second Year Students of SMAN 3 Bima in Academic Year 2004/2005. Makassar. Thesis Unismuh.
- Ibrahim, M.et.al.2000.cooperative learning, Surabaya. University Press
- Johnson, D.W. and Johnson. 1994. *cooperative learning in the classroom*. Alexandria, VA. Association for supervision and curriculum.
- Johnson, Keith. 1997. *language teaching and skill learning*. USA: Blackwell. Publisher.
- Makey, William (1965). Language Teaching Analysis. London: Longman Group Ltd
- Morgan, Clifford Thomas. 1986. *Introduction to psychology*. Australia: The University of texas press.
- Mc. Donald. 1959. *Education physicology*. USA: underworth publishing compony.

- Frank, Marcella, 1972. *Modern English. A practical Reference Guide*. New Jersey: Prantice-Hall, Inc
- Natawidjaja, Rachman. 1988. *Peranan Guru dalam Bimbingan*. Bandung: Abardin.
- Norman, G.Dion.20005. *Using ST AD in an EFL elementary school classroom in south korea* . university of Toronto. www.asian –efl. journal .com Norman Thesis.pdf
- Raymon Wlodkwsk.1986. *Motivation strategies in the language classroom*. Cambridge language teaching library.
- Ratnasari Dewi, 2008. The students' motivation in asking question in teaching and learning process the third year students of SMP 1 Sumigo. Thesis University Muhammadiyah Makassar.
- Sahabuddin, 1995. *Mengajar & belajar. Makassar*. Badan penerbit.Universitas Negeri Makassar
- Sudjana, p. et. Al. 1989. *Penelitian pendidikan sinar baru*: Bandung
- Setyowatty, Endang . 2010. Developing PowerPoint Medium to Increase the Students' Motivation and the Students' Learning in Civic Education at SMKN.3 Palembang. Accessed to http://www.google.com.download at August 17, 2010.
- Slavin, R.E. 1994. STAD.In S.Sharon(Ed.), *Handbook of cooperative learning methods*. westport, CT: Greenwood. www. asian-ELF Journal.com/Norman. Thesis.pdf.
- Slavin , R. E.1985.cooparative learning : theory,research,and practice.2.New York:prentice Hall.
- Syaiful Bahri Djamarah, 2002. psikologi belajar: Rineka cipta.
- Umar, Rusnawaty.2010. Using Graphic Medium to Improve the Students' Motivation and the Students' Learning Mathematics at SDN.128 Palembang. Accessed to http://www.google.com.download at August 17, 2010.



QUESTIONNAIRE

Ket:

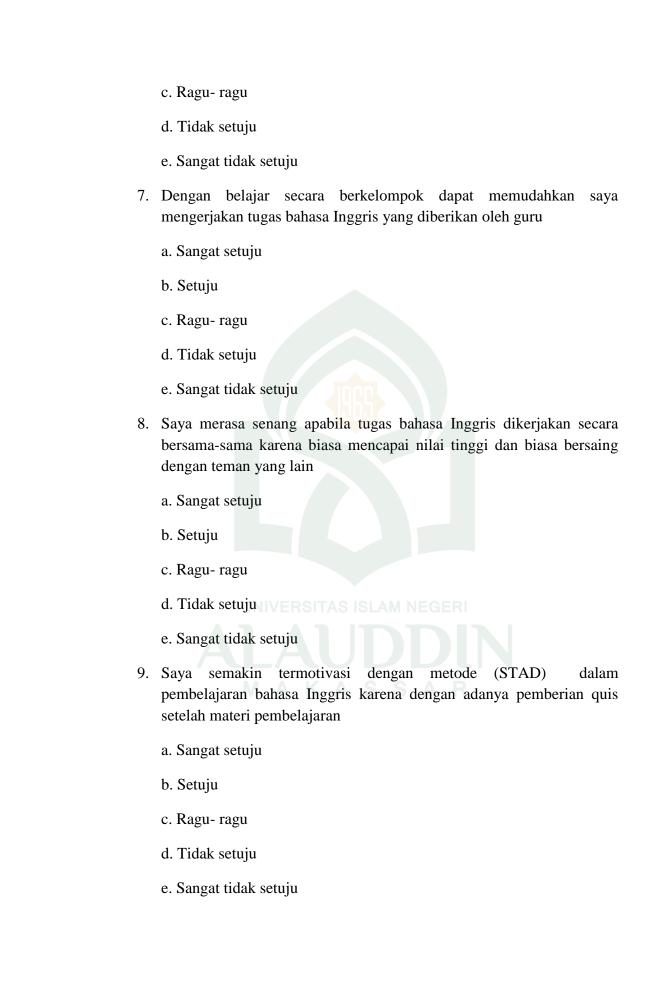
Daftar pertanyaan berikut ini bertujuan untuk mengumpulkan data tentang hal-hal yang menyangkut motivasi dan ketertarikan siswa dalam belajar khususnya mata pelajaran bahasa inggris dengan menggunakan metode Students Teams Achievement Division Method (STAD) demi peningkatan kemampuan belajar. Untuk itulah peneliti mengharapkan kepada anda agar memberikan jawaban yang sejujurnya sehingga hasil peneliti dapat di peroleh dengan subyektif mungkin. Kejujuran dan kesungguhan anda adalah harapan peneliti partisipasi anda kami ucapkan terimah kasih.

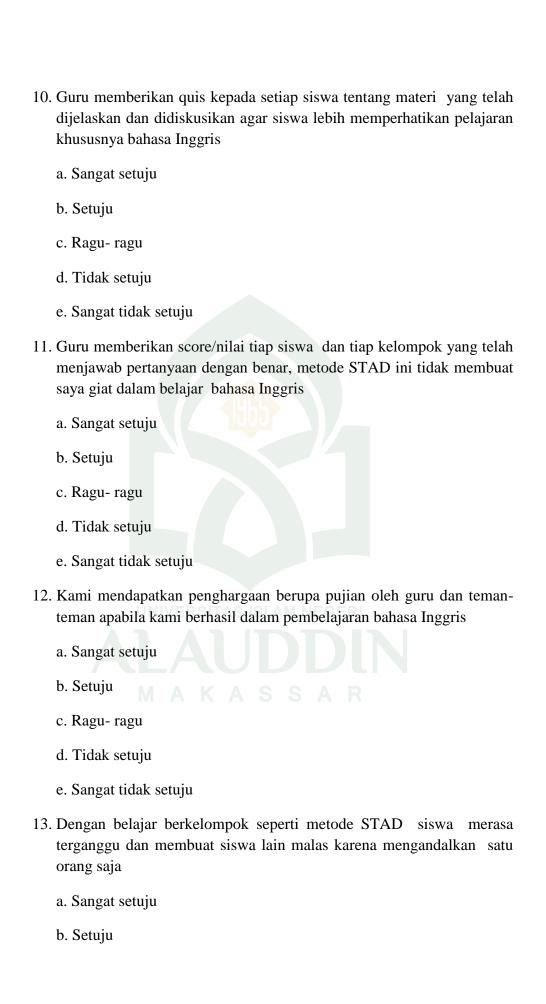
Petunjuk

- 1. Jawablah pertanyaan di bawah dengan memberi tanda silang (x) pada pilihan yang di anggap sesuai.
- 2. Pertanyaan yang kurang jelas dapat di tanyakan lansung oleh peneliti
 - 1. Saya sangat tertarik mempelajari bahasa Inggris dengan menggunakan metode Students Teams Achievement Division Method (STAD)
 - a. Sangat setuju
 - b. Setuju
 - c. Ragu- ragu
 - d. Tidak setuju
 - e. Sangat tidak setuju
 - 2. Dengan menggunakan metode Students Teams Achievement Division Method (STAD)dalam belajar bahasa Inggris siswa lebih semangat belajar karena siswa belajar dengan suasana baru dan lebih nyaman
 - a. Sangat setuju
 - b. Setuju
 - c. Ragu- ragu
 - d. Tidak setuju
 - e. Sangat tidak setuju
 - 3. Guru menjelaskan rencana pembelajaran dan tujuan yang hendak dicapai sebelum pembelajaran dimulai agar dapat memotivasi belajar

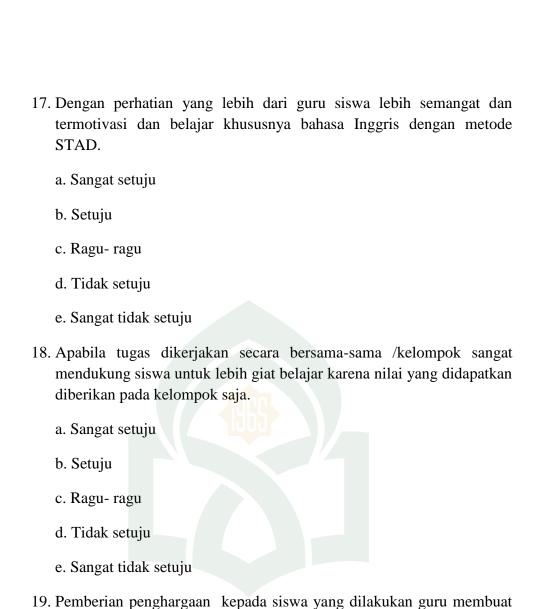
siswa dalam belajar khususnya bahasa Inggris dengan menggunakan metode (STAD)

- a. Sangat setuju
- b. Setuju
- c. Ragu- ragu
- d. Tidak setuju
- e. Sangat tidak setuju
- 4. Sebelum memulai pembelajaran guru mempersersentasekan materi yang akan diajarkan agar siswa lebih tertarik belajar bahasa Inggris dengan menggunakan metode (STAD)
 - a. Sangat setuju
 - b. Setuju
 - c. Ragu- ragu
 - d. Tidak setuju
 - e. Sangat tidak setuju
- 5. Dengan menggunakan metode (STAD) seperti pembagian kelompok dalam belajar saya tidak termotivasi untuk belajar bahasa Inggris
 - a. Sangat setuju
 - b. Setuju
 - c. Ragu- ragu
 - d. Tidak setuju
 - e. Sangat tidak setuju
- 6. Dengan menggunakan metode STAD dalam mengajar bahasa Inggris yang digunakan oleh guru saat ini tidak membuat siswa sulit memahami pelajaran
 - a. Sangat setuju
 - b. Setuju





c. Ragu- ragu
d. Tidak setuju
e. Sangat tidak setuju
14. Dengan pemberian quis juga sangat menekan siswa karena setelah pelajaran usai siswa harus belajar kembali untuk mendapatkan nilai
a. Sangat setuju
b. Setuju
c. Ragu- ragu
d. Tidak setuju
e. Sangat tidak setuju
15. Dengan menggunakan metode (STAD) yaitu pemberian quis dan score, siswa dapat bersaing dengan yang lainnya sehingga saling merendahkan jika ada yang mendapatkan nilai rendah.
a. Sangat setuju
b. Setuju
c. Ragu- ragu
d. Tidak setujuniversitas Islam negeri
e. Sangat tidak setuju
16. Dengan memberikan penghargaan berupa hadiah atau pujian membuat siswa semangat belajar dan lebih bertanggung jawab dengan kelompoknya untuk mencapai nilai yang tinggi
a. Sangat setuju
b. Setuju
c. Ragu- ragu
d. Tidak setuju
e. Sangat tidak setuju



siswa malas untuk belajar khususnya bahasa Inggris karena tidak

semua siswa mendapat penghargaan /pujian.

a. Sangat setuju

b. Setuju

c. Ragu- ragu

d. Tidak setuju

e. Sangat tidak setuju

- 20. Dengan pembagian kelompok oleh guru sebelum pembelajaran dimulai tidak memotivasi siswa untuk lebih giat belajar karena siswa selalu merasa cuek (enteng) dengan pelajaran tersebut karena selalu mengharap teman kelompoknya.
 - a. Sangat setuju
 - b. Setuju
 - c. Ragu- ragu
 - d. Tidak setuju
 - e. Sangat tidak setuju



Table observation checklist of student's motivation

No	Indicator	frequency	%						
1.	Enthusiasm attend the lesson all time								
2.	Enthusiasm attend the lesson most								
	time								
3.	Enthusiasm attend the lesson								
	sometimes								
4.	Ignore about the lesson								
5.	Come to the class on time								
6.	Late								
7.	Noisy								
8.	Didn't come								
9.	Do assignment								
10.	Didn't do assignment								
11.	Relax and silence do								
12.	Anxious do the review test								



The students' score for each item

No	1	2	3	4	5	6	7	8	9	10	11	12	13	14	1	16	17	18	1	20	Jumlah
ļ	+	+	+	+	-	-	+	+	+	+	-	+	-	-	5	+	-	-	9	-	
ļ															-				-		
1	4	4	5	5	5	2	5	5	5	5	1	5	4	1	2	5	2	1	5	4	75
2	4	4	2	5	2	5	5	5	4	5	2	5	2	1	2	5	1	1	5	1	66
3	5	5	3	4	1	1	4	4	4	5	2	5	2	1	5	4	1	1	4	4	65
4	5	3	5	5	5	5	5	5	5	5	4	3	5	1	4	5	1	2	4	5	82
5	5	5	4	5	4	2	5	5	5	5	1	4	5	4	4	4	1	2	4	4	78
6	4	5	3	5	4	2	5	4	3	5	4	5	1	4	4	5	1	4	4	2	74
7	4	5	1	3	2	1	5	4	5	5	2	4	5	4	4	4	1	2	4	4	70
8	4	5	4	4	4	1	4	5	4	5	4	4	4	4	4	2	1	2	4	4	70
9	5	5	5	5	2	1	5	2	4	5	1	4	1	2	2	5	1	2	4	4	68
10	4	5	5	5	1	2	4	5	5	4	1	5	4	1	2	5	1	4	4	2	69
11	5	5	4	5	4	5	5	5	5	5	5	5	5	1	4	5	1	1	5	4	84
12	4	5	5	2	1	5	5	5	5	5	1	4	5	1	4	4	1	2	4	4	72
13	4	5	5	4	4	2	4	5	4	4	4	4	4	2	4	4	2	2	4	5	74
14	4	5	4	4	1	5	5	4	2	5	1	4	4	4	5	2	1	2	4	5	71
15	5	5	3	5	4	1	5	5	5	5	4	4	2	1	4	4	1	2	4	4	74
16	5	5	4	5	5	1	5	5	3	5	1	5	5	5	5	5	1	1	5	5	82
17	5	5	5	5	2	1	5	4	4	4	2	5	4	2	5	4	2	2	4	4	74
18	5	5	5	5	5	1	5	3	5	5	1	5	5	5	5	5	1	1	5	5	82
19	4	4	5	4	4	2	5	4	4	4	4	4	4	2	4	4	2	4	4	4	75
20	4	5	4	4	4	5	4	4	4	4	4	5	4	4	4	4	2	4	4	5	82
21	5	4	4	4	4	2	4	2	2	4	4	4	4	4	2	4	2	2	4	4	69
22	4	5	4	4	1	4	5	5	4	5	1	4	5	1	1	4	2	2	4	4	70
23	4	5	5	5	4	1	5	5	4	5	1	5	5	2	4	5	1	4	4	5	79
24	4	5	5	5	4	2	5	4	5	5	4	5	1	4	4	5	1	4	4	2	78
25	4	1	5	4	4	1	5	4	5	5	2	2	2	4	2	4	2	4	2	2	64
26	4	5	5	3	4	1	4	5	3	5	3	3	5	1	3	4	1	2	5	4	70
27	5	5	5	4	5	2	4	5	5	15A	S 1S	4	N5.0	5	4	5	1	2	5	4	80
28	4	4	4	4	4	1	5	4	5	4	5	4	5	2	4	4	1	2	4	5	76
29	4	5	5	5	2	2	4	4	5	5	5	5	5	2	4	5	2	2	5	5	80
30	5	5	4	5	2	1	5	4	5	5	5	5	5	2	5	5	1	2	5	5	82
								1	Δ Ι			Q Q	Δ	R							
Jumla	132	13	12	13	9	67	14	13	12	14	80	13	11	77	1	13	39	68	1	11	2235
h		9	7	2	8		1	1	8	3		0	7		1	0			2	9	
															0				7		
																					74,5

$$\bar{x} = \frac{\sum x}{N} = \frac{2235}{30} = 74,5$$



CURRICULUM VITAE

The writer, Rahmawati .R was born on January 11, 1989 at
Passembarang in Polman City, West of Sulawesi. She is the first
daughter on the parents (Abd. Rahman and Mannawiyah) who
always educate, give motivation, support and pray for her
successful. The writer got her first education at elementary school
MI DDI Passembarang in 2000 and then continued her study at

MTS DDI Kanang and finished in 2003. Then, she continued her studying at senior high school MAN 2 Pare-pare and finished 2006.

After finishing her study at school, she enrolled at the State islamic University (UIN) Alauddin Makassar in 2006 and took English Education Department (PBI) of tarbiyah and teaching faculty.

