
THE USE OF TASK-BASED LEARNING IN TEACHING STUDENTS' SPEAKING ABILITY AT THE FIRSTGRADE OF X IPS AT PHATTANASARTFOUNDATION SCHOOL, SONGKHLA THAILAND




Submitted in Partial Fulfilment of the Requirements for the Degree of Sarjana Pendidikan in English Education of the Faculty of Tarbiyah and Teaching Science of UIN Alauddin Makassar

UNIVERSITABYISLAM NEGERI



ENGLISH EDUCATION DEPARTMENT
TARBIYAH AND TEACHING SCIENCE FACULTY
ALAUDDIN STATE ISLAMIC UNIVERSITY OF MAKASSAR
2017

THE USE OF TASK-BASED LEARNING IN TEACHING STUDENTS' SPEAKING ABILITY AT THE FIRSTGRADE OF X IPS AT PHATTANASARTFOUNDATION SCHOOL, SONGKHLA THAILAND



Submitted in Partial Fulfilment of the Requirements for the Degree of Sarjana Pendidikan in English Education of the Faculty of Tarbiyah and Teaching Science of UIN Alauddin Makassar

UNIVERSITABYISLAM NEGERI



ENGLISH EDUCATION DEPARTMENT
TARBIYAH AND TEACHING SCIENCE FACULTY
ALAUDDIN STATE ISLAMIC UNIVERSITY OF MAKASSAR
2017

PERNYATAAN KEASLIAN SKRIPSI

Mahasiswi yang bertanda tangan di bawah ini:

Nama

: Rokeeyah Sangyanai

NIM

: 20400113198

Tempat/Tgl. Lahir

: Satun, Thailand/ 17 Mei 1994

Jur/Prodi/Konsetrasi

: Pendidikan Bahasa Inggris

Fakultas/Program

: Tarbiyah dan Keguruan

Alamat

: Kampus 1 UIN Alauddin Makassar

Judul

The Use of Task-based Learning in Teaching Students' Speaking Ability at the First Grade of X IPS at Phattanasart Foundation School, Songkhla Thailand.

Menyatakan dengan sesungguhnya dan penuh kesadaran bahwa skripsi ini benar adalah hasil karya sendiri. Jika di kemudian hari terbukti bahwa ia merupakan duplikat, tiruan, plagiat, atau dibuat oleh orang lain, sebagian atau seluruhnya, maka skripsi dan gelar yang diperoleh karenanya batal demi hukum.

Makassar, 18 Agustus 2017

Penyuşun

UNIVERSITAS ISLAM NEGE

Rokeeyah Sangyanai NIM: 20400113198

MAKASSAR

PERSETUJUAN PEMBIMBING

Pembimbing penulisan skripsi saudari, Rokeeyah Sangyanai NIM: 20400113198, Mahasiswi Jurusan Pendidikan Bahasa Inggris pada Fakultas Tarbiyah dan Keguruan UIN Alauddin Makassar, setelah dengan seksama meneliti dan mengoreksi skripsi yang bersangkutan dengan judul "The Use of Task-based Learning in Teaching Students' Speaking Ability at the First Grade of X IPS at Phattanasart Foundation School, Songkhla Thailand" memandang bahwa skripsi tersebut telah memenuhi syarat-syarat ilmiah dan dapat disetujui untuk diajukan ke sidang munaqasyah.

Demikian persetujuan ini diberikan untuk proses selanjutnya.

Samata-Gowa, 18 Agustus 2017

Pembimbing II

Pembimbing I

Dr. H. Abd. Muis Said, M.Ed. TESOL.

NIP. 19561231 199003 1 024

Indah Fadhilah Rahman, S.Pd.I., M.Hum.

NUPN. 9920100165

MAKASSAR

PENGESAHAN SKRIPSI

Skripsi yang berjudul "The Use of Task-based Learning in Teaching Students' Speaking Ability at the First Grade of X IPS at Phattanasart Foundation School. Songkhla Thailand". yang disusun oleh RokeeyahSangyanai, NIM: 20400113198, mahasiswi Jurusan Pendidikan Bahasa Inggris pada Fakultas Tarbiyah dan Keguruan UIN Alauddin Makassar, telah diuji dan dipertahankan dalam sidang munaqasyah yang diselenggarakan pada hari Jumat, tanggal 24 Agustus 2017 M, bertepatan dengan 2 Dzulhijjah 1438 H, dinyatakan telah dapat diterima sebagai salah satu syarat untuk menperoleh gelar Sarjana Fakultas Tarbyah dan Keguruan, Jurusan Pendidikan Bahasa Inggris (dengan beberapa perbaikan).

Samata - Gowa.

24 Agustus 2017 M. 2 Dzulhijjah 1438H.

DEWAN PENGUJI:

(SK Dekan No. 2081 Tertanggal 26 Mei 2017)

Ketua

: Dr. Hamka Ilyas, M.Th.I

Sekretaris

: St. Nurpahmi, S.Pd. M.PdSLAM NEG

Munagisy I

:Dr. Hj. Mardiana, M.Hum.

Munagisy II

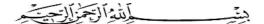
: Dr. Kamsinah, M.Pd.I.

Pembimbing I: Dr. H. Abd. Muis Said, M.Ed. TESOL. (

Pembimbing II: Indah Fadhilah Rahman, S.Pd.I., M.Hum (

Mengetahui: Dekan Fakultas Tarbiyahdan Keguruan UIN Alauiddin Makassar. //

ACKNOWLEDGEMENTS



Alhamdulillahirabbilalamin, the researcher would like to express her deepest gratitude to the Almighty Allah SWT who has been giving her Mercy, Blessing, Inspiration and Good Health all the time to conduct the writing of this thesis. Salam and Shalawat are delivered to the great prophet Muhammad SAW who has brought human from the darkness to the lightness.

During the writing of the thesis, the researcher received much assistance from a number of people, for their valuable guidance, correction, suggestion, advice and golden support. Without them, the writing of this thesis would never have been possible to complete. The researcher's family, her father (*AbdulrohimSangyanai*) and her mother (*IntanPandeeka*) who have given their endless love, always give support and all of their praying for the researcher. Thank you very much. Therefore, she would like to express the greatest thanks and appreciation for those people, they:

- 1. **Prof. Dr. H. Musafir Pabbari, M.S.,** as the Rector of UIN Alauddin Makassar.
- 2. **Dr. H. Muhammad Amri, Lc, M.Ag**as the Dean of Tarbiyah and Teaching Science Faculty of UIN Alauddin Makassar.
- 3. **Dr. Kamsinah, M.Pd.I.** and **SittiNurpahmi, S.Pd., M.Pd.,** as the Head and Secretary of English Education Department of Tarbiyah and Teaching Science Faculty of UIN Alauddin Makassar.

4. Dr. H. Abd. Muis Said, M.Ed. TESOL. and Indah Fadhilah Rahman, S.Pd.I., M.Hum. as researcher's consultants for their enthusiasm in encouraging, immense knowledge in guiding, and their patience to teach the researcher.

5. The researcher's especially indebted goes to the Headmaster of Phattanasart Foundation School Songkhla, Thailand, Laila Moodsem and to the English teacher of Phattanasart Foundation School, who had given their opportunity to conduct this research. The researcher would like to say a lot of thanks for their cooperation and participation during the completion of this research.

6. The researcher's classmates in English Education Department PBI 9.10 (Academic Year 2013) All friends who could not be mentioned here. Thanks for your friendship, togetherness and suggestion to the researcher.

7. Researcher's best friends, Jittima Madman and Sainah Chema for their support and solidarity. Researcher's best senior, Anggun Wicaksono, Arief, Hasrun, Abbas and Muhammad Fajar Sidiq for their support and always helping.

8. The researcher also gives her deepest appreciation for everybody who failed to be mentioned. Thanks for being a part of researcher's life.

Makassar, August 18, 2017

The researcher

Rokeeyah Sangyanai Nim: 20400113198

TABLE OF CONTENTS

	Page
COVER PAGE	i
PERNYATAAN KEASLIAN SKRIPSI	ii
PERSETUJUAN PEMBIMBING.	iii
PENGESAHAN SKRIPSI	iv
ACKNOWLEDGEMENTS	v
TABLE OF CONTENTS.	vii
LIST OF FIGURES.	ix
LIST OF TABLE.	X
LIST OF APPENDICES.	xi
ABSTRACT	
CHAPTER I. INTRODUCTION	
A. Background	
B. Problem Statement	
C. Research Objective UNIVERSITAS ISLAM NEGERI D. Research Significance	
E. Research Scope F. Operational Definition of Terms	8
F. Operational Definition of Terms	
A. Literature Review	
D : E: 1:	
C	
b. Some Pertinent Ideas	
1. General Concept of Speaking	
2. The Elements of Speaking	
B. Teaching Speaking	
C. Model of Teaching English	15

15
16
17
20
21
22-28
22
23
23
24
24
25
28
34-39
34
39
43-44
43
44
44 45 47
47
74

LIST OF FIGURES

		Page
Figure 1	Theoretical Framework	20
Figure 2	Research Design	22



LIST OF TABLES

		Page			
1	The Assessment of Pronunciation	28			
2	The Assessment of Grammar				
3	The Assessment of Vocabulary				
4	The Assessment of Accuracy and Fluency				
5	Classification of Speaking Score				
6	The rate percentage of score experimental class in pre-test	35			
7	The rate percentage of score controlled class in pre-test	35			
8	The rate percentage of score experimental class in post-test	36			
9	The rate percentage of score controlled class in post-test	36			
10	The mean score of experimental class and controlled class				
	in post-test	37			
12	Distribution the value of t-test and t-table in post-test	38			
	2 3 4 5 6 7 8 9 10	The Assessment of Vocabulary. The Assessment of Vocabulary. The Assessment of Accuracy and Fluency. Classification of Speaking Score. The rate percentage of score experimental class in pre-test The rate percentage of score controlled class in pre-test The rate percentage of score experimental class in post-test The rate percentage of score controlled class in post-test The mean score of experimental class and controlled class in post-test			



LIST OF APPENDICES

		Page
Appendix	1	The Research Instrument (Pre-test)
Appendix	2	The Research Instrument (Post-test)
Appendix	3	The Result of the Students Pre-Test in
		Experimental Class
Appendix	4	The Result of the Students Post-Test in
		Experimental Class
Appendix	5	The Result of the Students Pre-Test in Control Class 56
Appendix	6	The Result of the Students Post-Test in Control Class 57
Appendix	7	Score of Students' Pre-test and Post-test in
		Experimental Class
Appendix	8	Score of Students' Pre-test and Post-test in Control Class 59
Appendix	9	The Mean Score of Experimental and Controlled Class 60
Appendix	10	Standard Deviation of Experimental and Controlled Class 61
Appendix	11	The Significance Different
Appendix	12	Lesson Plan
Appendix	13	Documentations

MAKASSAR

ABSTRACT

Researcher : Rokeeyah Sangyanai

NIM : 20400113198 Department : English Education

Faculty : Tarbivah and Teaching Science

Title : The Use of Task-based Learning in Teaching Students'

Speaking Ability at the First Grade of X IPS at Phattanasart

Foundation School, Songkhla Thailand

Consultant I : Dr. H. Abd. Muis Said, M.Ed.TESOL.
Consultant II : Indah Fadhilah Rahman, S.Pd.I., M.Hum.

The research is about The Use of Task-based Learning in Teaching Students' Speaking Ability at the First Grade of X IPS at Phattanasart Foundation School, Songkhla Thailand. The problem statement of the research is How Effective is the Use of Task-based Learning in Teaching Students' Speaking Ability at the First Grade Students of X IPS at Phattanasart Foundation School, Songkhla Thailand. In addition, this research aims to; to identify the effectiveness of using Task-based Learning in teaching students' speaking ability at the first grade students of X IPS at Phattanasart Foundation School, Songkhla Thailand. The research designed used was quasi-experimental design. The study was conducted at the First Grade Students of X IPS at Phattanasart Foundation School, Songkhla Thailand.

The data were analyzed using descriptive statistic (frequency, mean score, and standard deviation) and inferential statistic (independent sample t-test). The significant difference between the experimental classed are shown through the collected data from the post-test. The more students were more active in speaking and they were not as shy as before. The result of the t-test also shown that Using Task-based leaning is effective in teaching students' speaking ability.

Based on the findings and discussion formulated in this research study, the following recommendations are hereby proposed. Using Task-based learning is effectiveness in teaching speaking. English teachers may use Task-based learning for a better speaking class.

The power of using this method is very interesting to attract the attention of students because using some activities makes students feel not bored while studying in the classroom and can help develop the four language skills in an integrated manner.

The weakness of this method there are many things that must be prepared by the teacher before coming to classes that take a long time to teach in the class because we have to dictate first before letting them speak and we must prepare an interesting picture.

CHAPTER I

INTRODUCTION

A. Background

Basically, there are four skills required in English teaching learning program. They are reading, speaking, listening and writing. Base on those skills, speaking is one of the most important skills in language learning. By speaking, we can convey information and ideas, and maintain social relationship by communicating with others. In the modern day communicating in foreign languages is important. English is one of the most important languages because is it the most widely spoken language globally. We use English to communicate on a daily basis in education, healthy care, business and technology. Bailey and Savage (1994) state that communication on a daily basics: listening and speaking is necessary basic skill that also leads learners to other reading and writing skills.

In addition, a large percentage of the world's language learners study English in order to be able to communicate fluently. It is stated by British Council's report (1998) that more than two billion people use English to communicate. Some people often think that the ability to speak a language is the product of language learning. They assumed that speaking is a crucial part of language learning process.

Many language learners regard speaking ability as the measure of knowing a language. That is why the main purpose of language learning is to develop proficiency in speaking and communicative efficiency. They regard speaking as

the most important skill they can acquire and asses their progress in terms of their accomplishments in spoken communication.

Speaking is a language skill that is developed in child life, which is produced by listening skill, and at that period speaking skill is learned. Based on Competence Based Curriculum speaking is one of the four basic competences that the students should gain well. It has an important role in communication. Speaking can find in spoken cycle especially in Joint Construction of Text stage (Departmen Pendidikan Nasional, 2004). In carrying out speaking, students face some difficulties one of them is about language its self. In fact, most of students get difficulties to speak because they always study about grammar and seldom to practice for speak in the classroom, they just study about theory not to practice themselves even though they have a lot of vocabularies and have written them well. The problems are afraid for students to make mistakes.

Speaking is the productive skill. It could not be separated from listening. When we speak, we produce the text and it should be meaningful. In the nature of communication, we can find the speaker, the listener, the message and the feedback. Speaking could not be separated from pronunciation as it encourages learners to learn the English sounds.

According to British Council's report (1998) the purpose shown above, in order to be able to gain these skills the learners must practice speaking more in the classroom in order to gain experience and more knowledge. The teacher should encourage learners to learn how to work with others and know to solve problem among themselves. Learners should be able to make their own judgment and be

able to express thoughts and feelings, be able to give an opinion and be able to apply these things into real-life.

It is widely acknowledge that currently speaking learning in Thailand is not successful despite studying for many years. One of the problems, which lead to lack of success in English learning in Thailand, is that the classroom environment is overly stressful for learners. A British Council expert in teacher education in Thailand, Moutford (1986) points out some serious problems of language teaching in Thailand such as the dry teaching style and overly concern on grammar details, inappropriate texts that are not related to learners, and not giving learners a chance to interact with each other in classroom. Another problem is that class activities do not support enough language speaking practice. Bolt's 1986 study (as cited in Muangyot, 2010) found that in traditional classroom most activities focused on grammar and reading more than listening and speaking. Teachers generally use too much Thai in English classroom and do not use enough creative activities that stimulate learning. A study performed by the Ministry of Education (2002) over a period of ten years found that the communication level of foreign language learners was inadequate to perform research, study technology and communicate effectively. Another aspect was that learners did not feel confident enough to speak up in classroom settings, which led to problems in communication.

The researcher has observed that the teaching of speaking in the first grade Student of X IPS at Phattanasart Foundation School, Songkhla Thailand, has not been effective because the students are not able to communicate in English

successfully. According to Miss Khoneetah Doloh, a personal conversation with researcher, English teacher of the first grade Student of X IPS at Phattanasart Foundation School found that teachers do not provide classroom instruction that leads students to have an opportunity to communicate as in real-life situations. Another issue is that teachers usually ask students to repeat sentences after them with little or not thinking involved. Teachers focus on grammar formation and rules rather than practicing actual speaking activities. Due to these issues, and in consideration of the importance of teaching and learning English, the researcher is interested in using task-based learning activities to improve English speaking skill.

Task-based learning offers the student an opportunity to do exactly this. The primary focus of classroom activity is the task and language is the instrument which the students use to complete it. The task is an activity in which students use language to achieve a specific outcome. The activity reflects real life and learners focus on meaning; they are free to use any language they want. Playing a game, solving a problem or sharing information or experiences, can all be considered as relevant and authentic tasks. In TBL an activity in which students are given a list of words to use cannot be considered as a genuine task. Nor can a normal role play if it does not contain a problem-solving element or where students are not given a goal to reach. In many role plays students simply act out their restricted role. For instance, a role play where students have to act out roles as company directors but must come to an agreement or find the right solution within the given time limit can be considered a genuine task in TBL.

According to Jane Willis (1996), task-based learning (TBL) is typically based on three stages. The first of these is the pre-task stage, during which the teacher introduces and defines the topic and the learners engage in activities that either help them to recall words and phrases that will be useful during the performance of the main task or to learn new words and phrases that are essential to the task. This stage is followed by what Willis calls the "task cycle". Here the learners perform the task (typically a reading or listening exercise or a problem-solving exercise) in pairs or small groups. They then prepare a report for the whole class on how they did the task and what conclusions they reached. Finally, they present their findings to the class in spoken or written form. The final stage is the language focus stage, during which specific language features from the task and highlighted and worked on. Feedback on the learners' performance at the reporting stage may also be appropriate at this point.

Based on the background above, this research is concentrated to search about "The Use of Task-based Learning in Teaching Students' Speaking Ability at The First Grade of X IPS at Phattanasart Foundation School, Songkhla Thailand".

MAKASSAR

B. Research Problems

Related to the previous background, the researcher formulates research questions as follows:

- 1. Is using Task-based Learning effective in increasing students' speaking ability at the first grade students of X IPS at Phattanasart Foundation School, Songkhla Thailand?
- 2. To what extent is using Task-based Learning effective in increasing students' speaking ability at the first grade students of X IPS at Phattanasart Foundation School, Songkhla Thailand?

C. Research Objectives

Based on the research questions above, the objective of the study are to find out:

- 1. To find out whether using Task-based Learning is effective in increasing students' speaking ability at the first grade students of X IPS at Phattanasart Foundation School, Songkhla Thailand.
- 2. To find out the extent to which using Task-based Learning is effective in increasing students' speaking ability at the first grade students of X IPS at Phattanasart Foundation School, Songkhla Thailand.

D. Research Significances

The research is expected to give significant contributions, they are:

1. Theoretical Significance

This research is expected to be valuable information and contribution for the teaching and learning process. Task-based learning (TBL) is typically based on three stages. The first of these is the pre-task stage, during which the teacher introduces and defines the topic and the learners engage in activities that either help them to recall words and phrases that will be useful during the performance of the main task or to learn new words and phrases that are essential to the task. It is expected to be worthwhile information to improve teaching English in speaking ability.

2. Practical Significance

a. For Students

The researcher also expects all of the students can enjoy when they learn to speak English by using TBL and it can present happy and fun situation at the class. So, the students can increase their skill in speaking.

b. For Teacher

By this research, the researcher hopes that it can help the teacher to improve students' achievement; it is expected to give alternative contribution and information about the technique in teaching speaking especially in task-based for the Senior High School.

c. For the next researcher

This researcher is expected to be able to give significance to the other researcher as a reference for further studies on similar topic.

E. Research Scope

The scope of this research is focused on the using task-based and use speaking test in form of task-based in teaching the speaking ability of the first grade student of X IPS of Phattanasart Foundation School, Songkhla Thailand. The researcher used spoken test as the instrument for collecting data. Researcher

gived picture about jobs to students. The other hand, the students be explain what they see in this picture. The researcher is not taken all of the first grade students, but the researcher taken 2 classes as the subject of this research.

F. Operational Definition of Terms

1. Student

Student is a learner or someone who attends an educational institution. Is a person who is learning something. Students can be children, teenagers, or adults who are going to school, but it may also be other people who are learning, such as in college or university.

2. Speaking Ability

Speaking is an act of making vocal sounds. We can say that speaking means to converse, or expressing one's thoughts and feelings in spoken language. To speak often implies conveying information. It may be from an informal remark to a scholarly presentation to a formal address.

Ability is the quality or state of being able; power to perform, whether physical, moral, intellectual, conventional, or legal; capacity; skill or competence in doing; sufficiency of strength, skill, resources, etc.; in the plural, faculty, talent. Speaking Ability is the skill or competence in producing or reproducing a message or messages into spoken language.

3. Task-Based Learning Activities

Task-based learning offers the student an opportunity to do exactly. The primary focus of classroom activity is the task and language is the instrument which the students use to complete it. The task is an activity in which students use language to achieve a specific outcome. The activity reflects real life and learners focus on meaning; they are free to use any language they want. Playing a game, solving a problem or sharing information or experiences, can all be considered as relevant and authentic tasks.



CHAPTER II

REVIEW OF RELATED LITERATURE

This chapter outlines about the related findings, literature review, teaching speaking, models of teaching speaking, theoretical frameworks, and hypothesis.

A. Literature Review

The researcher will discuss the literature review of this research. It consists of some previous related studies and some pertinent ideas. For more detail information, the explanations as follow:

- 1. Previous Finding
- a. Meta Nur Utaminingsih (2013) reported her research about *Improving Students' Speaking Ability through Story Board Game*. One of the language skills which important was speaking. Speaking as one of language skill which is being taught in school, has become the main concern for teacher. Teacher of English should be able to find some methods to develop students' skill, especially in speaking. Teacher mostly spends much time to find an appropriate method to encourage the students so that their speaking ability will be significantly improved.
- b. Kesda Thanghun (2012) reported her research about *Using of Task-Based Learning to Develop English Speaking Ability*. This study examined the effectiveness of task-based learning on Prathom Suksa 5 students' English speaking ability at Klongbanprao School. This study observed the students' behavior while doing tasks. And also explored students' perceptions towards the use of task-based learning in the classroom.

- c. Andi Widdaya Sofyana (2015) reported her research about *Task Based Language Teaching in Improving Students' Speaking Skill through Cartoon Story Maker*. This research goal were to know the implementation of TBLT in improving students' speaking skill through cartoon story maker and to know the students' improvement on speaking skill by implementation Task-based Language Teaching through cartoon story maker. In sustaining the research result, two types of data are collected; qualitative data that derived from observation and interview towards the students and the teacher as well.
- d. Richard (in Nunan, 1992) provides characteristics of communicative competence including: a) knowledge of grammar and vocabulary of the language, b) knowledge of rule of speaking e.g., knowing how to begin and end conversation, knowing what topics that can be talked about in different types of speech events, knowing which address forms should be used with different persons one speak to and in different situations, c) knowledge of how to use and respond to different types of speech acts such as request, apologies, thanks, and invitation, and d) knowledge of how to use language appropriately.

As the conclusion of researcher, the findings of some researchers above describe that using Task-based learning especially in conducting materials in English can make students learn, achieve, and get the goals easily. Two of four researches above are same with this research because this research used Task-based learning. However, all of the researches above have differences with this research. This research will use a picture as the method in speaking

teaching process. The students did write sentences from picture. It helped the students to be more creative and try to find out the main idea or important information to describe the picture by speaking.

Spoken language is the most familiar form of language that is used by members of society in order to build relation. As a means of communication, spoken language fundamentally occurs within a context. In some social contexts, spoken language is used as the dominant form of communication (Burns and Joyce, 1997:13). In addition, Burns and Joyce state that even in other contexts where written language is given 'more status,' such as in educational context, spoken language is still needed.

Mastering the spoken language is not merely mastering its articulation and forms. The ultimate aim of mastery of spoken language is to communicate. This means that mastery of rule of speaking and conversational skill is necessary. In other words, the students must be able to use English for either interactional or transactional purposes. Therefore, the students must be taught about the acceptable expression of language functions and formulaic expressions when opening, responding, and terminating a conversation. For this reason, the teachers of English need to use teaching techniques by which the students can be involved in the communication actively.

2. Some Pertinent Ideas

a. General Concept of Speaking

1) Definition of Speaking

Speaking in foreign language is not as easy as speaking in our mother tongue. It is obvious that in order to be able to speak in foreign language, it is necessary to know a certain amount of grammar and vocabulary. (Martyn Bygate, 1987:3)

According to Bygate (1987), speaking can be seen as skill based on these basics: motor perceptive skills and interaction skills.

Speaking know how they can speak well because of their linguistic knowledge. There are some linguistic knowledge like; genre knowledge, discourse knowledge, pragmatic knowledge, grammar, vocabulary and phonology (Thornbury, 2000)

2) Purpose of Speaking

Informative speaking seeks to inform. Its goal is that the listeners understand something in the same way that the speaker understands that subject. In this way, the speaker is sharing meaning and ways of understanding. Actuation speaking seeks to get people to act, to perform in some way. In practice this can be easy for simple actions and hardest of all for actions that the person may not normally undertake. In this way, actuation speaking can be considered to be the ultimate in persuasive speaking.

In its more difficult form, actuation may well be preceded by other forms of speaking, as you need people to understand, agree with a judgment and even change what they believe before they will take the actions you propose.

To conclude our example, academics engage in actuation speaking when they persuade those holding the purse strings to provide the precious cash that is needed to pursue their research.

b. The Elements of Speaking

Speaking is making use words in ordinary voice, uttering words, knowing and being able to use language; expressing one in words; making speech. While skill is the ability to do something well. Therefore, we can infer that speaking is the ability to make use of words or a language to express oneself in an ordinary voice. In short, the speaking skill is to perform the linguistics knowledge in actual communication. The ability functions to express our ideas, feeling, thoughts, and need orally (Hornby, 1995). WERSITAS ISLAM NEGERI

B. Teaching Speaking

Teaching and learning process of English in Senior High School is based on the school based curriculum. The latest approach stressed that the language is acquired through communication. The basic language assumptions are: a. Language as a mean of communication is used to express meaning grammatically. b. Learning a foreign language is how to communicate using that language itself as a target language, writing or orally. They are supported by the elements of the target language.

Speaking is an interactive task and it happens under real time processing constraints. It means that they will be able to use words and phrases fluently without very much conscious thought. Effective speakers need to be able to process language in their own heads and put it into coherent order so that it comes out in forms that are not only comprehensible, but also convey the meanings that are intended. One of the reasons for including speaking activities in language lessons is to help students familiar with oral use of language in English conversation. Speaking activities provide exercise opportunities in real life speaking in the safety classroom.

C. Models of Teaching English

Average person who want learn English language, most certainly they have same reason. It is can speak English. So, they learn English language to try speaking English. Usually, failure of learn speaking cause bore situation in the class, unattractive, less fun and silent in the class.

D. Task-based Learning UNIVERSITAS ISLAM NEGERI

Task-based learning is a different way to teach languages. It can help the students by placing her in a situation like in the real world. A situation where oral communication was essential for doing a specific tasks. Task-based learning has the advantage of getting the student to use her skills at her current level. To help develops language through its use. It has the advantage of getting the focus of the student toward achieving a goal where language becomes a tool, making the use of language a necessity.

E. Strengths and weaknesses of Task-based learning

Strengths of TBL approach:

Task based language learning offers a lot of advantages as it is communication based and allows the learners to transfer previously acquired knowledge to new communicative contexts (Nunan, 1989). It encourages the learner to emerge as a language user. It intends to engage the language learner in a meaning focused language usage (Breen, 1989 as cited in Ellis, 2009).

- 1. Task based learning helps learners to interact spontaneously.
- 2. Automaticity.
- 3. Task based learning gives language learner opportunity to learn vocabulary.
- 4. Provides essential conditions for language learning.
- 5. Maximises scope for communication.
- 6. Experiential learning.

Weaknesses of TBL approach: ITAS ISLAM NEGERI

- 1. Task Difficulty
- 2. Mismatch between the learners' and teachers' perception.
- 3. Authenticity of tasks.
- Outcome.
- 5. Linguistic deficiency.
- 6. Learners' perception.
- 7. Learners' needs neglected.
- 8. Diverse classes.

- 9. Fundamental issues unresolved.
- 10. Theoretical objections to task based learning.

F. How to improve speaking

You are unlikely to learn to speak a new language perfectly, but perfection should not be your goal. Your main goal should be effective communication. I am not perfect in any of the languages that I speak, but I can communicate, and whenever I communicate in another language I'm satisfied. I also know from experience that my ability to speak and to pronounce well will only improve with time, as long as I remain alert to what I hear and read, and how I use the language.

Here are the steps I take when trying to improve my oral skills:

1. Listen a lot

Search our language libraries on LingQ for content, find items that interest you and download them. Transfer them to your phone or MP3 player and study on the go, wherever you are, and whenever you have the time. Just listen and listen. You will start with short, easier content and graduate to longer more interesting content. Just keep doing it. Ideally listen to material where you also have the transcript so that you have a better chance of understanding it.

2. Read a lot

Reading, and especially saving words and phrases from your reading at LingQ, is the best way to increase your vocabulary. To express yourself you need words. To communicate you need to understand what the other person is saying, and this requires even more words. Reading and LingQing will give you the vocabulary you need to become a confident speaker. The combination

of reading and speaking will enable your brain to become used to the new language, and this will build up your potential to speak well.

3. Imitate

Listening when combined with reading will fill your brain with phrases you recognize and will eventually be able to use. You may want to imitate out loud the odd word or phrase, even as you are listening. This is sometimes referred to as shadowing. But you need even more practice at getting the words out. Listen a few minutes to content for which you have the transcript, and where you like the voice and the way the person speaks. After listening, read the same text out loud trying to imitate the way the person speaks. Focus on the rhythm and intonation. Don't worry about words that you mispronounce, get the rhythm and flow. Do this over and over.

4. Write

Writing is a great way to start producing the language. You may not really feel like writing much at first. The dictation function at LingQ is a great way to get into the writing habit. You will only be writing out the words and phrases that you have saved. Hopefully that will give you the confidence to write more. Submit your writing for correction at LingQ if you want. The main thing, however, is to write to get used to expressing things in the language, without the pressure of speaking with someone.

5. Record yourself

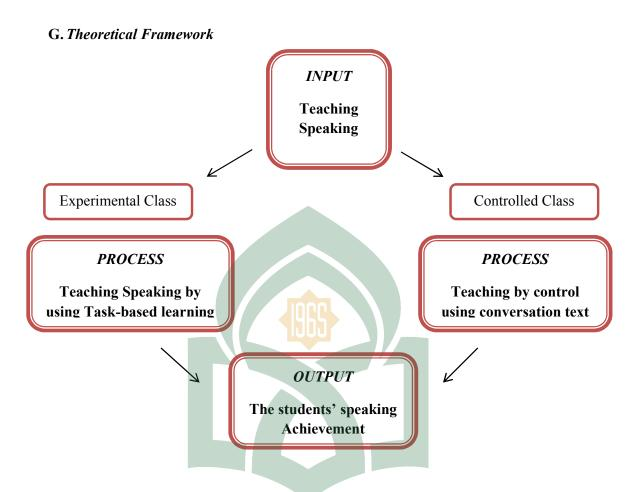
Use of words is more important than pronunciation. However, we all like to work on getting closer to the pronunciation of the native speaker, although we

won't quite get there. In order to work on pronunciation, you can practice recording yourself every now and again, perhaps once or twice a month but not too often. Find content of interest at LingQ, listen to the audio, then read the same content out loud and record yourself. Listen for the differences. This is your chance to work on specific sounds. It is important to notice the words that you mispronounce and then try to notice these sounds when listening to the language. If you can notice them, you will have a better chance of pronouncing them correctly.

6. Speak

If you can find someone to speak to where you live, that is great. However, there are many online sites, as well as LingQ, where you can find native speakers to speak with. Don't worry about your mistake, even encourage your partner not to correct you while you speak. Our tutors at LingQ send learners a conversation report with a list of words and phrases that caused trouble. This report can be imported as a lesson. The main thing, however, is to speak more and more, ideally on subjects of mutual interest to you and your native speaker partner.

MAKASSAR



The diagram above consists of three, such as input, process, and output;

Input : Teaching speaking.

Process: Experimental class is the implementation as presentation of the input in the classroom, teaching speaking by using task-based leaning. The researcher gives the picture to the students and asked the students' about picture.

Control class is the implementation as presentation of the input in the classroom, by using conversation text. The students would

make a sentence about simple past and present by according to the instructions during The Task-based learning.

Output: The students' speaking achievement.

H. Hypothesis

Base on the theoretical assumption above, the researcher formulates the hypothesis as follow:

- H₀ :The use of Task-based learning is effective in teaching the students' speaking ability at the first grade students of X IPS at Phattanasart Foundation School.
- H₁ :The use of Task-based learning is not effective in teaching the students' speaking ability at the first grade students of X IPS at Phattanasart Foundation School.



CHAPTER III

RESEARCH METHOD

This chapter deals with research method, population and sample, variables and instrument, data collection procedures, data analysis techniques and statistic procedures.

A. Research Design

The research design used quasi-experimental design (the Pre-Test-Post-Test non-equivalent group design). In executing this research, the researcher used pretest and post-test design in both experimental and controlled class. It would aim to find out of using Task-based learning to improve the Students' Speaking Ability. The treatment conducted after the pre-test. To get the significant effectiveness by comparing the pre-test and the post test result the research design would be present as follow:

	Group Pre-Test Treatment Post-Test
	E UNIVERSITAS ISLAM NEGERI 0_1 0_2 0_3 0_4 0_4
Where:	MAKASSAR
E	= experimental class
C	= controlled class
0_1	= Pre-Test in experimental class
0_2	= Post-Test in experimental class
0_3	= Pre-Test in controlled class
0_4	= Post-Test in controlled class
X	= Treatment
	(Cohen Manion and Morrison 2007:

(Cohen, Manion, and Morrison, 2007: 283).

B. Research Population and Sample

1. Population

The population of this research taken from the first grade students of X at Phattanasart Foundation School, Songkhla Thailand. The total number of population was 67 students which consist of three classes they are one IPA class, two IPS classes. IPA class has 23 students. IPS class has 44 students.

2. Sample

The total number of the students was 30 of IPS classes. The sample was taken by using purposive sampling, the researcher called students' names in chronological order. The researcher purposely used two classes as the sample. These classes divided into experimental and controlled class. The researcher used 15 students as the sample of the research with students as experimental class in X IPS 1 and 15 students as controlled class in X IPS 2. The reason for taking these classes as the sample was based on recommendation of the English teacher of Phattanasart Foundation School that this class is easier to be observed.

C. Research Setting

1. Location

The research activities were conducted at Phattanasart Foundation School, Sadao, Songkhla, Thailand.

Phattanasart Foundation School consists of 3 levels:

- 1. A'nu'ban, is a level equivalent to kindergarten (TK).
- 2. Pa'tom suksa, which is the same level with elementary school (SD)

3. Mattayom suksa, which is equivalent to junior high and high school level consisting of grade 1 to grade 6

The Phattanasart Foundation School consists of 47 classes with a total of 1,340 students from all levels and 92 teachers.

2. Time of Implementation

The study lasted approximately 1 Month (4 weeks) starting from January 10, 2017 to February 10, 2017

D. Research Variable

This research had two different variables, namely independent variable and dependent variable. Independent variable is the use of Task-based learning activities and dependent variable the students' speaking ability.

E. Research Instruments

The instrument used in this research are:

1. Test

The measurements of speaking competence, the researcher used pre-test and post-test. The speaking test can be used to test skill such as fluency in a foreign language. In this research, the researcher used speaking test for the pre and post-test not only to measure the students' speaking skill, but also to get the data. There are five components assessed in oral test, such as: grammar, vocabulary, pronunciation, fluency, and comprehension. Arikunto (1997:138) says that test is sequence of question or exercise, which is used to measure skill, knowledge, intelligence and ability of individual or group.

2. Observation sheet

The guidelines consists of a list of the students' activities that be observed during learning process. It identifies Task-based learning can overcome the students' problem and improving students' to their participant in the class.

The researcher did an observation. Researcher used observations because want to know the first year students activities in speaking ability in the speaking class. On the observation the researcher provided the observation checklist as the instrument for collecting data. There are two kinds of observation list or checklist. Those are provided for observing the students activities in speaking by using task-based learning and the teachers' activities during the English teaching learning process.

F. Data Collecting Procedures

In collecting data, the researcher used two instrument i.e. observation sheet and test, pre-test and post-test. The types of data collection consist of quantitative data in which the instrument used was test and qualitative data in which the instrument used was observation sheet. The way to take data are as follows:

1. Pre-test

Pre-test was given in the first meeting before the teaching learning process on 10 January 2017 in the pre-test, the students' was invited to introduce themselves in front of class. This pre-test activity is one of type classroom speaking performance, which is belongs to the monolog categories. The

researcher gives basic question about themselves for students. Then, while pre-test the researcher was seen the reaction of other students' responses. This pre-test has aim to know how the students' speaking ability. While those pre-test activities the researcher was observe their pronunciation, grammar, vocabulary, fluency and comprehension it is related to the aspects of speaking that state in Chapter III (see page 27), then the researcher was observe in the form of teachers' field notes.

2. Treatment

Treatment is the way in teaching students' ability in speaking by using Task-based Learning. After giving the pre-test the students taught by using Task-based Learning. The treatment was taken place within 6 meetings and it takes 1x40 minutes for each class.

The procedure of treatment:

- a) Experimental Class
 - 1. The first meeting (10 January 2017, Jobs) see appendix I
 - a. The researcher greeted the students.
 - b. Students respond the researcher greeting.
 - c. The researcher asked the students to introduce themselves.
 - d. The researcher gave the students pre-test.
 - 2. The second meeting (13 January 2017, Jobs) see appendix I
 - The researcher gave the correct answer from pre-test to the students.
 - b. The researcher asked the students to speaking.

3. The third meeting (17 January 2017, Jobs)

- a. The researcher asked the students about Task-based learning.
- The researcher gave the students materials about Task-based learning.
- c. The researcher explained the materials about Task-based learning.

4. The fourth meeting (20 January 2017, Jobs)

- a. The researcher derided the students into the groups.
- b. The researcher presented example about Task-based learning.
- c. The researcher gave the topic to the group.
- d. The researcher instructed the students to discussion about them topic.

5. The fifth meeting

a. The students came forward to explain what they got from topic.

6. The sixth meeting

a. The students made sentences about nouns around the classroom.

UNIVERSITAS ISLAM NEGERI

7. The seventh – eight meeting

- a. The researcher administered the post-test to the students.
- b. The students described what they got in this picture.

b) The Controlled Class

In this class the researcher taught the students using conventional method like the English teacher of the class used. It aims to find out the impact of implementing the conventional method in experimental class by comparing the pre-test result of the both class.

3. Post-test

Post-test was given in the last meeting after several sessions of teaching learning process. The purpose was to find out whether there is improvement or not after the teaching program and to identify how significant the changes are before and after the treatment is being applied.

The post-test was conducted in 50 minutes.

G. Data Analysis Techniques

The researcher used two techniques. They are:

1. Quantitative Data

The quantitative data was obtained from the result of the test (achievement data) that was carried out at the end of the cycles. In terms of the achievement data, the analysis is follows:

a. Scoring and classifying the students' speaking ability as suggested by Heaton (1988). Here are the detail of the explanation above with its criteria:

Table 3.1.
The Assessment of Pronunciation

Classification	Score	Criteria
Very Good	5VI /	Pronunciation is lightly influenced by mother
		tongue. A few minor grammatical and lexical
		errors but most utterances are correct.
Good	4	Pronunciation is still moderately influenced by
		mother tongue but no serious phonological errors.
		A few grammatical and lexical errors but only
		one or two major error causing confusion.
Average	3	Pronunciation influenced by the mother tongue
		but only a few serious phonological errors.
		Several grammatical and lexical errors, some of
		which cause confusion.
Poor	2	Pronunciation seriously influenced by mother
		tongue with errors causing a breakdown. Many

		"basic" grammatical and lexical errors.		
Very poor	1	Serious pronunciation errors as well as many 'basic" grammatical and lexical errors. No evidence of having mastered any of the language skills and areas practiced in the course		

(Arikunto, 2013)

Table 3.2. The Assessment of Grammar

Classification	Score	Criteria			
Very Good	5	Make few noticeable errors of grammar and			
		word order			
Good	4	Occasionally makes grammatical of word order			
		errors which do not, however obscure meaning.			
Average	3	Makes frequent errors of grammar and word			
		order which occasionally obscure meaning.			
Poor	2	Grammar and word order errors make			
		comprehension difficult. Must often rephrase			
		sentence or restrict him to basic pattern.			
Very poor	1	Errors in grammar and word order as severe as to			
		make speech virtually unintelligible.			

(Arikunto, 2013)

Table 3.3.
The Assessment of Vocabulary

	· ·				
Score	Criteria				
5	Has to make an effort at time to search for words.				
	Nevertheless, smooth delivery on the whole and				
UNIVI	only a few unnatural EGERI				
4	Although he has to make an effort and search for				
	words, there are not too many unnatural pauses.				
	Fairly smooth delivery mostly. Occasionally				
1.4	fragmentary but succeeds in conveying the				
IVI A	general meaning. Fair range of expression.				
3	Has to make an effort for much of the time. Often				
	has to search for the desired meaning. Rather				
	halting delivery and fragmentary. Range of				
	expression often limited.				
2	Long pauses while he searched for the desired				
	meaning. Frequently and halting delivery. Almost				
	gives up making the effort at times limited range				
	of expression.				
1	Full of long and unnatural pauses. Very halting				
	and fragmentary delivery. At times gives up				
	making the effort. Very limited range of				
	5 UNIVI 4 M A 3				

	expression.			
•	•	 • •	2012	

(Arikunto, 2013)

Table 3.4.
The Assessment of Accuracy and Fluency

Classification	Coore	Critaria				
Classification	Score	Criteria				
Very Good	5	The speaker's intention and general meaning are				
		fair clear. A few interruption by the listener for				
		the sake of clarification are necessary				
Good	4	Most of what the speaker says is easy to follow.				
		His attention is always clear but several				
		interruptions are necessary to help him to convey				
		the message or seek clarification				
Average	3	The listener can understand a lot of what is said,				
		but he must constantly seek clarification. He				
		cannot understand and then with considerable				
		effort by someone who is used to listening to the				
		speaker.				
Poor	2	Only small bits (usually short sentence and				
		phrase) can be understood and then with				
		considerable effort by someone who is used to				
		listening to the speaker hardly anything of what is				
		said can be understood.				
Very poor	1	Even the listener make a great effort interrupts,				
		the speaker is unable to clarify anything he seems				
		to have said.				

(Arikunto, 2013)

b. Classifying the students' score of pre- test and post test score of the students

by using this category.

Table 3.5.
Classification of Speaking Score

No	Score	Criteria
1	4.01-5.00	Very Good
2	3.01-4.00	Good
3	2.01-3.00	Average
4	1.01-2.00	Poor
5	0.00-1.00	Very Poor

c. Computing the frequency and the rate percentage of the students' scores.

$$P = \frac{f}{N} x 100\%$$

Where:

P = Rate Percentage

f = Frequency of the correct answer

N = The total number of students

(Gay, 1981)

The data collected through test was analyzed mainly using descriptive statistic (mean score), and inferential statistic (t-test). The following statistic formulas cited by Arikunto (2010) are supposed to be used if only the data calculated manually.

d. This formula was used to know the mean score of the students' achievement:



 $\bar{\mathbf{x}}$: Mean Score A K A S S A R

X: The sum of all the score

N : the number of subject (students)

e. To find out standard deviation of the students' score in pre-test and post-test by applying formula below:

$$SD = \frac{\sqrt{\sum x^2 - (\sum X)^2}}{N-1}$$

Where:

SD = Standard deviation

X = The sum of all score

 X^2 = The sum square of all score

N = Total number of students

(Gay, 1987:361)

f. To find out the significant differences between the score of pre-test and post-test by using the formula:

$$t = \frac{1}{\sqrt{\frac{\$1 + \$2}{n1 + n2 - 2}} \left(\frac{1}{n1} + \frac{1}{n2}\right)}$$

Where:

t = test of significance

 $x \bar{1}$ = mean score of experimental group $\bar{1}$

 \overline{x} = mean score of controlled group

S1 = sum square of experimental group

S2 = sum square of controlled group Λ

n1 = number of students of experimental group

n2 = number of students of cotrolled group

(Gay, 1981:327)

33

g. The result of the t test were compared with t-table to see if there was a

significant difference between the experimental class and controlled class on

the other hand, the experiment was effective or not.

T table >t test= Effective

T table <t test= Not effective

(Gay, 2006: 346)

2. Qualitative Data

The qualitative data was taken from observation checklist being applied during the treatment in each cycle. Qualitative data is the data which in sentence forms that involve the information about learning activities, creativities, understanding, enthusiastic and interactive.



CHAPTER IV

FINDINGS AND DISCUSSION

This chapter described the findings and the discussion of this research. In the findings section, the researcher showed all the data which she collected during the research. In the discussion section, the researcher analyzed and discussed all the data in the finding section. The researcher compared the data between pre-test and post-test. The problem statements of this study were also answered in this section.

A. Findings

The findings of the research were based on the result of the data analysis used speaking test to collect the data. The data were collected from 30 students of X IPS at Phattanasart Foundation School which consisted of two groups, they are IPS 1 and IPS 2. The test consisted of pre-test and post-test. The pre-test was given to find out the initial students' ability in bio data test and the post-test was given to find out the improvement of the students' ability in speaking skills after given the treatment. And findings of study deal with the percentage rate of the students' score obtained from the test to find the mean score, standard deviation, test of significance, and hypothesis testing.

1. The Classification of Students' Pre-Test in Experimental Class and Controlled Class.

Table 4.1
The rate percentage of score experimental class in Pre-Test

1.	The rate percentage of score experimental class in Fre-rest							
No.	Classification	Score	Frequency (f)	Percentage (%)				
1.	Very Good	17-20	0	0%				
2.	Good	13-16	0	0%				
3.	Average	9-12	2	10%				
4.	Poor	5-8	13	90%				
5.	Very Poor	0-4	0	0%				
Total			15	100%				

Table 4.1 above shows the rate percentage and frequency of the students' experimental class in pre-test, the students' got neither very good nor good. 2 (10%) students got average score, 13 (90%) students got poor score.

Table 4.2
The rate percentage of score controlled class in Pre-Test

No.	Classification	Score	Frequency (f)	Percentage
	LINII\/EDG	ITAC ICI A	MINECEDI	(%)
1.	Very Good	17-20		0%
2.	Good	13-16	0	0%
3.	Average	9-12		5%
4.	Poor	5-8	5 A1 K	80%
5.	Very Poor	0-4	3	15%
Total			15	100%

Table 4.2 above showed the rate percentage and frequency of the students' controlled class in pre-test, the students' got neither very good nor good. 1 (5%)

student got average score, 11 (80%) students got poor score, 3 (15%) students got very poor score.

Based on the table 4.1 and 4.2 above, it can be concluded that the rate percentage in pre-test of experimental class was higher than in the controlled class. None of students got very good and good score of experimental class and controlled class.

2. The Classification of Students' Post-Test Scores in Experimental Class and Controlled Class.

Table 4.3
The rate percentage of score experimental class in Post-Test

	The rate percentage of score experimental class in 1 ost-1 est						
No.	Classification	Score	Frequency (f)	Percentage (%)			
1.	Very Good	17-20	0	0%			
2.	Good	13-16	1	5%			
3.	Average	9-12	13	90%			
4.	Poor	5-8	1	5%			
5.	Very Poor	0-4	0	0%			
Total	UNI	/ERSITAS	15 S ISLAM NEGERI	100%			

Table 4.3 above showed that in post-test, the students got neither very good, there were 1 (5%) student got good, 13 (90%) students got average score, 1 (5%) student got poor score. None of the students got very poor.

Table 4.4
The rate percentage of score controlled class in Post-Test

No.	Classification	Score	Frequency (f)	Percentage (%)
1.	Very Good	17-20	0	0%
2.	Good	13-16	0	0%
3.	Average	9-12	9	70%

4.	Poor	5-8	6	30%
5.	Very Poor	0-4	0	0%
Total			15	100%

Table 4.4 above shows the rate percentage and frequency of the students' controlled class in post-test, the students' got neither very good and good score. 9 (70%) students got average score, 6 (30%) students got poor score. None of the students got very poor score.

Based on the table 4.3 and 4.4 above, it can be concluded that the rate percentage in post-test of experimental class was higher than the rate percentage in pre-test of controlled.

3. The Mean Score and Standard Deviation of Experimental Class and Controlled Class.

After calculating the result of the students score, the mean score and standard deviation or both classes be presented the following table:

Table 4.5 M NEGERI
The mean score of experimental class and controlled class in post-test

Class	Mean Score	Standard Deviation
Experimental	K A S S A	1.73
Controlled	9.13	1.30

The table above shows that, the mean score of experimental class in post-test was (10.33) and the standard deviation of experimental class was (1.73), while the mean score of controlled class in post-test was (9.13) and its standard deviation was (1.30). It means that, the mean score of controlled class was lower than mean score of experimental class.

The significance score between experimental class and controlled class can be known by using t-test. The result of t-test can be seen in table 4.6 as follows:

Table 4.6
Distribution the value of t-test and t-table in post-test

Variable	t-test value	t-table value		
Post-test	2.186	2.048		

The table above shows that t-test value was higher than t-table. The result of the test shows there was significant difference between t-table and t-test (2.048< 2.186), it means that t-table was lower than t-test.

The result of the t-test statistical analysis shows that there was significant difference between the experimental class and controlled class with got different treatment, even though different both of them was not high enough. The statement was proved by the t-test value (2.186) which higher than t-table value (2.048), at the level of significance 0.05 and the degree of freedom $(N_1 + N_2) - 2 = (15 + 15) - 2 = 28$. So the null hypothesis (H_0) was rejected and alternative hypothesis (H_1) was accepted.

4. Test of Hypothesis

The alternative hypothesis would be accepted if the t-test is higher than t-table and the null hypothesis rejected. While, if the t-test is smaller than t-table, the null hypothesis is accepted and rejected the alternative hypothesis.

The result of data analysis was the t-test value (2.186) was higher than the t-table value (2.048). Based on the result, hypothesis test showed as. H₀ was rejected and H₁ was accepted. In other words, the use of power of two in

describing pictures was effective to enhance the second grade students' speaking skill

H₁ was accepted,
$$t_{-test} > t_{-tabl\ e} df$$
, (1- α)
 $t_{-2.186} > t_{-2.048} (1 - 0.05)$

B. Discussion

Task-based learning is an education process that aims to help students see meaning in the academic material. Using task-based leaning, students are able to connect the subject materials with the context of their daily life. It means the subject materials should go along with daily need. It uses a variety of learning activities to increase their understanding of a subject.

This research related of previous findings, Andi Widdaya Sofyana (2015) conducted the result of the study that was aimed to answer. This research goal were to know the implementation of TBLT in improving students' speaking skill through cartoon story maker and to know the students' improvement on speaking skill by implementation Task-based Language Teaching through cartoon story maker. In sustaining the research result, two types of data are collected; qualitative data that derived from observation and interview towards the students and the teacher as well. On the other hand, the quantitative data that derived from the test result; pre-test and post-test result. Then those data analyzed by the researcher by using statistical analysis to know the final result of the implementation TBLT in improving students' speaking skill through cartoon story maker in the CAR.

The conclusion of the above is that Andi Widdaya Sofyana effective filter hypothesis is very good to apply in school because it can help teachers in the learning process and also to know the extent to which students understand the subjects given by the teacher. The result of this study shown, that the use of Task-based learning in teaching students' speaking ability was effective same with the research related of previous findings above.

The researcher found the applied Task-based learning was effective in enhancing the students' speaking ability, the researcher was discussed the students' improvements in speaking. Before the students were treated by applying task-based leaning, the result of the students in experimental group of this research shown that the students' speaking skill was still low. It was approved by the result of pre-test, there were got neither very good. 2 (20%) students got good score, 13 (80%) students got average score. Based on the data analysis there were significant improvement of the students' post-test of experimental class from 15 students, where there were 4 (20%) students got very good, 10 (70%) students got good score, 1 (10%) student got average score. None of the students got poor and very poor.

This finding related with the theory of Freeman (1986) that activating the learners' imagination will aid learning. The classification from very poor to very good in experimental class with the criteria had been proposed by Heaton (1989) in previous chapter is the way to determine students' achievement in speaking. The data had been showed that in pre-test no student got very good.

It was so different with post-test that some of them got higher than the score in pre-test.

The researcher concluded that used Task-based learning can increase the students' speaking ability and overcome the students' problem in speaking English. The goals have been achieved because the students' achievements and performance increased from the pre-test to the post-test. Then, it gave much contribution toward in English learning. It may bring the learning process to be more dynamic of interesting as well.

This study examined the effectiveness of task-based learning on X IPS students' English speaking ability at Phattanasart Foundation School. This study observed the students' behavior while doing tasks. And also explored students' perceptions toward the used of task-based learning in the classroom.

The findings from the post-test of the experimental in the study showed that. Using task-based learning could improve the students' English speaking. The result from the present study is consistent with those of Jeon and Hahn (2006) that task-based learning improved their English. This explains that Willis's (1998) principles of task-based learning provide students with the opportunities to use language creatively. And task-based learning enhances the language proficiency of the learners.

This method was better for everyone. Besides, this method had strength and weakness. For more detail, the researcher would explain as follows;

The strength of using this method was very attractive in getting the students' attention because of using the several activities make the students

felt no bored while studying during the classroom and can help develop all four language skills in an integrated way.

The weakness of this method was there many that must be prepared by the teacher before coming to the classroom that needed long time to teach in the classroom because we have to dictate first before let them speak and we have to prepared interesting picture.



CHAPTER V

CONCLUSION AND SUGGESTION

This chapter consists of two sections. The first section deals with the conclusion and the second one deals with suggestion.

A. Conclusion

- 1. From the discussion in the previous chapter, it can be concluded that using Task-based learning can increase the students' ability in speaking English. The students' mastery in speaking before using Task-based learning is overage. It is different from the students' mastery after using Task-based learning in learning speaking. It can be found in students post-test. The score was higher than the pre-test. Used of Task-based learning in learning activity contributed to the students' more effective in teaching speaking.
- 2. The strength of using this method was very attractive in getting the students' attention because of using the several activities make the students felt no bored while studying during the classroom and can help develop all four language skills in an integrated way.
- 3. The weakness of this method was there many that must be prepared by the teacher before coming to the classroom that needed long time to teach in the classroom because we have to dictate first before let them speak and we have to prepared interesting picture.

B. Suggestions

Based on the conclusion above, the researcher proposes the following suggestions:

- 1. The teacher should make the class be interesting and enjoyable. Here, the use of Task-based learning or help students see meaning in the academic materials, they are studying by connecting academies subject with the context of their daily lives, contributed to motivate and stimulus the students' ability speaking.
- 2. Teacher should pay attention to the increasing of students' activities in the class. Let the students explore their potential and their ability.

The researcher would like to give a suggestion to the teachers of English that this method was very useful to teach speaking or even practicing speaking inside the classroom however there were many method to be used in teaching learning process, but using picture dictation was only an alternative method of teaching speaking that could overcome your problem while teaching English especially for teaching speaking such as; students were difficult in expressing their idea and students less motivated.

Finally, the researcher realizes that there are still many shortages in her thesis, so the researcher really expects the criticism and suggestions for the improvement. Thus, the researcher also hopes this thesis can be a meaningful contribution for the teacher of English as well as students and further researcher.

BIBLIOGRAPHY

- Andi Widdaya Sofyana. Task Based Language Teaching in Improving Students' Speaking Skill Through Cartoon Story Maker. 2010.
- Arikunto, Suharsimi. *Prosedur Penelitian Suatu Pendekatan Praktik*. Jakarta: Rineka Cita. 2013.
- Bailey, K., & Savage, L. *New ways in teaching speaking*. Alexandria, VA: TESOL. 1994.
- Brown, H.D. *Language Assessment Principles and Classroom Practices*. United Stated of America: Library of Congress Cataloging. 2004.
- Burns, A. & Joyce, H. *Focus on Speaking*. Sydney: Macquire University Press. Collins Cobuild English Language Dictionary. 1997.
- Bygate, Martyn. Language Teaching: Speaking. New York: Oxford University Press. 1987.
- Byrne, D. Focus on The Classroom. 1998. Retrieved from http://www.amazon.com/Focus-Classroom-Selected-Donn-Byrne/dp/0906149878. (20 May 2016).
- Depdikbud. Petunjuk Pelaksanaan Proses Belajar Mengajar dan Petunjuk Pelaksanaan Sistem Penilaian. Jakarta: DEPDIKBUD. 1985.
- Ellis, R. *Task-based language learning and teaching*. Oxford: Oxford University Press. 2003.
- Gay, L.R. Education Research: Competencies for analysis and Application. Second Edition; London: A. Bell & Howel Company. 1981.
- Hearil. Improving The Speaking Skill of The First Year Students Through Cooperative Learning With Talking Chips Method of SMAN 11 Makassar. Thesis of UIN. 2011.
- Hornby, A. S. Oxford advanced learner's dictionary of current English. New York, NY: Oxford University Press. 1995.
- Kesda Thanghun. *Using of Task-Based Learning to Develop English Speaking Ability*. 2012.

- Meta Nur Utaminingsih. *Improving students' speaking ability through story board game*. 2013.
- Mountford, A. *Teaching and learning English in Thailand*: some problems and remedies. *PASAA*, 16 (2), 1-9. 1986.
- Muangyot, N. Development of English listening-speaking skills and self-confidence through task-based learning on tourism of expanding level students (Unpublished master's Thesis). Chiang Mai University, Chiang Mai, Thailand. 2010.
- Richard-Amato, P. A. Making It Happen: from Interactive to Participatory Language Teaching: Theory and Practice, 2nd ed. New York: Longman. 2003.
- Rubin, J. (2011). "A review of second language listening comprehension research", *The Modern Language Journal*. From http://www.google.com/url?sa=t&rct=j&q=&esrc=s&source=web&cd=1 &cad=rja&ve d=0CDgQFjAA&url=http%3A%2F%2Fjan.ucc.nau.edu%2Fjgc%2F512%2Flistening _rubin.pdf&ei=rfxtUfjbOMGMrQffsYDoBw&usg=AFQjCNH739PrdsF Jozd7QCsXRf FtpMZ_2A&sig2=NbjwrOP3NIbCDtnZCHlHWA. Retrieved (20 May 2016).
- Nunan, D. *Task-based language teaching*. Cambridge, UK: Cambridge University Press. 2004.
- The Ministry of Education. The Basic Education Core Curriculum. The Office of Basic Education Commission Press, 2002, NEGERI
- Thornbury, Scott. *How to Teach Speaking*. New York: Longman. 2000.
- Willis, J. A flexible framework for task-based learning. Oxford, UK: Addison Wesley Longman. 1996.

Appendix I: Instrument of Pre-test

Directions: Listen carefully to interview questions then answer.

- 1. When is your birthday?
 - a. How old are you?
 - b. What day is today?
- 2. What are you going to do on your birthday?
 - a. Who...with? Where?
- 3. How many people are there in your family?
 - a. Who are they?
- 4. How many brothers and sisters do you have?
 - a. How ole are they?
- 5. Where do you live?
 - a. Where is your house?
- 6. How do you go to school? PRITAS ISLAM NEGERI
 - a. How long does it take?
- 7. Is there a 7-11 near your house?
 - a. How many of them?
- 8. What does your father do for work?
 - a. Where does he work?
- 9. What does your mother do for work?
 - a. Where does she work?
- 10. What is your dream?

Appendix II: Instrument



- a. What do you think about this picture?
- b. What are they?
- c. What are they doing?
- d. Could you mention nouns around them?



- a. What do you think about this picture?
- b. What are they?
- c. What are they doing?
- d. Could you mention nouns around them?



- a. What do you think about this picture?
- b. What are they?
- c. What are they doing?
- d. Could you mention nouns around them?



- a. What do you think about this picture?
- b. What are they?
- c. What are they doing?
- d. Could you mention nouns around them?



- a. What do you think about this picture?
- b. What are they?
- c. What are they doing?
- d. Could you mention nouns around them?



- a. What do you think about this picture?
- b. What are they?
- c. What are they doing?
- d. Could you mention nouns around them?



- a. What do you think about this picture?
- b. What are they?
- c. What are they doing?
- d. Could you mention nouns around them?



- a. What do you think about this picture?
- b. What are they?
- c. What are they doing?
- d. Could you mention nouns around them?



- a. What do you think about this picture?
- b. What are they?
- c. What are they doing?
- d. Could you mention nouns around them?




- a. What do you think about this picture?
- b. What are they?
- c. What are they doing?
- d. Could you mention nouns around them?

APPENDIX III. The Result of the Students Pre-Test in Experimental Class X IPS 2

No	Name	Pronunciation	Grammar	Vocabulary	Accuracy&Fluency	Score
1	Boosro Billeh	1	2	2	1	6
2	Amad Yapak	1	2	2	1	6
3	Harachat Sendakan	2	2	2	1	7
4	Zalman Ritto	1		1	2	6
5	Yusof Kareemee	1	1	2	1	5
6	Balasan Madsaman	2	3	3	2	10
7	Mareena Masman	2	2	2	1	7
8	Mawamas Chevhoh	2	1	2	1	6
9	Atchakanya Bilalee	2 UNIVERSIT	AS ISLAN	2 NEGERI	2	8
10	Fatem Za		2	2	2	7
11	Wanwipha Nopparat	M A K	A S S	A R	1	6
12	Wanlaya Taelah	2	2	3	2	9
13	Sirikwan Paikoaw	2	1	1	2	6
14	Asreena Prasawan	2	1	1	1	5
15	Sirikanya Duerama	2	2	2	1	7
	Total	25	26	29	21	101

APPENDIX IV. The Result of the Students Post-Test in Experimental Class \$X\$ IPS 2

No	Name	Pronunciation	Grammar	Vocabulary	Accuracy&Fluency	Score
1	Boosro Billeh	2	2	2	2	8
2	Amad Yapak	2	3	2	2	9
3	Harachat Sendakan	3	3	2	2	10
4	Zalman Ritto	3	3	2	2	10
5	Yusof Kareemee	2	2	3	2	9
6	Balasan Madsaman	3	4	/_4	4	15
7	Mareena Masman	2	3	3	2	10
8	Mawamas Chevhoh	2	3	2	3	10
9	Atchakanya Bilalee	3	3	3	3	12
10	Fatem Za	UNIVERSITA	AS ISLAM	NEG ² RI	3	11
11	Wanwipha Nopparat	3	3	3	2	11
12	Wanlaya Taelah	M Å K	A 3 S	$\mathbf{A}^{3}\mathbf{R}$	3	12
13	Sirikwan Paikoaw	3	2	3	2	10
14	Asreena Prasawan	2	3	2	2	9
15	Sirikanya Duerama	2	2	3	2	9
	Total	Total 37		40	36	155



APPENDIX V. The Result of the Students Pre-Test in Control Class


X IPS 1

No	Name	Pronunciation	Grammar	Vocabulary	Accuracy&Fluency	Score
1	Phuwanat Jittrong	1	1	1	1	4
2	Yussarin Abdulsoma	2	3	3	2	10
3	Sarayut Daraman	1	1	1	1	4
4	Anan Hayeesamaae	2		2	2	8
5	Arzan In	1	Inni	2	1	5
6	Kornnipa Benman	1	2	2	2	7
7	Saroh Sanreem	1	1	1	1	4
8	Thanaporn Sakdoono	2	2	2	2	8
9	Teerada Baimud	2	2	2 NECEDI	1	7
10	Furinut Inman		2		2	6
11	Mayuree Phonsawat				1	5
12	Siranee Jittrong	2	A P C	2	1	6
13	Supaporn Madliad	2	2	2	2	8
14	Amita Thongkliang	1	2	2	1	6
15	Arisa Madprasit	1	2	2	1	6
	Total	21	25	27	21	94

APPENDIX VI. The Result of the Students Post-Test in Control Class


X IPS 1

No	Name	Pronunciation	Grammar	Vocabulary	Accuracy&Fluency	Score
1	Phuwanat Jittrong	2	2	2	2	8
2	Yussarin Abdulsoma	3	3	3	2	11
3	Sarayut Daraman	2	2	2	2	8
4	Anan Hayeesamaae	2		3	2	9
5	Arzan In	2	1002	2	1	7
6	Kornnipa Benman	2	3	2	2	10
7	Saroh Sanreem	2	2	2	3	8
8	Thanaporn Sakdoono	3	3	3	2	11
9	Teerada Baimud	2	2	2	2	8
10	Furinut Inman		AS ISLAM	NEG ₂ RI	2	8
11	Mayuree Phonsawat	2-	2	3	2	9
12	Siranee Jittrong	M 2 K	A 35 8	A ₃ R	2	10
13	Supaporn Madliad	2	3	3	2	10
14	Amita Thongkliang	2	3	2	2	9
15	Arisa Madprasit	2	3	3	3	11
	Total	32	37	37	31	137




APPENDIX VII
Score of Students' Pre-test and Post-test in Experimental Class

No	Nama	Pre To	est	Post Test		IMPROVEMENT
110	Ivania	Score (X)	X ₁ ²	Score (X)	X ₁ ²	IVII KO V EIVIEI (I
1	Boosro Billeh	6	36	8	64	
2	Amad Yapak	6	36	9	81	
3	Harachat Sendakan	7	49	10	100	
4	Zalman Ritto	6	36	10	100	
5	Yusof Kareemee	5	25	9	81	
6	Balasan Madsaman	10	100	15	225	
7	Mareena Masman	7	49	10	100	
8	Mawamas Chevhoh	6	36	10	100	
9	Atchakanya Bilalee UN	8 VERSITAS	SLÆM NI	12 GERI	144	
10	Fatem Za	7	49	11	121	
11	Wanwipha Nopparat	A K A	36	A R	121	
12	Wanlaya Taelah	9	81	12	144	
13	Sirikwan Paikoaw	6	36	10	100	
14	Asreena Prasawan	5	25	9	81	
15	Sirikanya Duerama	7	49	9	81	
	TOTAL	101	707	155	1643	



APPENDIX VIII
Score of Students' Pre-test and Post-test in Control Class

No	Nama	Pre Test		Post Test		IMPROVEMENT
110	Ivama	Score (X)	X ₂ ²	Score (X)	X ₂ ²	IVII KOVENIENI
1	Phuwanat Jittrong	4	16	8	64	
2	Yussarin Abdulsoma	10	100	11	121	
3	Sarayut Daraman	4	16	8	64	
4	Anan Hayeesamaae	8	64	9	81	
5	Arzan In	5	25	7	49	
6	Kornnipa Benman	7	49	10	100	
7	Saroh Sanreem	4	16	8	64	
8	Thanaporn Sakdoono	8	64	11	121	
9	Teerada Baimud UN	7 VERSITAS I	SLAM NI	8 GERI	64	
10	Furinut Inman	6	36	8	64	
11	Mayuree Phonsawat	./ 5. ^ K ^	25	9. I	81	
12	Siranee Jittrong	6	36	10	100	
13	Supaporn Madliad	8	64	10	100	
14	Amita Thongkliang	6	36	9	81	
15	Arisa Madprasit	6	36	11	121	
	TOTAL	94	632	137	1275	



APPENDIX IX

The Mean Score of Experimental and Controlled Class

A. Experimental Class

1. Pre-test

$$\overline{X}_1 = \underline{\Sigma X}_N$$

$$\overline{X}_{1=\frac{101}{15}}$$

$$\overline{X}_1 = 6.73$$

A. Control Class

1. Pre-test

$$\overline{X}_{2} = \underline{\Sigma X}_{N}$$

$$\overline{X}_2 = \underline{94}_{15}$$

$$\overline{X}_{2} = 6.27$$

2. Post-test

$$\overline{X}_1 = \underline{\Sigma X}_N$$

$$\overline{X}_{1} = \underline{155}_{15}$$

$$\overline{X}_{1} = 10.33$$

2. Post-test

$$\overline{X}_2 = \underline{\Sigma X}_N$$

$$X_2 = \frac{137}{15}$$

$$\overline{X}_2 = 9.13$$

UNIVERSITAS ISLAM NEGERI



APPENDIX X

Standard Deviation of Experimental and Controlled Class

A. Experimental Class

$$SD = \frac{\sqrt{\sum x^2 - (X)^2}}{N-1}$$

D = Standard Deviation

 Σ = Total Row Score

N = Total Number of the Students

1. Pre Test

$$SD = \frac{\sqrt{\sum x^2 - (\sum x)^2}}{N-1}$$

$$= \frac{\sqrt{707 - \frac{(101)^2}{15}}}{15-1}$$

$$SD = \frac{\sqrt{\sum x^2 - (\sum X)^2}}{N-1}$$

$$\sqrt{1643 - \frac{(155)2}{15}}$$

UNIVERSITAS ISLAM NEGERI

= 1.39

B. Controlled Class

1. Pre Test


$$SD = \frac{\sqrt{\sum_{i=1}^{X^2 - (\sum_{i} X)^2} N}}{N-1}$$

$$=\frac{\sqrt{632-\frac{(94)^2}{15}}}{15-1}$$

$$SD = \frac{\sqrt{\sum x^2 - (\sum X)^2}}{N-1}$$

$$=\frac{\sqrt{1275-\frac{(137)^2}{15}}}{15-1}$$

$$= 1.30$$



APPENDIX XI

The Significance Different

1. t-Test

 t_{test}

2.186

$$\overline{X}_{1} - \overline{X}_{2}$$

$$\sqrt{\left(\frac{S_{1} + S_{2}}{n_{1} + n_{2} - 2}\right)\left(\frac{1}{n_{1}} + \frac{1}{n_{2}}\right)}}$$
Where: $S_{1} = X_{1}^{2} - \frac{(X_{1})^{2}}{N}$

$$= \frac{1643 - \frac{(155)^{2}}{15}}{41.33}$$

$$= \frac{3^{2} + b^{2} = c^{2} = c^{2}}{\sqrt{\left(\frac{S_{1} + S_{2}}{n_{1} + n_{2} - 2}\right)\left(\frac{1}{n_{1}} + \frac{1}{n_{2}}\right)}}$$

$$= \frac{10.33 - 9.13}{\sqrt{\frac{41.33 + 23.73}{15 + 15 - 2}|\frac{1}{15} + \frac{1}{15}|}}$$
UNIVERSITAS ISLAM NEGERI
$$= \frac{1.2}{\sqrt{(232)(0.13)}}$$

$$= \frac{1.2}{\sqrt{30316}}$$


$$= \frac{1.2}{0.349}$$

2. t- Table

For level of significance (D) = 0.05

Degree of freedom (df) = $(N_1 + N_2) - 2 = (15 + 15) - 2 = 28$

t - Table = 2.048



APPENDIX XI

	Level of Significance for two-tailed test						
Df	0,5	0,2 0,1 0,05 0,02 0,01					
	Level of Significance for one-tailed test						
	0,25	0,1	0	0,025	0,01	0.005	
1	1.000	3.078	6.314	12.706	31,821	63.657	
2	0.816	1.886	2.920	4.303	6.965	9.926	
3	0.765	1.638	2.353	3.183	4.541	5.841	
4	0.741	1.533	2.132	2.776	3.747	4.604	
5	0.727	1.476	2.015	2.571	3.365	4.032	
6	0.718	1.440	1.943	2.447	2.143	3.707	
7	0.711	1.451	1.895	2.365	2.998	3.499	
8	0.706	1.397	1.860	2.306	2.896	3.355	
9	0. 703	1.383	1.833	2.262	2.821	3.250	
10	0.700	1.372	1.812	2.226	2.764	3.169	
11	0.697	1.363	1.769	2.201	2.718	3.106	
12	0.695	1.356	1.782	2.179	2.681	3.055	
13	0.694	1.350	1.771	2.160	2.650	3.120	
14	0.692	1.345	1.761	2.143	2.624	2.977	
15	0.691	1.341	1.753	2.331	2.604	2.947	
16	0.690	1.337	1.746	2.120	2.583	2.921	
17	0.689	1.333NIV	ER\$!7408 IS	LA2/110EGE	RI 2.567	2.898	
18	0.688	1.330	1.734	2.101	2.552	2.878	
19	0.688	1.328	_ 1.729	2.093	2.539	2.861	
20	0.687	1.325	1.725	2.086	2.528	2.845	
21	0.686	1.323	1.721	2.080	2.518	2.831	
22	0.686	1.321	1.717	2.074	2.505	2.819	
23	0.685	1.319	1.714	2.690	2.500	2.807	
24	0.685	1.318	1.711	2.640	2.492	2.797	
25	0.684	1.316	1.708	2.060	2.485	2.787	
26	0.684	1.315	1.706	2.056	2.479	2.779	
27	0.684	1.314	1.703	2.052	2.473	2.771	
28	0.683	1.313	1.701	2.048	2.467	2.763	
29	0.683	1.311	1.699	2.045	2.462	2.756	

30	0.683	1.310	1.697	2.042	2.457	2.750
40	0.681	1.303	1.684	2.021	2.423	2.704
60	0.679	1.296	1.671	2.000	2.390	2.660
120	0.677	1.289	1.658	2.890	2.358	2.617



LESSON PLAN

Subject : English

Course Unit: Senior High School

Level : First Grade students of X IPS

Time : 8 x 40 minutes

A. Standard competence

Oral communication uses an appropriate language manner fluently and correctly in interactional discourse.

B. Basic competence

When the topic as the material are given, the students are expected:

- 1. The students are able to telling the topic orally after listening a test speaking.
- The students are able to find out the generally description about the topic given.

 UNIVERSITAS ISLAM NEGERI

C. Indicator

- 1. The students are able to practice in speaking in front of the class.
- 2. The students are able to describe the topic given.

D. Main material

- 1. The first main material are about the related to task-based learning, how they understanding and how to response them.
- 2. The second main material are about giving information.

E. Learning activities

1. Pre-test

- a) The researcher gives saying the greeting friendly to the students when entering to the classroom.
- b) The students respond the teacher greeting.
- c) The researcher ask the students to introduce their self.
- d) The researcher gives the students a test speaking about "Jobs"
- e) The researcher ask the students to speaking.

2. Treatment

The procedure of treatment are present as follow;

- a) The researcher asks students about Task-based learning. It is a warming up for students before into material.
- b) The researcher gives the students material about "Task-based learning" UNIVERSITAS ISLAM NEGERI
- c) The researcher explain the material about "Task-based learning"
- d) The researcher give example about "Task-based learning":
 - 1. Please tell, what do you know about this picture?
 - 2. Describe it this picture!

3. Post-test

After the treatment, the researcher will give post-test to know the effective in improving speaking ability of the first grade students of X IPS at

Phattanasart Foundation School through the some procedure in the pretest. The topic is about Task-based learning.


F. Media of the study : Picture

G. Evaluation

Speaking test

1. Pre-test







UNIVERSITAS ISLAM NEGERI

ALAUDDIN M A K A S S A R

















CURRICULUM VITAE



Rokeeyah Sangyanai was born on May 17, 1994 in Satun, Thailand. She is the second daughter she has two sisters and one brother. In 2000, she started her education in SD Ban Prik Tai School, Songkhla, Thailand and graduated in 2007. She continued her study at SMP and SMA Phattanasart Foundation School, Songkhla, Thailand and graduated in 2013. At the same year, she was accepted as a student of

English Education Department of Tarbiyah and Teaching Science Faculty of

Alauddin State Islamic University of Makassar 2013 – 2017.

