## DEVELOPING MODALITY MATERIALS DEALING WITH 2013 CURRICULUM OF THE EIGHTH GRADE IN JUNIOR HIGH SCHOOL 2 SUNGGUMINASA, GOWA



A Thesis Submitted in Partial Fulfillment of the Requirements for the Degree of Sarjana Pendidikan in English Education Department of Tarbiyah and Teaching Science Faculty of UIN Alauddin Makassar

> By: <u>FADILLAH SYAM</u> UNIVReg. Number: 20400113056

ENGLISH EDUCATION DEPARTMENT TARBIYAH AND TEACHING SCIENCE FACULTY ALAUDDIN STATE ISLAMIC UNIVERSITY MAKASSAR 2017

#### PERSETUJUAN PEMBIMBING

Pembimbing penulisan skripsi saudari Fadillah Syam, NIM: 20400113056 mahasiswa Jurusan Pendidikan Bahasa Inggris pada Fakultas Tarbiyah dan Keguruan UIN Alauddin Makassar, setelah meneliti dan mengoreksi secara seksama skripsi yang bersangkutan dengan judul " *Developing Modality Materials Dealing with 2013 Curriculum of the Eighth Grade in Junior High School 2 Sunguminasa, Gowa*" memandang bahwa skripsi tersebut telah memenuhi syarat-syarat ilmiah dan dapat disetujui ke sidang munaqasah.

Gowa, 18 Agustus 2017

Pembimbing I

Pembimbing II

Dr. Hj. Djuwairiah Ahmad, M. Pd., M. TESOL.

NIP. 19700619 199403 2 001

Dahniar S. Pd., M. Pd. NUPN. 9920100353

iii

#### PENGESAHAN SKRIPSI

Skripsi yang berjudul "Developing Modality Materials Dealing with 2013 Curriculum of the Eighth Grade in Junior High Scholl 2 Sungguminasa, Gowa" yang disusun oleh Fadillah Syam, NIM : 20400113056 Mahasiswa Jurusan Pendidikan Bahasa Inggris pada Fakultas Tarbiyah dan Keguruan UIN Alauddin Makassar, telah diuji dan dipertahankan dalam siding munaqasyah yang diselenggarakan pada hari Kamis, 24 Agustus 2017 bertepatan dengan 2 Dzulhijjah 1438 H dan dinyatakan dapat diterima sebagai salah satu syarat untuk mendapatkan gelar Sarjana Pendidikan (S.Pd.) pada Fakultas Tarbiyah dan Keguruan Program studi Pendidikan Bahasa Inggris dengan beberapa perbaikan.

Samata, 24 Agustus 2017 M.

	2 Dzulhijjah 1438 Ӈ.
	DEWAN PENGUJI
	(SK Dekan No.1806 Tertanggal 23 Agustus 2017)
Ketua	: Dr. Kamsinah, M.Pd.I.
Sekretaris	: Sitti Nurpahmi, S.Pd., M.Pd.
Munaqisy I	: Dr. H. Abd. Muis Said, M.Ed. TESOL (
Munaqisy II	: Dr. H. Erwin Hafid, Lc, M.Th.I., M.Ed.
Pembimbing I	: Dr. Hj. Djuwairiah Ahmad, M.Pd., M.TESOL
Pembimbing II	: Dahniar, S.Pd., M.Pd.

iv

Disahkan oleh Dekan Fakultas Tarbiyah dan Keguruan UIN Alauddin Makassar //

aman Dr. H. Muhammad Amri, Lc., M. Ag

NIP.197301202003121001

## PERNYATAAN KEASLIAN SKRIPSI

Mahasiswa yang bertanda tangan dibawah ini:

Nama	: Fadillah Syam
NIM	: 20400113056
Tempat/Tgl. Lahir	: Makassar, 23 September 1994
Jur/Prodi/Konsentrasi	: Pendidikan Bahasa Inggris
Fakultas/Program	: Tarbiyah dan Keguruan
Alamat	: Bumi Tamalanrea Permai Blok J No.257
Judul	: "Developing Modality Materials Dealing with 2013 Curriculum of the Eighth Grade in Junior High School 2 Sunguminasa, Gowa"

Menyatakan dengan sesungguhnya dan penuh kesadaran bahwa skripsi ini adalah benar hasil karya sendiri. Jika dikemudian hari terbukti bahwa ini merupakan duplikat, tiruan, plagiat, atau dibuat oleh orang lain, sebagian atau seluruhnya, maka skripsi dan gelar yang diperoleh karenanya batal demi hukum.

Gowa,

Penyusun,

<u>Fadillah Syam</u>

NIM: 20400113056

## ACKNOWLEDGEMENT

## داينيا في الح مراج

Alhamdulillahi Rabbil Alamin, the researcher would like to express her deepest gratitude to the almighty Allah SWT, the only provider, the most merciful who gives His guidance, inspiration and good healthy for all time to conduct the writing of this thesis. Also *shalawat* and *salam* are always delivered to our great Prophet Muhammad SAW who has brought us from the darkness to the lightness.

During the writing of the thesis, the researcher received much assistance from a number of people, for their valuable guidance, correction, suggestion, advice and golden support. Without their assistance, the writing of this thesis would have never been possibly completed. Therefore, the researcher would like to express the greatest thanks and appreciation for those people, especially to:

- The researcher's father, H. Syafruddin Syam,S.H., and her lovely mother Rini Irawati who always pray, encourage, educate, and provide countless material supports, so that, she could finish this thesis writing and her study in UIN Alauddin Makassar.
- 2. **Prof. Dr. Musafir Pababbari, M.Si.** The Rector of State Islamic University Alauddin Makassar. **A K A S S A R**
- Dr. H. Muhammad Amri, Lc., M.Ag. The Dean and all of the staffs of Tarbiyah and Teaching Science Faculty of Alauddin State Islamic University of Makassar.

- 4. **Dr. Kamsinah, M.Pd.I**. The Head of English Education Department, Tarbiyah and Teaching Science Faculty of Alauddin State Islamic University of Makassar.
- 5. Sitti Nurpahmi, S.Pd., M.Pd. The Secretary of English Education Department, Tarbiyah and Teaching Science Faculty of Alauddin State Islamic University of Makassar and all of the staffs of her.
- The researcher's consultants, Dr. Hj. Djuwairiah Ahmad, M.Pd., M.TESOL., and Dahniar, S.Pd., M.Pd., who have helped, guided, and supported the researcher during the writing of her thesis.
- 7. All of the lecturers of Tarbiyah and Teaching Science Faculty of Alauddin State Islamic University of Makassar for their guidance during her study.
- 8. The Headmaster of SMPN 2 Sungguminasa, Gowa, thank you for your good respond to this research.
- The English Teacher of Eighth Grade SMPN 2 Sungguminasa, Gowa,
   Fitriani, S.Pd. who accepted and helped the writer in the school.
- 10. The Eighth Grade students SMPN 2 Sungguminasa, Gowa who already support the writer on her research. Thank you for your cooperation.
- 11. The researcher's team in this project, Reski Amaliah, Husni Mubarak, Asyrah, Nurilmiah, and Raodhatul Jannah for their support and assistance during the accomplishing of this thesis.
- 12. The researcher's classmates in English Education Department, PBI 3 and 4 in Academic Year 2012.

13. All of the people around the researcher's life who could not mention one by one by the researcher that have given a big inspiration, motivation, spirit and do'a to her.

vi

The researcher,

Fadillah Syam

The researcher realizes that the writing of this thesis is far from perfect. Remaining errors are the writer's own; therefore, constructive criticisms and suggestions will be highly appreciated. May all our/the efforts are blessed by Allah SWT. *Aamiin*.

MAKASS

Α

## LIST OF CONTENTS

COVER PAGE	i
PERNYATAAN KEASLIAN SKRIPSI	ii
PERSETUJUAN PEMBIMBING	iii
PENGESAHAN SKRIPSI	iv
ACKNOWLEDGEMENT	v
TABLE OF CONTENTS	viii
LIST OF FIGURE AND TABLES.	. X
LIST OF APPENDIX	xi
ABSTRACT	xii
CHAPTER I INTRODUCTION	1
A. Background	1
B. Research Problem	4
C. Research Objectives	5
D. Research Significance	5
E. Research Scope and Delimitation	7
F. Operational Definition of Term	8
CHAPTER II REVIEW OF RELATED LITERATURES	10
A. Previous Related Research Findings	10
B. Some Pertinent Ideas	12
C. Theoretical Framework	13
CHAPTER III RESEARCH METHOD.	15
A. Research Method	15
B. Development Model	16
C. Research Subject	18
D. Types of Data	19
E. Research Instruments	19
F. Data Collecting Procedures	19
G. Try Out	20
H. Data Analyzing Technique	20

CHAPTER IV FINDINGS AND DISCUSSION	22
<ul><li>A. Findings</li><li>B. Discussion</li></ul>	22 46
CHAPTER V CONCLUSIONS AND SUGGESTIONS	44
<ul><li>A. Conclusions</li><li>B. Suggestions</li></ul>	50 52
BIBLIOGRAPHY	53
APPENDIXES	54
CURRICULUM VITAE	72



## LIST OF FIGURES AND TABLES

	Page
FIGURE 1. Theoretical Framework	14
FIGURE 2. The ADDIE's Model	16
<b>TABLE 3.1</b> Result of Questionnaire Part A	23
<b>TABLE 3.2</b> Result of Questionnaire Part B	25
<b>TABLE 3.3</b> Result of Questionnaire Part C	29



## LIST OF APPENDIXES

	Page
APPENDIX 1. Questionnaire	54
APPENDIX 2. Blueprint ( Teaching Material Design)	59
APPENDIX 3. Rubrics (Expert, Teacher, and Student)	62





#### ABSTRACT

Thesis Title	:	Developing Modality Materials Dealing with 2013
		Curriculum of the Eighth Grade in Junior High School 2
		Sunguminasa, Gowa
Year	:	2017
Researcher	:	Fadillah Syam
<b>Consultant I</b>	:	Dr. Hj. Djuwairiyah Ahmad, M.Pd., M. TESOL.
<b>Consultant II</b>	:	Dahniar, S. Pd., M. Pd.

This research aimed to develop Modality materials based on 2013 curriculum of the Eighth Grade Student at SMPN 2 Sungguminasa, Gowa. Based on the preliminary study on May 2016, teachers still did not understand about the implementation of the 2013 curriculum. There are still many obstacles faced by teachers in implementing the 2013 curriculum. *First*, the 2013 curriculum does not fit all schools for instance, uninadequate school assistance and different intakes of students such as, school in city is different from school in countryside. *Second*, the syllabus has a national principles so that the teacher does not have the authority to make their mark. *Third*, the lack of teachers' competence toward the implementation of the 2013 curriculum. They do not have many specialized trainings dealing with it. *Forth*, related with both student's book and teacher's.

The research design used in this study was Research and Development (R & D). The development model used was ADDIE model. It consists of Analysis, Design, Development, Implementation, and Evaluation. The procedures included analysing materials needed by students, designing the blueprint, developing the materials through the syllabus of 2013 curriculum. The product was tried out to the eighth grade students at SMPN 2 Sungguminasa, Gowa. Type of data obtained in this study is only qualitative. The instruments used in this study were questionnaire for the students and rubrics for students, teacher and expert.

In this research, teacher and expert were involved in order to validate the product. There are three semantic aspects that they validated of the product: Semantic Organization of the Materials, semantic of the English Teaching, and semantic Content of English. Overall, the result of this student's book analysis by the expert was well-defined goals. So that, the product was hoped be able to help both the teachers and students in learning English especially about Modality materials covered 3.2 and 4.2 basic competences about asking, saying ability and willingness.

## **CHAPTER I**

## **INTRODUCTION**

This chapter deal with background of the study, research focuses, research objectives, research significances, research scope, and operational definition of terms.

## A. Background

In Indonesia, English as a foreign language to be taught based on Curriculum. Curriculum emphasizes competency is very crucial and needed. The implementation of competency-based curriculum is one of the strategies of national education building (Law 20 year 2003 on National Education System) (Kemendikbud, 2012: 3).

According to Robinson (1983), He said that Curriculum denotes those experiences and activities which are devised by the school or other institutions of learning for the purpose of changing a learner's behaviour, acquiring or reinforcing certain skills and preparing him to fit properly into his society.

The curriculum can be defined as set of education instrument which is used as a guide for the teachers on what and how to teach the students. Generally, the curriculum include all subject or activities which the school has responsibility to follow it in teaching and learning process.

The curriculum in Indonesia has been changed for several times but it must appropriate with decision of the central government throughout provision of curriculum policies. Now days in Indonesia the curriculum is called 2013 Curriculum. The curriculum was developed in 2013 based on a competence as an instrument for directing students to be; (1) qualified people who are able and proactive answer the challenges of the times; (2) educated man whose faith and piety, creative, independent, and (3) citizens who are democratic and responsible (Kemendikbud, 2014). Besides that, the 2013 curriculum is begun by setting the competency standards based on forwardness of learners, national education goals and need. In addition, the competencies are set and determined the curriculum consisting of a basic framework curriculum and structure. In this case, the teachers are not given an authority to arrange the syllabus but it will be managed by the national level. Therefore, the teachers are given more opportunity to develop the lesson plan without having to be burdened with many syllabus tasks which take time and require a lot of technical mastery that is very hard for the teachers.

Teacher is the main role for the students that should be able to applicate the 2013 curriculum principles. Consequently, the teacher should be able to apply the 2013 curriculum in teaching process well. In order to the activities expected between teacher and students are active, productive, creative, and innovative to create the situation of the classroom conducively so that the students' competence will develop in terms of knowledge and character aspect.

Based on the researcher interview on May 2016 with the English teachers and the eighth grade students at SMPN 2 Sungguminasa, Gowa the teachers stated that the English Teachers still did not understand about the implementation of the 2013 curriculum. There are still many obstacles faced by teachers in implementing the 2013 curriculum. *First*, the 2013 curriculum does not fit all

schools for instance, uninadequate school assistance and different intakes of students such as, school in city is different from school in countryside. Second, the syllabus has a national principles so that the teacher does not have the authority to make their mark. Third, the lack of teachers' competence toward the implementation of the 2013 curriculum. They do not have many specialized trainings dealing with it. *Forth*, related with both student's book and teacher's. The book has actually been good but based on the interview that the students need some addition activities and assignments which consist of skills in the learning materials. So, it will fully be helpful in teaching process. On the other hands, teacher needs a stuff that can literally be a proper weapon in teaching. The teacher must have ability in developing teaching materials, but in other side the teacher book which is given by the government not to enough for develop the lesson materials. Also, the eighth grade students said that the book which they use, still need an upgrading because the design of materials in the book not too interest and also the exercise still not too enough to cover the materials. This will be a preliminary study of this research.

In addition, the 2013 curriculum is a new curriculum which is implied in Indonesia, it make the teacher difficult to find the relevant supporting course book because still limited.

Also, according to previous researcher who completed a related study, motivates us to carry out the similar object. She is Nurul Suciana Adam. She is a graduate student from UIN Alauddin Makassar. She conducted a research on MTsN Balang-Balang, Gowa, 2015 and formulated a study entitled "Developing English materials dealing with 2013 Curriculum of the Seventh Grade in MTsN Balang-Balang. She found that there must be an immense introduction of the new curriculum, 2013 curriculum to the rest of teachers in Indonesia related with student's book. Hence, they can literally master how to implement it properly. In addition, there must be an innovative research refer both students' book and teacher's based on their needs. Yet, she only conducted the seventh grade students' book. So, we continue it for the eighth grade students' book.

After identifying the factors above, the researcher thinks one way to overcome inapplicable components on English teaching materials on 2013 curriculum is to designing English teaching materials covered module based on the 2013 curriculum which is aim to help both teachers and students easier in teaching and learning process.

This research will be more focus on developing the Modality materials dealing with 2013 curriculum and specifically for KI (Basic Competence) 3.2 and 4.2 about How to asking, saying ability and willingness. Furthermore, this research will be formulated a study entitled " *Developing Modality Materials Dealing with 2013 Curriculum of the Eighth Grade in Junior High School 2 Sunguminasa, Gowa*"

## **B.** Research Problem

Based on the background described previously, arises problem statements as follows, "How to produce a compatible instructional material based on 2013 curriculum for the eighth grade students of SMPN 2 Sungguminasa, Gowa?"

By covering two subtopics:

- 1. What are the students' needs dealing with the existence of modality materials based on 2013 curriculum for the eighth grade students in junior high school?
- 2. How is the development of the instructional materials for modality materials based on 2013 curriculum?

## C. Research Objective

Based on the research problem stated previously, the research objective as follows, "to produce a compatible instructional material based on 2013 curriculum for the eighth grade students of SMPN 2 Sungguminasa, Gowa?" by covering the subtopics below:

- To identify the students' need dealing with the existence of modality materials based on 2013 curriculum for the eighth grade in Junior High School 2 Sungguminasa, Gowa.
- To develop the instructional materials for modality materials based on 2013 curriculum for the eighth grade in Junior High School 2 Sungguminasa, Gowa.

## D. Research Significance

The result of this research will be useful to enrich the reader and the researcher's knowledge about how to design a proper instructional materials based on student's need. Furthermore, hopefully that this research can be used as a

reference for other researchers especially for under graduated students who are interested in doing further study about the related.

## a. Theoretical Significance

This study will be expected to develop modality materials in the 3.2 and 4.2 competence dealt with the expression of asking, saying ability and willingness materials for the eighth grade students in SMPN 2 Sungguminasa, Gowa.

## b. Practical Significances

1. Significance for the Students

By this research, the students will understand the materials easily and they will have a big motivation to study the expression of asking, saying ability and willingness materials because the materials have developed with interest book design.

2. Significance for the Teachers

By this research really expects that it can be a sample or complementary source for teaching. The product of this research is also able to be used by the teacher to teach based on the students' need in teaching process based on 2013 curriculum.

3. Significance for the Researcher

By this research, it can give an unforgettable experience and also add the researcher's knowledge especially in how to design an interesting book and how to develop a material which is based in 2013 curriculum.

#### E. Research Scope

This research was held to find out and solve the problem of the students' lack of mastering the instructional materials. This research was conducted in the level of junior high school. The research focused on the developing of English teaching materials refer to 3.2 and 4.2 basic competences covering expression of asking, saying ability and willingness materials in the syllabus for the eighth grade students of SMPN 2 Sungguminasa, Gowa.

In developing English materials, it was determined systematically about the organization of the English materials dealing with observing, questioning, collecting information, associating, and communicating, contents of English materials, and assessing. In addition, the validity of the product was considered to determine the validity because of the limited time.

The content of 3.2 competence was to analyse social function, text structure and language text elements to asking, saying ability and willingness of the students based on the context it was used. In this basic competence, the students listened what the teachers said about how to asking, saying ability and willingness by using modals, include "Can and Will "for asking, saying ability and willingness and then the students will identify the expressions that the teacher use. Whereas the content of 4.2 competences was to arrange oral and written text which used the expressions about asking, saying ability and willingness materials that related to the social function, text structure, and language text elements in an appropriate context. In this basic competence, the students made a dialogue about asking, saying ability and willingness by used the expressions that they listened before from their teacher. In the last section, the students presented their dialog in front of their friends by using role play. Therefore, the final of this research was to produce a module of English materials as a secondary source for the beginner of English learner particularly at the Eighth grade in SMPN 2 Sungguminasa, Gowa.

As addition, this research applied ADDIE model as its development model. In this case, applying all the steps of ADDIE model was possible to create the instructional materials. In the evaluation phase, the formative and summative evaluation was applied. However, it was conducted in simple form for some consideration i.e., time and funds.

## F. Operational Definitions of Terms

The title of this research is "Developing Modality Materials dealing with 2013 Curriculum of the Eighth Grade in SMPN 2 Sungguminasa, Gowa." In understanding the topic of this research easily, the definition of key terms was explained. They were:

## a. Developing

Developing is process to design a new product innovatively by adding or changing some materials to make better than previous product. In other words, developing means the one of key terms for the writer in designing product by using research and development (R&D). Developing also refers to enrich materials of the product which can be benefical by people particularly the learners. Here, it means to design English teaching materials that are appropriate with the learners' need in the subject of the classroom. In this research, developing means there was a process of design and develop the materials innovatively about the outlook and the production of modality materials based on 3.2 and 4.2 basic competences covering asking, saying ability and willingness by used Can and Will as a modal.

## b. Modality Materials

Modality Materials means that the student will learn how to asking, saying ability and willingness using some modal include can, and will based on 3.2 and 4.2 competences. In this case, it is about identify and arranging the materials dealt with the modality materials that relate to the social function, text structure, and language text elements in appropriate context.

## c. The 2013 Curriculum

The 2013 Curriculum is a curriculum developed to improve the pervious curriculum, KTSP 2006 or School-Based Curriculum 2006. This curriculum stresses the cognitive, affective, and psicomotoric aspect as an instrument that the students need to be high quality in global in hardskills and softskills.

## **CHAPTER II**

## **REVIEW OF RELATED LITERATURE**

This part centres around the study of some previous research findings on the related topics to the descriptive text materials and the formulation of conceptual framework.

#### A. Some Previous Research Findings

Tegeh and Kirna (2013) revealed that the purpose of the study determined into measured the development of teaching materials for educational research method by using ADDIE model and the results of trials of teaching materials of research method for education development. The model used was the development of ADDIE Model (analyze, design, development, implementation, evaluation) because the research is the development of research. In the conclusion, it was said that the trial results showed individual instructional materials were in a good qualification and the field test results indicate that well-qualified teaching materials.

## UNIVERSITAS ISLAM NEGERI

Jacobson, Degener, and Gates(2005) conducted an RnD study to create authentic materials and activities for adult literacy classroom. In their study they have succeded in the developing a textbook entitled "*using and learning literacy and contexts*" for a adult learners focused on two different aspects of adult literacy instruction.. The first was the nature of classroom activities and materials, and the second was the degree to which classes were collaborations between teachers and students. The study concluded that students who participated in classes the include authentic, or learner-contextualized, materials and activities were more likely to say they have started new literacy practices or had increase the amount of time spent and enganging in literacy activities outside of school. This was true event when the resercher controlled for (or accounted for ) students' literacy levels and the amount of time they had been attending class.

Ghozali (2011) conducted RnD to create "*english textbook for vocational high school*". He concluded that, the newly designed textbook using RnD is signicantly more effective in enhacing students' achivement in learning english. Based on the findings, he draws conclussions the increasing the quality of teaching english for students could be conducted through improving the quality of the textbook.

Khair (2015) entitled "Developing English Learning Materials Based on Needs Analysis". The main objective of his research was to develop English speaking materials especially speaking as additional learning sources. He developed the materials based on the students' need and rule of Ministry of Education in 2006 number 22 about Kurikulum Tingkat Satuan Pendidikan. Moreover it presents color full pages with many pictures and presenting local content for the students.

Based on the previous research findings it can be concluded that developed a material by using R n D and applied ADDIE model while analysed the students' needs more effective in enhancing students' achievement in learning English, thus be one of the reason why this research using R n D in developing Modality Materials for the eighth grade student by applied ADDIE model.

## 1. Some pertinent ideas

#### a. Materials Development

According to Tomlinson (1998:2), material development is everything made by people (the writers, the teachers, or the learners) to give and utilize information and provide experience of the using language, which is designed to promote language learning. Hence, the researcher must do an analysis on the materials in order to make the students can understand the lesson. The materials can be grammar books, story books, video, song, etc.

b. Modality Materials

In this research, researcher designed and developed the materials by using modal include Can and Will which was used to express asking, saying Ability and Willingness to do something based on 3.2 and 4.2 competences at 2013 Curriculum. For example "Can you play a guitar? ".

c. 2013 Curriculum

## UNIVERSITAS ISLAM NEGER

In Modul Pelatihan Implementasi Kurikulum (2014: 4), the 2013 Curriculum is the development of curriculum with basic competence from the previous curriculum in KBK 2004 and KTSP 2006 which has attitude, knowledge, and skill. There are four competences for the 2013 Curriculum;

- 1. Kompetensi inti-1 (KI-1) for religious competence
- 2. Kompetensi inti-2 (KI-2) for social competence
- 3. Kompetensi inti-3 (KI-3) for cognitive competence
- 4. Kompetensi inti-4 (KI-4) for skill competence

## **B.** Theoretical Framework

In this research applied ADDIE model to develop Expression of Asking, Saying Ability and willingness Materials.

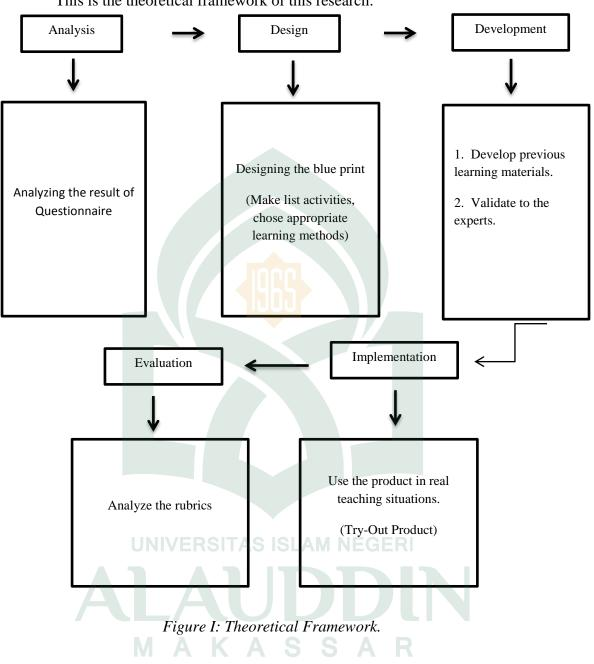
Firstly, the researcher analysed the result of questionnaire which has distributed to the students before. The result of analysis step was a need analysis and basic to the next step.

Secondly, the researcher designed the outlook of materials by making a blue print based on the result of analysis step while looking for as much as sources which can support the designing materials.

Thirdly, in development step there were some steps for finishing this phase. *First*, developed the previous materials on the syllabus by produced the materials innovatively about expression of asking, saying ability and willingness materials with curriculum 2013 objectives of the course and organized the English materials systematically. Second, validated the product to the expert to make sure whether the product was appropriate to the learners' needs as well as the goals and objectivities of the course or not.

Fourthly, in the implementation step the product implied to the students in real teaching situations by apply trying-out the product. This phase was also aim to know whether the product has fulfilled the objectives of course or not.

Fifth, the data was collected in the evaluation step. The data was gathered from rubric about the product to make the product be better and can use in learning and teaching process.



This is the theoretical framework of this research:

## **CHAPTER III**

## **METHOD OF THE RESEARCH**

#### A. Research Method

The research design used in this research was Research and Development (R&D). R&D is a name of one research design involving the classroom problems, studying recent theories of educational product to experts, and field testing the product (Latif, 2012).

Actually, Research and Development (R&D) has many models, which can be applied by researcher such as Sugiyono model, Addie model, Brog and Gall model, Dick and Carey model, Kemp model, and many others.

Based on many models stated formerly, in this research applied ADDIE model. It developed by Florida State University to explain "the processes involved in the formulation of instructional System Development (ISD) program for military inter service training that will adequately train individuals to do a particular job and which can also be applied to any inter service curriculum development activity ". The model originally contained several steps under its five original steps (Analyse, Design, Development, Implementation and Development). The idea was to complete each step before moving to the next. Over the years, practitioners revised the steps, and eventually the model became more dynamic and interactive than the original hierarchical version. By the mid-1990s, the version familiar today appeared.

Finally, ADDIE model applied in this research because the model was very useful having stages clearly defined which made implementation of instructions effectively. It strived to strive to save time and money by catching problems while they were still easy to fix. It also provided simple procedures to design and development materials.

## **B.** Development Models

In this research adopted ADDIE model. ADDIE is an acronym of Analysis, Design, Development, Implementation, and Evaluation.

In choosing this model, the considerations were that ADDIE model was designed to ensure that the learners will achieve the goals and objectives of the learning purposes. It also allowed the evaluation of students' needs and provides simple procedure to design and develop the materials.

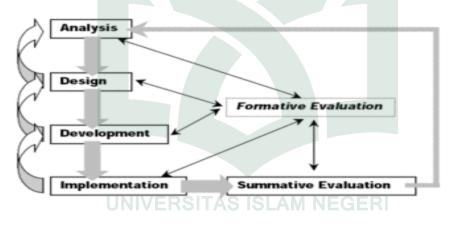


Figure 2. The ADDIE Model, Diagram by: Steven J. McGriff

The procedures in developing deal with ADDIE model which provide five phases; MAKASSAR

## a. Analysis

In analysis phase, the results of questionnaire which has been distributed to the students before analysed qualitatively. Finally, considered time and budget needed in this research. This phase was the most particular phase in ADDIE model because it was the basic for other phases of this model.

## b. Design

In this phase designed English materials dealing with 3.2 and 4.2 competences at 2013 curriculum while considered the goals and objectives of the learning process. First, designed the blueprint or materials frame work of the organization materials, learning materials, contents and assessment. Second, identified as much as sources as a guiding for designing English material which was relevant with asking, saying ability and willingness covered in the 3.2 and 4.2 competences included make list of activities which can assist the students and choose the appropriate learning methods.

## c. Development

In this phase, there were some steps for finishing this phase. *First*, developed the previous materials on the syllabus by produced the materials innovatively about asking, saying ability and willingness materials with curriculum 2013 objectives of the course and organize the English materials systematically. Second, validated the product to the experts to make sure whether the product was appropriate to the learners' needs as well as the goals and objectivities of the course or not. Last, the final product was ready to be implemented in trying out.

## d. Implementation

This phase deals with trying-out the product. The product was going to be implemented in the real learning and teaching. This phase also aimed to know whether the product has fulfilled the objectives of course or not.

## e. Evaluation

This phase was designed to measure the rate of quality of the materials as being implemented. It was measured the appropriateness of the developing materials.

There were two types of evaluation. They were formative and Summative evaluation. Formative evaluation was going during and between phases. It deals with the evaluation during the process of the materials development, whereas summative evaluation deals with the final evaluation of developed materials. It occurs after the final of materials implemented in trying-out the product (Sukirman: 2013).

In this evaluation, one expert was involved to check the quality of the product while considering the comments from the teacher and students and it was a basic to make the product better than before without second try-out.

## C. Research Subject

The subject of the research was the eighth grade students in SMPN 2 Sungguminasa, Gowa. The subject was selected because the English teacher of the second year students in this school has been using 2013 Curriculum in teaching and learning process in the class.

## D. Types of Data

The data of this research was only qualitative data. It was collected by use questionnaire, blueprint, and rubrics as the instruments.

## E. Research Instrument

This research used three kinds of instruments. They were questionnaire, blueprint and rubrics. The questionnaire was given to students for conducting need analysis. (see appendix 1). The blueprint was used to make the product. (see appendix 2). Rubric was consist of three part for the expert, teacher, and the students. The first and second rubric adapted from Ghobrani (2011: 517-518) and Wodyatmoko (2011) as cited in Miftahul Khair (2015) is used to evaluate or validate the product. It consists of seventeen (17) criteria to be evaluated in term of *cover design, letter, typing, spacing, layout, organization of materials, instructional objectives, topics, examples, exercises, activities, instruction, coverage of materials, language, summary, and glossary.* In addition, this rubric is addressed to experts and teacher. The last rubric was for the students were used to know the comment of the student about the product when it was used in tried out process. (see appendix 3)

# F. Data Collecting Procedure A S S

Type of data being obtained on this research was only qualitative data. Qualitative data was gathered from questionnaire and rubric.

Hence the procedure of collecting data, Firstly, made questionnaire and distributed it to the student before design the blue print, and then analysed its results. Secondly, the researcher made a blueprint as a basic to design the product before validate to the expert. Thirdly, the expert and teacher rubric were used to validate the product to know what the weakness of the product, and students rubric were used to know the comments of the students about the product which has been implemented in real teaching situation.

## G. Try Out

In this step, the data collected based on the expert comment about the product before and after the product was implemented and also from the teacher and students' response in learning materials by used the product.

## 1. Try – Out Subject

The subject of this research was the Eighth Grade students in SMPN 2 Sungguminasa, Gowa.

## 2. Try – Out Design

The try-out design of this study was in field try-out. In this case, the product was tried-out to the target subjects in the real learning and teaching situation. It was useful to know the appropriateness of the product. Furthermore, the expert and researcher worked together to evaluate the quality of result of field try-out.

## H. Data Analyzing Technique

In this research, the data analyzed qualitatively. The data obtained from the result of the questionnaire and rubric.

There was a kind of technique in analysing obtained data; qualitative. Depending on the basic philosophical approach of the qualitative researcher, many methods exist for analysing data. Miles and Huberman in Thomas (1994: 10) stated that qualitative data analysis consists of three concurrent flows of activity: data reduction, data display, and conclusion drawing/verification.

In data reduction phase, referred to select, focus, simplify, abstract, and transform data that appear in comments, notes, suggestions, rubrics, and questionnaires to short descriptions. Then, the data was determined relevance of strings of the data before by making codes. Thomas (2006) stated that the goal of data reduction was to get the bigger picture from the data. While coding helps break down the data into smaller parts, data reduction was the process of abstracting back out from the particular to the conceptual.

In the second phase, data display, organized the compressed information in the previous phase and assembling it in ways to help draw conclusions. It can be an extended piece of text or a diagram, chart, or matrix that provides a new way of arranging and thinking about the more textually embedded data. Silverman in Thomas (2000) stated that data displays, whether in word or diagrammatic form, allow the analyst to extrapolate from the data enough to begin to discern systematic patterns and interrelationships. At the display stage, additional, higher order categories or themes may emerge from the data that go beyond those first discovered during the initial process of data reduction.

The last phase, conclusion drawing/verification, tried to represent and describe what she sees in the data (meanings, observations). The data displays and raw data referred back to as descriptions or causal statements are made. In addition, Thomas (2006) concluded this phase relies very heavily on logical evaluation and systematic description.

## **CHAPTER IV**

## FINDINGS AND DISCUSSIONS

This chapter consists of two sections, namely findings and discussion. This section shows all the data which collected during the research and explained every component that was developed in this research. The problem statements of this study are also answered in this section.

## A. Findings

The results of the research finished based on ADDIE model which had been done on the development. Furthermore, this section presented some results in the developing Modality Materials for 3.2 and 4.2 basic competences about Asking, Saying Ability and Willingness. They included the result of analysis, the result of product design by utilizing the qualitative method, and the results of validation by analysing the correction and suggestion from expert and teacher.

## UNIVERSITAS ISLAM NEGERI

## 1. The result of Analyzing Phase

## a. The result of content analysis of materials based on the syllabus

The result of need analysis based on the materials in the syllabus of 2013 Curriculum covering the 3.2 and 4.2 competencies were expected to the students to be able to ask, say ability and willingness. The 2 core topics had been designed into 4 meetings. Every meeting had a core skill that was integrated one another in flows of skill that were arranged sistematically. Again, learning activities dealt with scientific approach included observing,

questioning, collecting information, associating, and communicating. Last, the developed learning instruction referred to the type of activities was consisted of individual, pair, and group activity, the amount of activities, and text structure. These materials were developed in order to provide suitable materials for the Eighth grade students in Junior High School 2 Sungguminasa, Gowa.

b. The result of need analysis of developing learning materials based on the students's questioinnaires

The questionaires consisted of three parts. The first was systematic organization of integrated English material. The second was systematic content of English materials covered the syllabus of the 2013 curriculum, and the third was systematic English teaching which was appropriate with the learning activities. After distributing the questionaires, in systematic organization of integrated English materials part, then the findings were concluded in this part into a table as shown below;

Table 1.1 Result of questionnaire part A

Part	Number	Question	Answer	Conclusion	Recommendation
Α	1	Do you like if	1. Yes = $192$	The students	Before learn,
					there will be a
	КЛ	the teacher	2. No = 9	like if the	learning
					formation
		gives you the		teacher give	
		8			
		learning		learning	
		6		0	
		formation		formation	
		before the class		before the class	
		started?		is started.	
		State of the state		is started.	
	2	What kind of	1. Ice Breaking =	They most	Motivation story
	_		1. Ite Breaking -	11109 111050	will be one of
					opening learning
					opening rearining

opening formation do     23     liked motivation     formation befor the class is started.       you like most?     20     story for       3.     Only pray = 10     opening       4.     Motivation story     formations.       = 59     5.     Small Games =       36     6.     All stated above       = 53     5.     Small Games =       36     6.     All stated above       = 53     7.     They chose to listen to the       of act do you     explanation     teacher's       explanation     directly = 102     explanation       like?     Directly to     practice = 32       3.     Reading the instruction from the book = 67     They liked if     The learning	re
a       formation do       2.       Warming Up =       motivation       started.         you like most?       20       story for       opening          3.       Only pray = 10       opening       formations.       = 59         5.       Small Games =       36       6       All stated above       = 53         3       When the class starts, what kind of act do you       1.       Listen to the starts, what kind of 1.       They chose to directly.       The students with the teacher's explanation directly.         1       Directly to practice = 32       3.       Reading the instruction from the book = 67       They liked if       The learning	
3. Only pray = 10       opening         4. Motivation story       formations.         = 59       5. Small Games =         36       6. All stated above         = 53       5.         3       When the class         starts, what kind       11. Listen to the         of act do you       explanation         like?       directly = 102         2. Directly to       directly.         practice = 32       3. Reading the         instruction from       the book = 67         4       What kind of       1. Text = 73       They liked if	
4. Motivation story       formations.         = 59       5. Small Games =         36       6. All stated above         = 53	
3       When the class starts, what kind of act do you       1.       Listen to the teacher's       They chose to listen to the teacher's       The students wister the explanation for the teacher's         1       Directly = 102       2.       Directly to practice = 32       3.       Reading the instruction from the book = 67       They liked if       The learning	
3       When the class starts, what kind of act do you       1.       Listen to the explanation directly = 102       They chose to listen to the teacher's explanation from the teacher       The students with the teacher's explanation from the teacher is the teacher's explanation directly.       The students with the teacher's explanation from the teacher is the teacher	
36       6. All stated above         = 53	
6. All stated above         = 53         3       When the class starts, what kind of act do you         explanation         like?         2. Directly to         practice = 32         3. Reading the instruction from the book = 67         4	
= 53 $= 53$ When the class starts, what kind of act do you explanation directly = 102 explanation directly. $= 32$ $3$ When the class starts, what kind of teacher's explanation from the book = 67 $4$ What kind of 1. Text = 73 They liked if The learning	
3       When the class starts, what kind       1.       Listen to the teacher's       The students wilsten the explanation for the teacher's         of act do you       explanation       teacher's       explanation       teacher's         like?       directly = 102       explanation       directly.         2.       Directly to       directly.         practice = 32       3.       Reading the instruction from the book = 67         4       What kind of       1.       Text = 73       They liked if       The learning	
4       What kind of       1.       Text = 73       They liked if       The learning	
4       What kind of       1.       Text = 73       They liked if       The learning	11
of act do you       explanation       teacher's         like?       directly = 102       explanation         2.       Directly to       directly.         practice = 32       3.       Reading the         instruction from       the book = 67       They liked if         4       What kind of       1.       Text = 73       They liked if       The learning	m
2. Directly to       directly.         practice = 32       3. Reading the         instruction from       instruction from         the book = 67       4	
practice = 32         3. Reading the         instruction from         the book = 67         4       What kind of         1. Text = 73       They liked if	
3. Reading the instruction from the book = 67       4     What kind of       1.     Text = 73       They liked if     The learning	
4     What kind of     1.     Text = 73     They liked if     The learning	
4     What kind of     1.     Text = 73     They liked if     The learning	
4     What kind of     1. Text = 73     They liked if     The learning	
learning 2. Drawing = 75 the materials served with drawing content	
material that 3. Dialogue = 29 served with the	L
you like? 4. Presentation = drawing	
<b>MAKAS<sup>24</sup>SA</b> content.	
5 What kind of 1. $Drawing = 79$ The students The book will	e
book design that2.With colours =like if the bookdesigned with many colours	
you wish for? 101 is designed	
3. Black and white with colours.	
= 21	
6 What kind of 1. Caricature = 17 There are There will be a picture for the design model.	

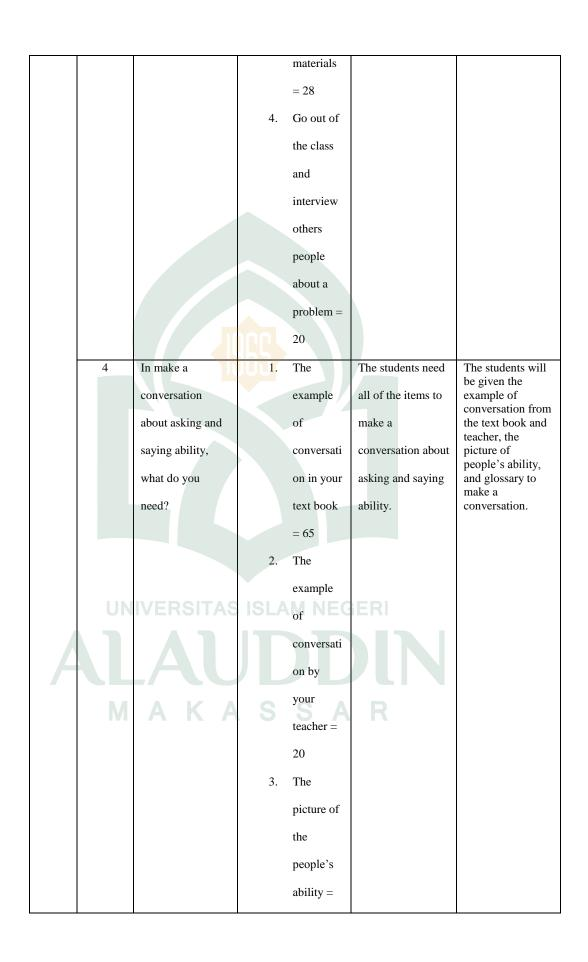
design model	2.	Cartoon = 83	nineteen	
that you wish	3.	Real picture =	students in total	
for?		101	of thirty two	
			like the design	
			model with	
			"Real Picture".	

In the part A, all students wanted to be given the pre studyorientation before studying. They liked to be given the motivation story before studying. They wanted directly listen to the teacher's explanation. The students were like if the materials were given in drawing content and full colours book design and more like if the book was designed with realpictures as they saw in their daily life.

Table 1.2 Result of questionnaire part B

D		a i			a 1 1	D 1.1
Part	Number	Question	Ai	nswer	Conclusion	Recommendation
		<b>T</b> 1 ·			<b>1</b> 11 - 1 - 1'1	
В	1	In learning	1.	Accept	The students like	The students will
				-1		learn the materials
	UN	asking, saying	ISLA	the theory	accept the theory	by give the
		1.11.		74		theory.
		ability and		= 74	in learning asking,	
			2	Dissian		
		willingness, what	2.	Playing	saying ability and	
		way da yay lika?		gamas -	willingnoss	
		way do you like?		games =	willingness.	
	M	ΔΚΔ	S	48	R	
				40		
			3.	Watching		
			5.	w atening		
				video =		
				video –		
				20		
			4.	All = 59		
	2	If you will learn	1.	Show it in	The student chose	There will be
		-				group activity
		asking and saying		front of	to make a mini	which asks the
						students to make a

		1.11.			1 .	
		ability materials,		your	drama in group.	mini drama in group.
		how do you		friend by		
		express it?		yourself =		
				15		
			2.	Show it		
				by pair =		
				58		
			3.	Make a		
				mini		
				drama in		
				group =		
				65		
			4.	write it in		
				activity		
				book = 63		
	3	If you will learn	1.	Show it in	The students liked	In learn asking
		asking and saying		front of	to present the	and saying ability the students will
		willingness		your	material in Pair	be directed to express it in Pair learning model
		materials, how do		friend by	learning model	iourning model
		you express it?		yourself =		
	UN	IVERSITAS	ISLA	58 NEG	iERI	
A		<b>JA</b>	2.	ask the friend's	DIN	
	Μ	АКА		opinion in pair	R	
				learning		
				model =		
				95		
			3.	Make a		
				summary		
				about the		



	1		20		
			30		
		4.	Glossary		
			= 11		
		5.	All = 75		
5	In make a	1.	The	The students need	The students will
	conversation		example	all of the items to	be given the example of
	about asking and		of	make a	conversation from the text book and
	saying		conversati	conversation about	teacher, the illustration about
	willingness, what		on in your	asking and saying	people's willingness, and
	do you need?		text book	willingness.	glossary to make a conversation.
		חחח	= 35		
		2.	The		
			example		
			of		
			conversati		
			on by		
			your		
			teacher =		
			20		
		3.	The		
UN	IVERSITAS	ISLA	illustratio	iERI	
		IT	n about		
			people's		
			willingnes		
M	ΑΚΑ	S	s = 20	ĸ	
		4.	Glossary		
			= 55		
		5.	All = 71		
		0.			

Part B consisted of 5 questions, as a conclusion found that the students were liked learn asking, saying ability and willingness material with accept the theory. They will express asking and saying ability with make a mini drama in group. They also will express asking and saying willingness with asking the friend's opinion in pair learning model. In make a conversation about asking and saying ability, they need all the items (the example of conversation in their text book, the conversation from their teacher, the picture of peoples' ability, and glossary). In make a conversation about asking and saying willingness, the students need all the items (the example of conversation about asking and saying willingness in their text book, the conversation from their teacher, the short illustration about peoples' willingness, and glossary).

Part	Number	Question	Ar	nswer	Conclusion	Recommendation
С	1	In what way do	1.	Individua	The students like to	The students will
	UN	you like to learn	ISLA	l = 24	learn asking, saying	be taught with many discussion
		asking, saying	2.	Pair = 34	ability and	
		ability and	3.	Group =	willingness materials	
		willingness		57	with discussion	
	Μ	materials?	4.	Discussio	R	
				n = 86		
	2	If you are asked to	1.	Individua	The students will do	The students will be divided in
		do a project in		l project	a project class in	some group to do a project class.
		class, which one		= 8	group project	a project class.
		will you choose?	2.	Pairing		
				project =		

Table 1.3 Result of questionnaire part C

$\begin{array}{ c c c c c }\hline & & & & & & & & & & & & & & & & & & &$
project = 169
169
3     If you are asked to     1.     Present     The students will     The students will
be asked to
present the it by present the materials present the materials in
materials in class, yourself in group group.
what way you will = 29
choose? 2. Present
it in pair
= 53
3. Present
it in
group =
119
4     Do you like if the     1. Yes =     The students like if     The learning
teaching and 189 the teaching and combined with
game activities.
learning process2.No = 9learning process will
will be combined be combined with
with game game activities.
UN activities? ISLAM NEGERI
Write your difficulties when you are learning asking, saving ability and

5. Write your difficulties when you are learning asking, saying ability and willingness! **A K A S S A R** 

Answer: a) Vocabulary.

b) Do not know what the meaning.

c) Translating from Indonesia to English or From English to

Indonesia.

Part C consisted of 5 questions, as a conclusion found that the students which were like to learn asking, saying ability and willingness materials in various ways include individual, pair, and group. They also liked to do the project with a group, and when they were asked to present a learning material they would like to present it with their group or with their partner, however students wanted the teacher to combine the teaching process with "games activity", and it was also found some obstacles that students faced when they were learnt asking, saying ability and willingness; 1) Students did not have many related vocabularies, 2) Students were difficult to know the meaning of dialogue and vocabulary, and 3) Students were difficult to translate the lesson into the source language.

c. The result of need analysis of Expert judgment suggestion

The questionnaire which was used by the researcher to analyse the students' needs ware originally designed. At the first time, it was designed by deciding the components that would be put on the questionnaire until it done with three parts. The first part consisted of six questions related to the organization of the materials and the point of the questions was to know the target of the materials systematic. Furthermore, in the second part that consisted of five questions related to the content of materials. These questions were pointed to know the learning systematic that the students' need in order to achieve the target in designing the materials that applicable for the students. Then, in the third part that consisted of five questions was to know the target that wanted to achieve in systematic of learning materials.

Moreover, this questionnaire was not directly distributed to the students. It was proposed to the expert to correct and to give suggestion according to the questionnaire made. Then, the expert was suggested to delete and change some components of the answer choice of each question and resulting the final questionnaire that distributed to the students. Therefore, the result of this questionnaire was accepted and validated by the expert since it was relevant and applicable for the students.

#### 2. The Design of the Content Materials (Designing Phase)

In this phase, a design of blue print made (see appendix 2). The blue print filled with six components. The components were the topic of each meeting, content of materials, primary skill, the flow of skills, scientific approaches that consist of five approaches (observing, questioning, collecting information, associating, and communicating), and the last was learning instructions that consist of five parts (pre study instruction, type of activity, amount of the activity in meeting, text structure used and glossary).

The blueprint was used to develop a module covering 3.2 and 4.2 competencies based on the syllabus 2013 Curriculum. The module divided by 2 content materials in 4 meetings. The first and second meeting are about asking and saying ability and in the third and fourth meeting are about asking and saying willingness.

In the module was there some activities which related with the materials like the students made a conversation by pair, make a simple dilog, match the picture and many else.

The Design of 3.2 and 4.2 basic Competences about Asking, Saying Ability and Willingness





# UNIVERSITAS ISLAM NEGERI

1) Content Materials

The first topic covering 3.2 and 4.2 competencies based the syllabus of 2013 Curriculum leaded 4 meetings from 2 contents as stated before. In the first and second meeting was how to ask and say ability. In the third and fourth meeting was how to ask and say about willingness.

# 2) Primary Skill and the Flow of Skills

As mentioned before that there were six components in the blue print design and already wrote the topics and the content materials for each meeting. The other components were core skill. Core skill was the main skill that taught in a meeting. Therefore, the flow of skills was the skill flows that appeared during the learning process when the materials taught. As known, there were four skills in English, they are reading, writing, listening, and speaking but it was not possible that in a meeting the four skills appeared.

In the first meeting, the learning process was started with listening skill and finished with speaking as the core skill and the middle of the process there was reading and writing skill that in line with the content about how to ask and say ability. Differently, the core skill in the second meeting was listening skill in opening learning process, in the middle was speaking and writing skill and finished with speaking again as the core skill. In the third meeting, although there was an activity to listen the conversation for listening skill, identify the text for reading skill, make a conversation for writing skill, and present the conversation for speaking skill as the core skill. In the fourth meeting, there were 3 flows of skills such as listening, writing, and speaking. It was a meeting where speaking as the core skill.

3) Scientific Approaches

Scientific approaches leaded five elements based on 2013 Curriculum. They were observing, questioning, collecting information, associating, and communicating that as the elements of the materials. These elements were convinced to make the materials systematic.

In the first meeting, there were 5 phases. In observing phases, the students were listened the conversation about asking and saying ability by the

teacher. The students follow the teacher's pronunciation. The students were listened the teacher's explanation about asking and saying ability. In the questioning phase, the students identify someone's ability from the text and confirm it to the teacher. In collecting information phase, the students choose a friend who was want to tell about her/his ability. In associating phase, the students work with their pair and make a simple conversation about their ability. In communicating phase, the students presented their conversation in front of the class.

In the second meeting, there were 6 phases. In observing phase, the students were listened the monolog by the teacher about asking and saying ability, the students follow the teachers' pronunciation, the students mention the ability based on the monolog. In questioning phase, the students asked the teacher about kinds of ability. In collecting information phase, the students made a table about list of ability and then ask their friend about their ability. In associating phase, the students were matched the pictures of ability and the name of ability, and write down their ability based on the picture that they choose as their ability by using saying ability expression. In communicating phase, the students made a monolog about their ability and tell it to their friend.

In third meeting there were 5 phases also. In observing phase, the students were listened the conversation about asking and saying willingness by the teacher, follow the teacher's pronunciation, listen the teacher's explanation about asking and saying willingness. In questioning phase, the students answer the questions based on the dialog and confirmed it to the teacher. In collecting information phase, the students underlined the willingness which was there in the text. In associating phase, the students discuss with their friends about what they found from the text and make a conclusion of it. In communicating phase, the students complete the dialog and practice it with their classmate.

In fourth meeting, there were 5 phases. In observing phase, the students were listened the conversation about asking and saying willingness by the teacher and then followed the teacher's pronunciation. In questioning phase, the students mention what the willingness that the teacher mentioned before on conversation by wrote it in the table. In collecting information phase, the students come to 5 friends while make a table which consist of 5 things that they will do in the school and 5 things that they will do in the home and ask them to fill the table. In associating phase, the students were matched the pictures with the theme of people willingness. In communicating phase, the students made a simple dialog about asking and saying willingness and practiced it in front of the class.

4) Learning Instruction

Learning instruction leaded five parts, they were pre study instruction, type of activity, amount of activity, text structure and glossary. Pre study instruction was the activity that the teacher does before teach the students, like give a motivation words, brain gym, and many else. Type of activity was the type of the project or assignment given. It could be self-activity, pair activity, group, etc. As stated previously, in the first meeting, the project was self-activity. For pair activity, it was in the second and third meeting. And in the fourth, it was arranged in small group.

Furthermore, amount activity was the total of the activity given in a meeting. The first meeting had 5 activities, second meeting had 4 activities, third meeting had 5 activities, the last meeting had 4 activities.

Learning instruction, text structure was the type or kind of structure that used in that material like the tenses or pronoun. The first and second meeting that about asking and saying ability used text structure, as follows:

- Can I do it?
- Can you play a guitar?
- Can he sing a song?
- I can do it.
- I can play a -guitar.
- *He can sing a song.*

The third and fourth meeting which had the same topic, about asking

and saying willingness, used text structure such as:

- Will you do it?
- Will he come?
- He will help you.
- They will bring i.t

The last was glossary consist of the vocabulary like noun, verb, and many else.

# 3. The Result of the Product Development based on Module (Designing Phase)

#### a. The Result of Development of Rubric for Expert and Teacher

This section presented some aspects on how to ask and say ability and willingness. They included the systematic organization of materials, systematic of English teaching, and systematic content of English. All of the aspects were discussed on the following.

1) Systematic Organization of Materials

Systematic organization of materials included cover design, layout, organization of materials, and instructional objectives (see appendix 3). First, cover design indicated that the cover is attractive to the learners. Second, layout included with 1) the layout is clear for learners and 2) the layout is attractive to the learners. Third, instructional objectives covered with 1) the instructional objectives are clear, 2) the instructional objectives are understandable, 3) the instructional objectives ordered appropriately, and 4) the instructional objectives reflect to the topic.

2) Systematic of English Teaching

Systematic of English teaching covered activities that contain 3 parts, they were 1) the activities are attractive, 2) the activities are motivated learners, and 3) the activities are varied in format.

3) Systematic content of English

Systematic content of English identified 4 parts. They were example, topic/subtopic, content of the materials, and language. First examples were

dealt with 1) the example were clear, 2) the example were understandable, 3) the example are too easy, 4) the example are too difficult, and 5) the example help learners to understand the material. Second, topic/subtopic divided into 1) the topics which were appropriate with the syllabus, 2) the topics were relevant with the learners' need and interest, and 3) the topics were developed attractively. Third, content of materials measured 1) the content of the materials is clear, 2) the content of the materials is appropriate, 3) the content of the materials is understandable, 4) the content of the materials matches with the goals of the course, 5) the content of the materials matches with the 2013 Curriculum, students' needs, and interest, 7) the content of the materials are well designed, and 8) the content of the materials is up-to-date. Last, language dispensed 1) the language was clear, and 3) the language was understandable

### b. The Result of Development and Expert Judgment Suggestion

The expert suggested to present what the students want like if most of the students choose the real picture, it means should be there real picture in the module, but it is not mean the model of design like caricature, cartoon was deleted. The expert asked to use the simple language in the content of materials. Forward, the expert said that the material should be implemented immediately.

#### 4. The Result of Implementation (Implementing Phase)

#### A. Rubric Implementation

SMPN 2 Sungguminasa, Gowa is placed on Mallomassang street number 1. This school has implemented the Indonesia's new coming curriculum which is well known as 2013 curriculum. After conducting the advance observation, then several considerations were raising up related to the on going research. Next, the researcher opted for entering grade eight of SMPN 2 Sungguminasa, Gowa as the chosen sample in this research. Taking six classes from sixteen classes of the eightht grade in this school would be possible.

On 28<sup>th</sup> February 2016, distributing questionnaire to the setudents became the next agenda to notice students' need analysis as the chosen sample. It was to identify what they need as students to enhance their performance in studying. From that questionnaire, several items were obtained as follows:

Students prefer learning formations before get in to the core lesson. In this case, students opted for having motivation story before studying. Also, listen to the teacher's explanation directly is opted by the student than practicing the lesson directly or reading the instruction from the book. Next, when asking about kinds of learnig material that student prefer, they opted for text material along with its picture. After that, students prefer real picture design to put in the coursebook than cartoon or caricature. In learning process the interaction between teacher and students were going well. The teacher gave stimulation to them and they responded it correctly. In the beginning, the teacher asked the students about their previous lesson then linked it with the current lesson. They seemed enthusiastic in learning process. Specifically, some of the students were excited on giving some questions and had a good responds when given some feedback. In the end of this session, students were asked to give some matters about the current lesson then try to conclude it. Next, they were given some questions to notice their knowledge about their product.

B. Product Implementation

The product was implemented based on the result of questionnaire that has been distributed to the students. The meeting which implemented was first meeting about asking and saying ability.

Firstly, the students gave a learning formation before studied. Motivation story was the learning formation which was given to the students. Secondly, the students were listened the explanation from the teacher about the lesson materials while linked with the previous lessons.

The product was designed with many colors and drawing. The design model was used many real picture, but there was cartoon and caricature also.

In learning asking, saying ability and willingness the students chosen all ways like playing game, accept theory from the teacher, and watching the videos. The students expressed asking and saying ability with did a mini drama and expressed asking and saying willingness with pairing. The students need some examples of conversation about asking and saying ability, the picture of ability, and glossary to make a dialog about asking and saying ability. The students need some examples of conversation about asking and saying willingness, the illustration about people's willingness, and glossary.

The students like to learn asking, saying ability and willingness materials with discussion. The students will do a project class in group project, and if the students are asked to present to present the material, the students will present the materials in group. The students like if the teaching and learning process will be combined with game activities. The students found some difficulties in learning and teaching especially about asking, saying ability and willingness like the students was difficult in translating in English to Indonesia or Indonesian to English. They also have limit vocabularies.

In the first meeting, the core skill was speaking. It also has follow skills like listening, reading, and writing. Speaking skill as core skill because the students should ask and say ability and it was taught by listened the conversation about asking and saying ability, reading a text about asking and saying ability, and also make a dialog about asking and saying ability. Finally, the students practice it in front of their friends.

#### 5. The Result of Evaluation (Evaluating Phase)

1. Formative Evaluation

#### a. Analysis

Evaluating the questionnaire became the matters on this phase. It was obtained from expert's suggestion and command about the questionnaire that would be distributed to the students. The questionnaire consists of three parts. The first was systematic organization of integrated English materials. The second was systematic English teaching which was appropriate with the learning activities. The third was systematic content of English materials covered the syllabus of the 2013 curriculum.

# b. Design

The experts suggested that in constructing the questions, it was required to see deeply about what they should acquire in studying. However, in systematic organization of integrated English materials, it is allowed to follow what the students need. It is about the organization layout of the product. In putting learning model, it has to suitable with the core materials that is taught.

# c. Development

Constructing the learning process and learning materials becomes the next step in this phase. There are several points to be underlined. They are the topic including basic competences, content material including sub topics, core skill as follows, listening, speaking, reading, and writing. Those skills must be clear/ brief in each meeting which is followed by the flow skills.

# d. Implementation

Next, the core of blue print that was made is the learning approach portrayed systematically with the scientific approach. They are observation, questioning, collecting information, associating, and communicating. Each of the phases was presented briefly for instance, activities and materials that would be taught. Also, in blue print is also described about learning instruction consisting (1) type of activity portraying about learning formation, the suitability between learning formations and learning materials. The learning formations include learning in group, pair, and individual. Furthermore the amount of activity, text structure and glossary also were discussed in blue print.

# 2. Summative Evaluation TAS ISLAM NEGERI

Evaluating the development phase includes the content materials which would be applied in the product. It must be related to the suitability of the contents of the book with the basic competencies. It consists of the activities along with its brief instruction, the examples, and the glossary. Also, the result of questionnaire that was given to the students becomes the basic element to develop the layout. How to construct the layout was bargained by the students' need. As it was believed that students have motivation if the organization of the material based on what they need. The process of the development must be suit with the time and learning methods.

# **B.** Discussion

The 2013 curriculum was a new curriculum which implemented in Indonesia. Many teachers still did not understand well about this curriculum because they did not have many specialized trainings dealing with it. As a consequence, the learning process was not running too well. Furthermore, it was needed a supporting material which can help the students to understand the lessons.

The curriculum can be defined as set of education instrument which was used as a guide for the teachers on what and how to teach the students. Generally, the curriculum include all subject or activities which the school has responsibility to follow it in teaching and learning process.

The government has published a student book, but it was still not enough. The students need more. According to our observation and interview with learners and teachers about the new coming curriculum, the 13 curriculum said that the book published by government still need to be improved. The book has essentially been good but the students need some addition activities and assignments which consist of skills in the learning materials. So, it will entirelybe cooperative in teaching process. On the other hands, teacher needs a stuff that can literally be a right tool in teaching. Many publishers have published their own book, but to opt for one proper book, we should consider many things, like;

1. Is the book appropriate for the students?

- 2. Is the book suitable with the 2013 curriculum?
- 3. Is the book covered students' need?

The book that has covered the students' need was literally limited. So, it cannot systematically enrich their skills in English especially in listening, speaking, reading, and writing. Hence, that is our primary reason on conducting this research. Last, paying attention to what students' need becomes our very primary things to focus on to this research.

Firstly, the result of the first research question is that to know the students' need on learning, it needs three stuffs. They are to identify the organization materials, the content materials, and the learning materials. In the oraganization materials, all students want there a pre study-orientations before studying. They wanted listen to the teacher's explanation. The students resembled if the materials were given in drawing content and prefer cartoon and real picture design models they look in their daily life. Based on the cognitive theory by Jean Piaget stated that child start from 11 years old arrange and develop their thinking and knowledge in a process of interaction between their surrounding by make a figurative scheme which is consist of shape, colour, and texture. In the content materials, found that the students were liked learn asking, saying ability and willingness material with accept the theory. They will express asking and saying ability with make a mini drama in group and express asking and saying willingness with asking the friend's opinion in pair learning model. In make a conversation about asking and saying ability, they need all the items (the examples of conversations about asking and saying ability in their text book, the conversation from their teacher, the picture of peoples' ability, and glossary). In make a conversation about asking and saying willingness, the students need all the items (the example of conversation about asking and saying willingness in their text book, the conversation from their teacher, the short illustration about peoples' willingness, and glossary).

In learning material, the students which were like to learn asking, saying ability and willingness materials in various ways include individual, pair, and group. They also liked to do the project with a group, and when they were asked to present a learning material they would like to present it with their group or with their partner, however students wanted the teacher to combine the teaching process with "games activity", and it was also found some obstacles that students faced when they were learnt asking, saying ability and willingness; 1) Students did not have many related vocabularies, 2) Students were difficult to know the meaning of dialogue and vocabulary, and 3) Students were difficult to translate the lesson into the source language.

Secondly, the result of the second reserch question is that creating a newly developed reference for the eight grade students on junior high school in learning English material especially in learning Asking, Saying Ability and Willingness . The product can be used as other references in learning English for many considerations for instance, it was developed by first identifying students' need which became the foundation on developing the product, it is very colorful who fits the students' interest to build their attention on studying it, the material was developed in simplicity. It refers to the way the materials provided for students. It is easy to use and with clear instruction. Also, this product has been validated by experts which is being the primary aspect for creating a product.



#### **CHAPTER V**

#### **CONCLUSIONS AND SUGGESTIONS**

This chapter deal with conclusion of this research and suggestion for some people related to this research.

#### A. Conclusion

Based on the findings and discussions of the research that has been accomplished and are associated with the formulation of the research focus, it can be concluded that developing learning materials should be depended on goverment's curriculum and what learners' needs. It is to accomodate a good learning process for students. Also, the systematic organization of developing simple present tense material dealing with 2013 Curriculum already checked by the expert in order to validate the whole materials in a Module and claimed that it was validated by the expert. It was developed based on the result of the analysis of the questionnaire that distributed to the students in the eighth grade students at junior high school 2 Sungguminasa, Gowa where the aim of the questionnaire was to know the students' need in learning simple present tense material and the product's outlook.

Firstly, the result of the first research question is that to know the students' need on learning, it needs three stuffs. They are to identify the organization materials, the content materials, and the learning materials. In the oraganization materials, all students want there a pre study-orientations before studying. They wanted listen to the teacher's explanation. The students resembled if the materials were given in drawing content and prefer cartoon

and real picture design models they look in their daily life. In the content materials, found that the students were liked learn asking, saying ability and willingness material with accept the theory. They will express asking and saying ability with make a mini drama in group. They also will express asking and saying willingness with asking the friend's opinion in pair learning model. In make a conversation about asking and saying ability, they need all the items (the example of conversation in their text book, the conversation from their teacher, the picture of peoples' ability, and glossary). In make a conversation about asking and saying willingness, the students need all the items (the example of conversation about asking and saying willingness in their text book, the conversation from their teacher, the short illustration about peoples' willingness, and glossary).

In learning material, the students which were like to learn asking, saying ability and willingness materials in various ways include individual, pair, and group. They also liked to do the project with a group, and when they were asked to present a learning material they would like to present it with their group or with their partner, however students wanted the teacher to combine the teaching process with "games activity", and it was also found some obstacles that students faced when they were learnt asking, saying ability and willingness; 1) Students did not have many related vocabularies, 2) Students were difficult to know the meaning of dialogue and vocabulary, and 3) Students were difficult to translate the lesson into the source language.

Secondly, the result of the second reserch question is that creating a newly developed reference for the eight grade students on junior high school in learning English material especially in learning Asking, Saying Ability and Willingness . The product can be used as other references in learning English for many considerations for instance, it was developed by first identifying students' need which became the foundation on developing the product, it is very colorful who fits the students' interest to build their attention on studying it, the material was developed in simplicity. It refers to the way the materials provided for students. It is easy to use and with clear instruction. Also, this product has been validated by experts which is being the primary aspect for creating a product.

# **B.** Suggestions

- 1. For the students, they are recommended to use any learning materials which are suitable with their needs.
- 2. For teachers, it should be better if the teachers know how to develop the materials and have a good preparation before teaching.
- 3. For the school, it should be better if the selection of a course book still consider the students need.
- 4. For other researcher, developing English materials for the students it is not too difficult to be done, they should check the learning materials if they want to overcome the problems in class.

#### **Bibiliography**

- Brian, Tomlinson. *Materials Development in Language Teaching*. United Kingdom: Cambridge University Press. 2011.
- Kemendikbud. 2014. "Modul Pelatihan Implementasi Kurikulum 2013". Jakarta: Badan Pengembangan Sumber Daya Manusia dan Kebudayaan dan Penjamin Mutu Pendidikan Kementrian dan Kebudayaan.
- Latif, Muhammad Adnan. Research Methods on Language Learning (An Intriduction). Malang: UM Press. 2014.
- Modul Pelatihan Implementasi Kurikulum 201. Jakarta: Badan Pengembangan Sumber Daya Manusia dan Kebudayaan dan Penjamin Mutu Pendidikan Kementrian dan Kebudayaan. 2014.
- Mulyasa. *Pengembangan dan Implementasi Kurikulum 2013*. Bandung: Remaja Rosdakarya. 2013.
- Khair Miftahul. 2015. "Developing English Learning Materials For Young Learners Based On Need Analysis At MTSN Model Makassar", *Thesis*.Makassar: the Degree of Sarjana Pendidikan (S.Pd.) of English Education Department Tarbiyah and Teaching Science Faculty Alauddin State Islamic University of Makassar.
- Sugiyono. 2010. "Metode Penelitian Pendidikan: Pendekatan Kuantitatif, Kualitatif, and R&D". Bandung: Alfabeta. Cetakan ke- 11.
- Sukirman. 2013. "Developing English Word formation materials for undergraduate students at State Islamic University Alauddin Makassar", *Thesis.* Malang: the Degree of Master of English Language Teaching at State University of Malang.
- Tegeh and Kirna. 2013. "Pengembangan Bahan Ajar Metode Penelitian Pendidikan dengan ADDIE Model". [e-journal]. 3. Available in: <u>http://ejournal.undiksha.ac.id/index.php/IKA/article/view/1145/1008</u>.
- Thomas, David R. 2006. "A General Inductive Approach for Analyzing Qualitative Evaluation Data". New Zealand: University of Auckland.

# **APPENDIX 1**

# (Questionnaire for Students)

# **Identitas Responden**

:

:

Nama :

Jenis Kelamin:

Usia

Kelas

Asal Sekolah :

# A. Target yang ingin dicapai pada sistematika penyajian/ Organization materials

Berikan tanda centang (✓) pada setiap pilihan Anda. Jawablah dengan jujur dan sesuai keinginan Anda.

- 1. Apakah Anda suka apabila guru memberikan formasi belajar sebelum jam pelajaran dimulai? IVERSITAS ISLAM NEGERI
  - □ Ya □ Tidak
- 2. Formasi belajar apa yang paling Anda sukai?
  - $\Box$  Ice breaking
  - □ Warming up
  - □ Cukup dengan Berdoa
  - □ Cerita Motivasi/Inspirasi

- □ Small Games
- □ Semuanya.
- 3. Pada saat jam pelajaran akan dimulai, perlakuan apa yang Anda sukai?
  - □ Langsung mendengarkan penjelasan guru
  - □ Langsung praktek saja
  - □ Memilih membaca instruksi di buku
  - 4. Bentuk materi pelajaran apa yang Anda sukai?
    - □ Teks
    - Bergambar
    - Dialog
    - Presentasi
  - 5. Desain buku seperti apa yang paling anda minati?
    - □ Bergambar
    - □ Berwarna
    - Hitam putih UNIVERSITAS ISLAM NEGERI
  - 6. Model desain seperti apa yang Anda minati?
    - □ Karikatur
    - Kartun M A K A S S A R
    - □ Gambar nyata dalam kehidupan.

# B. Target yang ingin dicapai pada sistematika Isi pelajaran/ *Content materials*

- 1. Dengan cara apakah yang lebih Anda sukai dalam mempelajari Expression of Asking and Saying Ability and Willingness?
  - Dengan cara menerima teori
  - Dengan cara bermain Games
  - Dengan cara menonton
  - □ Semuanya
- 2. Jika materi asking and saying ability, seperti apa anda akan

mengekspresikannya?

- □ Memperagakan di depan teman-teman kelas seorang diri
- □ Memperagakan berpasangan dengan teman
- Bentuk drama kecil dalam formasi kelompok
- □ Menuliskannya dibuku tugas
- 3. Jika materi asking and saying willingness seperti apa anda UNIVERSITAS ISLAM NEGERI mengekspresikannya?
  - □ Memperagakan di depan teman-teman kelas seorang diri
  - □ Meminta pendapat teman dalam formasi belajar pair (berpasangan)
  - □ Membuat penjabaran materi terkait dalam bentuk kelompok
  - □ Keluar kelas dan mewawancara beberapa orang dengan meminta

pendapatnya mengenai suatu permasalahan

- 4. Dalam membuat percakapan tentang materi asking and saying ability, apa yang anda perlukan?
  - □ Contoh percakapan tertulis dibuku
  - □ Contoh percakapan dari guru
  - □ Gambar tentang kemampuan seseorang
  - □ Glosarium
  - □ Semuanya
- 5. Dalam membuat percakapan tentang materi asking and saying

willingness, apa yang anda perlukan?

- □ Contoh percakapan tertulis dalam buku
- □ Contoh percakapan dari guru
- □ Ilustrasi singkat tentang kemauan seseorang
- Glosarium
- □ Semuanya
- C. Target yang ingin dicapai pada sistematika pembelajaran/ Learning UNIVERSITAS ISLAM NEGERI

# materials

- 1. Model belajar apa yang Anda sukai?
  - Individu A
  - □ Berpasangan
  - □ Project group
  - Diskusi

- 2. Apabila Anda ditugaskan mengerjakan proyek dalam kelas, manakah yang anda pilih?
  - $\Box$  Proyek secara Individu
  - □ Proyek secara Berpasangan
  - □ Proyek secara Berkelompok
- 3. Apabila Anda ditugaskan mempresentasikan materi pelajaran yang terkait, manakah yang anda pilih?
  - Presentasi secara individu
  - □ Presentasi secara berpasangan
  - □ Presentasi secara berkelompok
- 4. Apakah Anda suka jika pengajaran di kombinasikan dengan *game activities*?
  - □ YA
  - □ TIDAK
- 5. Tulislah kesulitan apa saja yang terkadang Anda dapatkan pada saat UNIVERSITAS ISLAM NEGERI pembelajaran materi Ekspresi menanyakan, menyatakan kemampuan dan

kemauan?

-Thank you for taking the time to complete this questionnaire-

		Content				Scie	entific Approaches	5			Lea	rning Instru	uction	
Meeting	Topic	of Materials	Core Skill	Flow of Skills	Observing	Questioning	Collecting Information	Associating	Communicating	Pre Study Instruction	Type of Activity	Amount of Activity	Text Structure	Glosarium
1 st		Asking and Saying Ability	Speaking	Listening Reading Writing Speaking	<ul> <li>The students listen the conversation about asking and saying ability by the teacher.</li> <li>The students follow the teacher's pronunciation.</li> <li>The students listen the teacher's explanation about asking and saying ability.</li> </ul>	- The students identify someone's ability from the text and confirm it to the teacher.	The students choose a friend who is want to tell about her/his ability.	The students work with their pair and make a simple conversation about their ability.	The students present their conversation in front of the class.	Motivation Story	Individual, Pairing, and presenting	5	-Can I do it? -Can you play a guitar? -Can he sing a song? - I can do it. -I can play a -guitar. -He can sing a song.	Verb /Noun
2 <sup>rd</sup>	KD. 3.2 and 4.2 Asking, Saying Ability and Willing	Asking and Saying Ability	Speaking	Listening Writing Speaking	<ul> <li>The students <ul> <li>Listen the monolog by the teacher about asking and saying ability</li> <li>The students follow the teachers' pronunciation.</li> <li>The students mention the ability based on the monolog.</li> </ul> </li> </ul>	The students ask the teacher about kinds of ability	The students interview their friends about their ability and note it	<ul> <li>The students match the pictures of ability and the name of ability.</li> <li>The students write down their ability based on the picture that they are chosen as their ability by using</li> </ul>	The students present their monolog about their ability in front of class.	Small game	Individual and presenting	6	<ul> <li>Can she swim?</li> <li>Can they play basketball?</li> <li>Can we win it?</li> <li>She can swim.</li> <li>They can play basketball.</li> <li>We can win</li> </ul>	Verb /Noun

	ness					saying ability expression.					it.	
3 <sup>rd</sup>		Asking and Saying Willingne ss	Listening - The students listen the Reading conversation about asking and saying Speaking willingness by the teacher. - The students follow the teacher's pronunciation. - The students listen the teacher's explanation abou	teacher.	The students underline the willingness <b>B</b> which is there in the text.	The students discuss with their friends about what they found from the text and make a conclusion of it.	<ul> <li>The students complete the dialog and practice it with their classmate.</li> </ul>	Ice Breaking	Individual and Pairing	5	<ul> <li>Will you do it?</li> <li>Will he come?</li> <li>He will help you.</li> <li>They will bring i.t</li> </ul>	Verb/ Noun

4 <sup>th</sup>	Asking and Saying Willingne ss	Speaking	Listening Writing Writing Speaking	asking and saying willingness. - The students listen the conversation about asking and saying willingness by the teacher. - The students follow the teacher's pronunciation.	The students mention what the willingness that the teacher mentioned before on the conversation.	The students come to 5 friends while make a table which consist of 5 things that they will do in the school and 5 things that they will do in the home and ask them to fill the table.	The students match the text with the theme of people willingness	The students make a simple dialog about asking and saying willingness an practice it.	Warming Up	Individual and group	5	<ul> <li>Will she help you?</li> <li>Will they bring it?</li> <li>I will do it</li> <li>He will come</li> </ul>	Verb/ Noun
					A		SITAS ISLA UI KAS	M NEGERI DDI S A R	N				

### **APPENDIX 3**

#### **RUBRIC**

## A. Rubric For Expert

	Aspects	Criteria	Yes	Partly	No
1.	Cover Design	The cover is attractive to the			
		learners			
		The use of letter is clear			
2.	Letter	The use of letter is appropriate			
		The use of letter is consistent			
		The use of letter is readable			
		The typing is clear			
3.	Typing	The typing is neat			
		The typing is regular			
4.	Spacing	The spacing is appropriate			
	l	The spacing is consistent <b>NEG</b>	ERI		
5.	Layout	The layout is clear for learners		N	
		The layout is attractive to the			
		learners KASSA	R		
		The materials are organized			
6.	Organization	attractively			
	of Materials	The organization of material in the			
		form of units is appropriate			

		The materials are organized in		
		logically ordered tasks		
		The instructional objectives are		
7.	Instructional	clear		
	objectives	The instructional objectives are		
		understandable		
		The instructional objectives		
		ordered appropriately		
		The instructional objectives reflect		
		to the topic		
		The topic are appropriate with the		
8.	Topic	syllabus		
		The topic are relevant with the		
		learners' need and interest		
		The topic are develop attractively		
	l	The example are clear LAM NEG	ERI	
		The example are understandable		
9.	Example	The example are too easy		
		The example are too difficult	R	
		The example help learners to		
		understand the material		
		The exercise are clear		
		The exercise are understandable		

		The coverage of the materials			
		relevant to the goals of the course			
		The coverage of the materials			
		matches the objectives of the			
		course			
		The coverage of the materials			
		covers both theoretical and			
		practical points of view of			
		developing personal introduction			
		and thing list materials dealing			
		with Curriculum 2013			
		The coverage of the materials is			
		appropriate with the Curriculum,			
		students' need, and interest			
14	Content of the	The content of the materials is			
	materials	ICLEAR INVERSITAS ISLAM NEG	ERI		
		The content of the materials is			
	A	appropriate			
		The content of the materials is	R		
		understandable			
		The content of the materials			
		matches with the goals of the			
		course			
	1	1		1	

	•				
		The content of the materials is			
		matches the objectives of the			
		course			
		The content of the materials is			
		matches with the Curriculum 2013,			
		students' needs, and interests			
		The content of the materials are			
		well-designed			
		The content of the materials is up-			
		to-date			
15	Language	The language used is appropriate			
		with students' English proficiency			
		The language is clear			
		The language is understandable			
16	Summary	The summary is clear			
	l	The summary is understandable	ERI		
		The summary is well-organized		Ν	
		The summary is appropriate with	<u> </u>		
		the materials A S S A	R		
17	Glossary	The glossary is clear			
		The glossary is understandable			
		The glossary is well-organized			
		The glossary is appropriate with			
		· · · · · ·			

			the materials				
Α.	Co	omments					
	•••						•
					•••••		
_							
В.	St	uggestions					
	•••						•
	•••						
				(1	Dahniar,	S.Pd., M.Pd	ł.)

Adapted from : Khoir, Miftahul. "Developing English Learning Materials for Young Learners Based on Needs Analysis," Thesis. Makassar: School of Graduate Studies, State Islamic University of Alauddin. 2015.

MAKASSAR

### A. Rubric For Teacher

	Aspects	Criteria	Yes	Partly	No
1.	Cover Design	The cover is attractive to the			
		learners			
		The use of letter is clear			
2.	Letter	The use of letter is appropriate			
		The use of letter is consistent			
		The use of letter is readable			
		The typing is clear			
3.	Typing	The typing is neat			
		The typing is regular			
4.	Spacing	The spacing is appropriate			
		The spacing is consistent			
5.	Layout	The layout is clear for learners			
		The layout is attractive to the			
		learners	ERI		
	A	The materials are organized		N	
6.	Organization	attractively			
	of Materials	The organization of material in the			
		form of units is appropriate			

### **APPENDIX 2**

### (FOR STUDENTS)

	Aspek	Kriteria	Iya	Sebagian	Tidak
1.	Disain Sampul	Sampul menarik bagi peserta didik			
		Penggunaan huruf jelas	150	7	
2.	Huruf	Penggunaan huruf konsisten	163	20	
3.	Susunan Materi	Susunan materi menarik	126	30	5
		Tujuan instruksional jelas	131	28	
4.	Tujuan	Tujuan instruksional dapat	129	30	
	Intruksional	dimengerti			
		Tujuan instruksional mencerminkan topik	124	31	
5.	Topik	Topik sesuai <mark>dengan ke</mark> butuhan dan minat pes <mark>erta didik</mark>	110	42	
		Topik dikembangkan dengan menarik	139	22	
		Contoh yang jelas	136	21	
		Contoh dapat dimengerti	103	31	
6.	Contoh	Contoh membantu peserta didik untuk memahami materi	135	21	
		Latihan ini jelas	134	25	
		Latihan ini memperkuat apa yang peserta didik sudah pelajari	130	35	
		Format latihan bervariasi	129	26	
7.	Latihan	Latihan sesuai dengan topik yang sedang dibahas	141 141	17	
		Latihan ini adalah tantangan bagi peserta didik	120	34	
8.	Isi Materi	Isi materi jelas	148	13	
		Isi materi tepat	143	10	
		Isi materi dapat dimengerti	132	25	
		Isi materi sesuai dengan kebutuhan siswa, dan minat	135	21	
9.	Bahasa	Bahasa yang digunakan sesuai dengan kemampuan bahasa Inggris siswa	111	37	
10.	Glosarium	Glosarium sesuai dengan materi	133	32	
		Glosarium dapat dimengerti	142	22	

# **ASKING AND SAYING ABILITY**

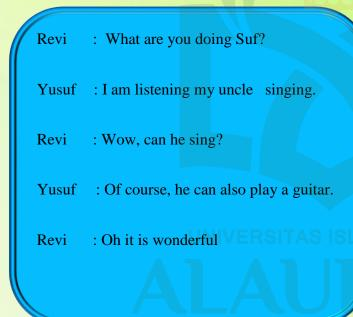


## LISTENING





## Activity 1 Listen the dialogue below and follow the teacher.



MAKAS

Listen: Mendengarkan Sing: Bernyanyi Play: Bermain Guitar: Gitar Wonderful: Luar biasa

Notes for you!





You Can Say Your Ability by Use this formula.
Subject + Can + Infinitive
Examples: I can operate computer
I can make donuts
I can play badminton



Identify the text below about what the ability and ask the teacher to confirm

it!

I am Khoirul, I am 12 years old. I can read Al-Qur'an and memorize some Surah. I can also speech especially in ramadhan.



### The abilities:

1. ..... 2. .....

3. ..... MAKASSAR



Find your partner and ask about his/her ability by follow the example below.



I have a friend, her name is Ila. She is my classmate. She can make yummy fried rice, and she brings it to the class.

Write your friend ability below.







Make a simple dialogue about your ability with your partner!

## **SPEAKING**

COMMUNICATING

Activity 5

Present your dialogue, in front of your class!

"Everybody has their own way to get their goals! "

**Meeting 2** 



### Activity 1

Listen the monolog and mention what the ability is!

I am Afifah, I do like cake, so that I can make some cakes. I also can sing, my mother always invite me to sing in the party. I can play badminton, so sometime my sister and I play badminton in front of our home.

to the



### Ask your teacher about some ability and note them!

Ability	Meaning



## Activity 3

### Ask your friends about their ability by use this table below!

Name	Ability
UNIVERSITA	S ISLAM NEGERI
ALAU	

## MAKASSAR



Match the picture of ability and the name of ability, and choose one be your ability!



Make a monolog about your ability that you have been chosen before, by using the expression that have you learned!



## **SPEAKING**

COMMUNICATING

### **Activity** 6

Tell to your classmate about your ability.

"It is not a problem when you fail, but it is a problem when you give up!"



Meeting 3



Activity 1

**★**Listen the dialog carefully, and repeat after your teacher!

Hakim : Hi, Syam. Where do you want to go?
Syam : I want to go to the library.
Hakim : Will you help me to bring these books?
Syam : Oh.. Of course. I will help you.
Hakim : Thank you very much.



## **Notes For You!**

You can ask someone's willingness by using this formula

Will + Subject + Infinitive?

Will you come to my house?

Will she help us?

Will they bring the book for you?



You can say your willingness by using this formula

Subject + Will + Infinitive

IIVER Examples:

I will help you

He will bring the book

They will follow us



Answer the questions below based on the dialog and confirm your answer to your teacher.

- 1. Where will Syam go?
- 2. Who will help Hakim to bring the books?
- 3. Where the books will be brought by Hakim and Syam?
- 4. Will Syam help Hakim bring the books?
- 5. What Syam said to say that he will help Hakim bring the books?



#### Activity 3

### Underline the willingness which is there in the text!

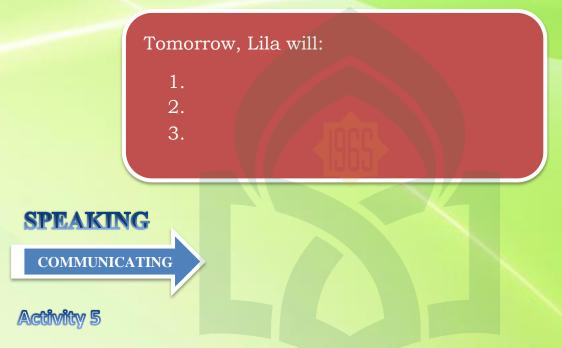


## Hello... I'm Lila.

Tomorrow, I will go to my grandmother's house. At there, there are many beautiful beaches. So, I will swim over there. In my grandmother's village, there are also interesting places, my family and I will go there.



Change your assignment with your friend and make a conclusion about the text.



#### Complete the dialog and practice with your friend.

Andi : Good morning Ica RSITAS ISLAM NEGERI

- Ica : <u>.....</u> Andi, what's wrong?
- Andi : I want to ask you. \_\_\_\_\_ you come to Ucok's birthday party?
- Ica : Yes, I will. How about you?
- Andi : Of course, I ..... come. I love party so much.

"Where there is a will, there is a way"

**M NEGERI** 



## Activity 1

## **★** Listen the dialog below and repeat after your teacher!

Icis : What are you doing Zil?

Azil : I'm looking for the new movie of Doraemon

Icis : I have new movie of Doraemon

Azil : Really? What's the title?

Icis : Yes.. The title is Stand by Me Doraemon

Azil : Will you let me copy it?

Icis : Yes, I will.

Azil : I will watch it

Icis : Let's watch it together



Write down the willingness that you listened from the dialog before!

Willingness	Meaning



### **Activity 3**

Come to your 5 friends and ask them by using this table below!

Name	things they will do	things they will do
	in the school	in the house
UN	VERSITAS ISLAM	IEGERI
	AUU	
М	AKASS	AR



### **Match the pictures of willingness and the themes**



a). . . . . . . . . . . . . . . . . .







c) .....UNIMERSITAS ISLAND) EGERI

- They will give the fishes some food
- He will help the old women to cross
- She will throw the rubbish into the trash
- They will take a permission to their parents



Make a simple dialog about asking and saying willingness, then practice it in front of your friends.

UNIVERSITAS ISLAM NEGERI ALAUDDUN MAKASSAR

"No matter how you feel, just show up, dress up, and never give up"

#### CURRICULUM VITAE



Fadillah Syam, the writer, was born on September 23<sup>rd,</sup> 1995 in Makassar, South Sulawesi. She has two brothers and six sisters. She is the sixth child of Syafruddin Syam and Rini Irawati Azis.

In 2002, she started her education in SD Inpress Tamalanrea Makassar and moved to SDN 2 Sinjai Utara in 2004 and graduated in 2007. She continued her study in SMPN 3 Sinjai Utara and graduated in 2010. In the same year, she continued her study in SMAN 1 Sinjai Utara and graduated in 2013.

In following years, she continued her study at State Islamic University (UIN) Alauddin Makassar 2013-2017. Besides a student at the University, she also actives as a tutor in PLC (Private Learning Centre) Makassar and in a community of YOT (Young On Top).

UNIVERSITAS ISLAM NEGERI ALAUDDUN MAKASSAR