


***THE DEVELOPMENT OF ENGLISH MATERIALS BASED ON 2013 CURRICULUM:  
HISTORICAL EVENT MATERIAL  
FOR THE TENTH GRADE STUDENTS IN  
SMA NEGERI 16 MAKASSAR***



A thesis

*Submitted in Partial Fulfilment of the Requirements for the Degree  
of Sarjana Pendidikan in English Education of the faculty  
of Tarbiyah and Teaching Science of  
Uin Alauddin Makassar*

By

**NUR ALISAH**

Reg. Number 20400113162

**ENGLISH EDUCATION DEPARTMENT  
TARBIYAH AND TEACHING SCIENCE FACULTY  
ALAUDDIN STATE ISLAMIC UNIVERSITY OF MAKASSAR  
2017**

## PERNYATAAN KEASLIAN SKRIPSI

Mahasiswa yang bertanda tangan di bawah ini;


Nama : Nur Alisah  
NIM : 20400113162  
Tempat/Tgl. Lahir : Bulukumba, 4 November 1994  
Jur/Prodi/Konsetrasi : Pendidikan Bahasa Inggris  
Fakultas/Program : Tarbiyah dan Keguruan  
Alamat : Btn.Bumi Samata Permai Blok D5  
Judul : *The Development of English Matcrials Based on 2013 Curriculum: Historical Event for the Tenth Grade Students at SMA Negeri 16 Makassar*

Menyatakan dengan sesungguhnya dan penuh kesadaran bahwa skripsi ini benar adalah hasil karya sendiri. Jika di kemudian hari terbukti bahwa ia merupakan duplikat, tiruan, plagiat, atau dibuat oleh orang lain, sebagian atau seluruhnya, maka skripsi dan gelar yang diperoleh karenanya batal demi hukum.

Makassar, 9 November 2017

UNIVERSITAS ISLAM NE  
Penyusun,

ALA UDDIN  
M A K A S S A R

  
Nur Alisah

NIM: 20400113162


## PENGESAHAN SKRIPSI

Skripsi yang berjudul *"The Development of English Materials Based on 2013 Curriculum: Historical Event Material for the Tenth Grade Students in SMA Negeri 16 Makassar"* yang disusun oleh saudari Nur Alisah, Nim: 20400113162, Mahasiswi Jurusan Pendidikan Bahasa Inggris pada Fakultas Tarbiyah dan Keguruan UIN Alauddin Makassar, telah diuji dan dipertahankan dalam sidang munaqasyah yang diselenggarakan pada hari Senin, Tanggal 27 November 2017 bertepatan dengan 8 Rabi'ul-Awal 1439 H, dinyatakan dapat diterima sebagai salah satu syarat untuk mendapatkan gelar Sarjana Pendidikan (S.Pd) pada Fakultas Tarbiyah dan Keguruan Program Studi Pendidikan Bahasa Inggris dengan beberapa perbaikan.

Gowa, 27 November 2017 M  
8 Rabiul Awwal 1439 H

### DEWAN PENGUJI (SK Dekan No. 2947 Tertanggal 24 November 2017)

Ketua : Dr. Kamsinah, M.Pd.I  
Sekretaris : Dr. St. Aisyah Chalik, M.Pd  
Munaqisy I : Dr. Hj. Djuwairiah Ahmad, M.Pd, M.TESOL  
Munaqisy II : Dr. H. Abd. Muis Said, M.Ed. TESOL  
Pembimbing I : Dr. Muhammad Yaumi, M. Hum, M.A  
Pembimbing II : Sitti Nurpahmi, S. Pd, M. Pd



Disahkan oleh:  
Dekan Fakultas Tarbiyah dan Keguruan  
UIN Alauddin Makassar

  
Dr. H. Muhammad Amri, Lc, M.Ag, k  
NIP. 19730120 200312 1 001

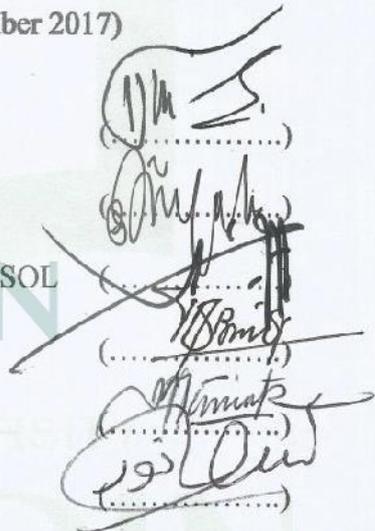
## PENGESAHAN SKRIPSI

Skripsi yang berjudul *"The Development of English Materials Based on 2013 Curriculum: Historical Event Material for the Tenth Grade Students in SMA Negeri 16 Makassar"* yang disusun oleh saudari Nur Alisah, Nim: 20400113162, Mahasiswi Jurusan Pendidikan Bahasa Inggris pada Fakultas Tarbiyah dan Keguruan UIN Alauddin Makassar, telah diuji dan dipertahankan dalam sidang munaqasyah yang diselenggarakan pada hari Senin, Tanggal 27 November 2017 bertepatan dengan 8 Rabi'ul-Awal 1439 H, dinyatakan dapat diterima sebagai salah satu syarat untuk mendapatkan gelar Sarjana Pendidikan (S.Pd) pada Fakultas Tarbiyah dan Keguruan Program Studi Pendidikan Bahasa Inggris dengan beberapa perbaikan.

Gowa, 27 November 2017 M  
8 Rabiul Awwal 1439 H

### DEWAN PENGUJI (SK Dekan No. 2947 Tertanggal 24 November 2017)

Ketua : Dr. Kamsinah, M.Pd.I  
Sekretaris : Dr. St. Aisyah Chalik, M.Pd  
Munaqisy I : Dr. Hj. Djuwairiah Ahmad, M.Pd, M.TESOL  
Munaqisy II : Dr. H. Abd. Muis Said, M.Ed. TESOL  
Pembimbing I : Dr. Muhammad Yaumi, M. Hum, M.A  
Pembimbing II : Sitti Nurpahmi, S. Pd, M. Pd



Disahkan oleh:  
Dekan Fakultas Tarbiyah dan Keguruan  
UIN Alauddin Makassar

  
Dr. H. Muhammad Amri, Lc, M.Ag.  
NIP. 19730120 200312 1 001

## ACKNOWLEDGEMENTS



*Alhamdulillah* rabil ‘alamin, the researcher expresses her highest gratitude to Allah subhanahu wa ta’ala for the opportunity, love, health, mercy and tremendous blessing that has helped the researcher finishing this thesis: *The Development of English Language Printed Materials Based’ on 2013 Curriculum: Historical Event Material for The Tenth Grade Students in SMA 16 Makassar*. This thesis is as a requirement in accomplishing the S1 Degree of sarjana pendidikan in English Education of The Faculty of Tarbiyah and Teaching Science of UIN Alauddin Makassar.

The researcher would like to thank to all of those who have given the contribution so that this script can be finished, especially to Allah SWT, to her Beloved Parents, who have given their endless love, always give support and all of their praying for the researcher. The researcher would like to deliver this thanks to:

1. **Prof. Dr. H. Musafir Pababbari, M,Si.**, the Rector of Alauddin State Islamic University of Makassar .
2. **Dr. H. Muhammad Amri, Lc., M.Ag.**, the Dean of Tarbiyah and Teaching Science Faculty of UIN Makassar.
3. **Dr. Kamsinah, M.Pd.I.** and **St. Nurpahmi, S.Pd., M.Pd.** as Head and Secretary of English Education Department of Tarbiyah and Teaching Science Faculty of UIN Makassar.
4. The researcher’s deepest appreciation goes to her beloved parents, her mother **Jumrah**, and her father **Adi Putra Darmawan** for the endless love, pray, and support.
5. **Dr. Muhammad Yaumi, M. Hum, MA** and **Sitti Nurpahmi, S.Pd., M.Pd** as the first and second advisor who had guided and assisted the researcher in writing and finishing the script. Thanks for your good advice and valuable input.


6. All lecturers in UIN Alauddin Makassar that the researcher cannot mention all the names. Thanks for your time, knowledge, advice and motivation that you have given to the researcher since study in this great campus.
7. **Drs. Yusuf, M. Pd** as the headmaster of SMA Negeri 16 Makassar Provinsi Sulawesi Selatan who has allowed and helped the researcher conducted this research. Thanks for your cooperation and contribution.
8. **Mrs. Ratna** as the teacher English and collaborator of SMA 16 Kota Makassar Provinsi Sulawesi Selatan who has allowed and helped the researcher conducting this research.
9. Thanks for the expert for valuate the researcher product, and give suggestion to make the product more better.
10. Sincere thanks to her beloved brother and sister **Aslan Syam, Fauziah**, grandparents, aunts, uncles, siblings, cousins and all of her big family who never stop asking about the completion of my study. Their messages or phone calls keep me annoyed but magically give me reason to be focus to finish my study as soon as posible, for that I am really grateful to have you them in my life.
11. The researcher very grateful to have some close friends who always support her. Her appreciation goes to **PAKKAMI'NA KAJANG** team ( **Nirwana, Syamsidar, Sri Anna Sulfia, Helpina, Irawati**) who always be the good listener for every problem the researcher faced, especially when she has to revise this thesis and re-start over and over again. Their oppinions never stop surprise me and also allow me to see my problem from a different angle.

she has to revise this thesis and re-start over and over again. Their opinions never stop surprise me and also allow me to see my problem from a different angle.

12. Big thanks to the RnD group (**Muhftahidal Sufyan, Fitria Rahmadhana, Mujahida, Ija Try Saputri, Nurdieny Fatimah Azzahra, Sri Anna Sulfia, Nurul Fadhillah Sari, A. Muhammad Khadafi**) as the researcher's team in this project for giving motivation, passion and encouragement to complete her research.
13. Her beloved big family of English Education Department 2013, especially for her best friends in group 9 and 10 whose names could not be mentioned one by one, for their friendship, togetherness, laugh, support, and many stories made together. Thanks for being such a great companion and history during study at Alauddin State Islamic University of Makassar, keep me in your mind and heart.
14. My beloved friends of KKN desa Jampu Soppeng especially for (ayang bebs) **Rezky Amaliah and Irmawati** Who always motivation and support during writing of this thesis.
15. Finally, the researcher would like to thank everybody who was important to the successful realization of this thesis. This thesis is far from perfect, but it is expected that it will be useful not only for the researcher, but also for the readers.

Makassar, October 2017

The researcher,



**Nur Alisah**  
Nim. 20400113162

## TABLE OF CONTENTS

	Pages
COVER PAGE .....	i
PERNYATAAN KEASLIAN SKRIPSI .....	ii
PERSETUJUAN PEMBIMBING .....	iii
PENGESAHAN SKRIPSI .....	iv
ACKNOWLEDGEMENT .....	v
TABLE OF CONTENTS .....	viii
LIST OF FIGURE .....	x
LIST OF TABLES .....	xi
LIST OF APPENDICES .....	xii
ABSTRACT .....	
<b>CHAPTER I INTRODUCTION .....</b>	<b>1-7</b>
A. Background .....	1
B. Research Focus.....	3
C. Research Objective .....	4
D. Research Significance.....	4
E. Research Scope and Limitation .....	5
<b>CHAPTER II REVIEW OF RELATED LITERATURES .....</b>	<b>6-12</b>
A. Operational Definition of Key Terms.....	6
B. Review of Related Literature.....	7
1. Some Previous Related Research Findings.....	7
2. Some Pertinent Ideas .....	8
C. Theoretical Framework .....	12
<b>CHAPTER III METHOD OF THE RESEARCH .....</b>	<b>13-18</b>
A. Research method.....	13
B. Development model .....	13
C. Research subject.....	15
D. Type of data .....	16
E. Research instruments .....	16
F. Data Collection Procedure .....	16
G. Try out design .....	17
H. Data analysis technique .....	17

<b>CHAPTER IV FINDINGS AND DISCUSSION .....</b>	<b>19-42</b>
A. Findings .....	19
B. Discussion .....	39
<b>CHAPTER V CONCLUSIONS AND SUGGESTIONS .....</b>	<b>43-44</b>
A. Conclusions.....	43
B. Suggestions .....	43
<b>BIBLIOGRAPHY .....</b>	<b>45-46</b>
<b>APPENDICES</b>	
<b>CURRICULUM VITAE</b>	



## LIST OF FIGURES

Page

**FIGURE 1.** Theoretical Framework.....

**FIGURE 2.** The ASSURE Model.....



## LIST OF TABLES

	Page
TABLE 1.1 Result of Questionnaire Part A.....	
TABLE 1.2 Result of Questionnaire Part B.....	
TABLE 1.3 Result of Questionnaire Part C.....	
TABLE 1.4	
TABLE 1.5	



## LIST OF APPENDICES

APPENDIX 1. Questionnaire

APPENDIX 2. Rubric for Expert and Teacher Judgment

APPENDIX 3. Teaching Material Design (Blue Print)

APPENDIX 4. Teaching Material (Product)

APPENDIX 5. Teaching Observation Instruments

APPENDIX 6. Instrument of Teaching Material Analysis

APPENDIX 7. Documentation



## ABSTRACT

**Thesis Title** :The Development of English Language Printed  
Materials Based on 2013 Curriculum: Historical Event  
for The Tenth Grade Students in SMA Negeri 16 Makassar.  
**Year** : 2017  
**Researcher** : Nur Alisah  
**Consultant I** : Dr. Muhammad Yaumi, M. Hum, MA  
**Consultant II** : Sitti Nurpahmi, S.Pd, M.pd.

---

The researcher proposed to develop historical event materials based on 2013 curriculum of the English tenth grade students in SMAN 16 Makassar. Based on the interview with the English teacher in SMAN 16 Makassar, there are some problems according to the materials and layout of the book. In addition, teacher on implementing 2013 curriculum was unprepared and the students faced difficulties in learning English since they didn't have references except students' book that provided by the government. The research design used in this study was Research and Development (R&D). The development model used was ASSURE model. The procedures included analyze learner such us general characteristic of the students, entry competencies, and learning style of the students. Then designing printed material, and developing the materials through the syllabus of 2013 curriculum. The outcome product was tried out to the tenth grade students in SMAN 16 Makassar. Then it will be evaluated by the experts. The instrument used in this study were questionnaire and rubrics for the teacher, students, and expert. In this research, teacher and expert were involved in order to validate the product. There are four aspects to validating, they are systematic organization of materials, systematic English teaching, systematic content of English, and language. To sum-up, the result of this student's book analysis by the expert was well-qualified as on reference used in teaching English material. So, the product was expected to be able to help both the teachers and students in learning and teaching English especially historical event material.

UNIVERSITAS ISLAM NEGERI  
**ALAUDDIN**  
M A K A S S A R

## CHAPTER I INTRODUCTION

### *A. Background*

Printed teaching materials is a very common learning materials used by teachers instructors. Printed materials containing subject matter or content that aims to achieve learning as outlined by using printing technology. A printed instructional materials containing learning materials are included in the subjects in accordance with the discipline of science as well as other information.

Printed materials are printed instructional materials in accordance with the school's curriculum is used, systematically arranged for use in the teaching-learning process. printed materials must have the ability to explain that clearly to assist the student in the learning process, both in the guidance of teachers or individually. Printed teaching materials consist of various types including modules, handouts, worksheets, books. In this case, the researcher will develop one of English language printed material such as book that used in the tenth grade students based on 2013 curriculum.

On July 2013, the education system in Indonesia establishes a new curriculum that is 2013 Curriculum. There are many factors underlying the establishment of the 2013 Curriculum including in the Law No. 20: 2003 that concerns the purpose of national education to develop students' potentials to become persons of faith and fear of God, noble, healthy, knowledgeable, capable, creative, independent, and become citizens of a democratic and accountable<sup>1</sup>

After making observations, the researchers identified several weaknesses in the existing teaching materials. Among them; Too many exercise, the material are not familiar and not synchronized the title with the contents.

---

<sup>1</sup> Alfira Veronica Mangana, Developing Personal Introduction and Thing List Material Dealing with 2013 Curriculum of The Seventh Grade in MTsN Balang-balang, UIN Alauddin Makassar: 2016

It is inevitable that the teaching of English is require teaching material. Teaching materials is very important considering the teaching materials is a forum for students to gain additional knowledge, facilitate teachers in implementing the learning, establish communications effective learning between teachers and learners because students will feel more confident to the teacher, make learning activities more attractive, and others. However, teaching materials that have been chosen so far is still relying on exercises thus so confusing for learners. When they want to complete the exercises they have difficulties because it is not preceded by the provision of an adequate sample, the consequences majority of students feel bored, boredom lead to disinterest on the quality of teaching learning material consequently cannot be realized properly.

Similar to what was previously mentioned teaching material are still not very familiar so that learners trouble to explain the events mentioned, well good learning as foreseen in the curriculum of 2013 is learning that explores the value of local advantages because one of the issue is thinking globally act locally.

To clarify the issue, on 15 November 2016 investigators conducted preliminary study.

Based on the researcher interview with one of the English teachers in SMAN 16 Makassar, there are so many problems according to the material and layout of the book. Have found that the material is not appropriate.

Mrs. Ratna as the people interviewed also said that in the book the authors should preferably derive from expert. Besides, there are titles that do not correspond with the chapter, one example is a matter of talking about self, it is not in accordance with the topic. Likewise, should people talk when we want to the practice of listening is from the native speaker. In addition, Mrs. Ratna also added the need for the addition of examples in each chapter so that students more easily understood and to understand the material.

After identifying the problems mentioned above, the researcher think that these materials still need to be improved, in addition to the design in a book also support the interest of students to learn and easy to understand. That students easily learn the contents of the book. Teachers must have a reference as a source for teaching. Teachers should not only focus on the book provided by the government but also requires additional resources to help them more easily on teaching materials and students enjoy and understand the material. Another reason why the researchers really wanted to develop English language material in the absence of other sources for the teacher but the book provided by the government while teachers are required to design their own material as possible.

Therefore, it is still necessary in the development of teaching materials, which teachers are required to design their own material as interesting and creative as complicated on this point to attract students. Thus the researchers wanted to design this book to correct the weaknesses found in the book.

From this problems, the researcher will be more focus on developing the English material dealing with 2013 curriculum and specifically for 3.7 and 4.7 basic competences careas a step to reach a good and meaningful learning environment

#### **B. *Research Focus***

Based on the background explained previously, the researcher formulates the problem statement as follow;

1. What is the English material currently used at SMA Negeri 16 Makassar?
2. How is the development of “historical event” material based on 3.7 and 4.7 in 2013 curriculum for the tenth grade students at SMA Negeri 16 Makassar?
3. How are the validity and acceptability of the teaching material of “historical event” for the the tenth grade students at SMA Negeri 16 Makassar?

### **C. *Research Objective***

Based on the research problems stated previously, the objectives of this study as follows:

1. To identify English material currently used at SMA Negeri 16 Makassar
2. To develop “historical event” material based on 3.7 and 4.7 basic competence 2013 curriculum for the tenth grade students at SMA Negeri 16 Makassar
3. To examine the validity and acceptability of teaching material of “historical event” for the tenth grade students at SMA Negeri 16 Makassar

### **D. *Research Significance***

#### **1. Theoretical Significance**

This research is expected to give knowledge contribution on how to develop effective materials for tenth grade at the student in SMAN 16 Makassar especially for historical event material.

#### **2. Practical Significance**

##### **a. Significance for the Researcher**

By this research, the researcher itself can add insight, knowledge, and experience regarding the broad scope of education, especially regarding the development of teaching materials based on the 2013 Curriculum. Moreover, this research is expected to give great contribution to the other researchers as a reference for further studies on a similar topic.

##### **b. Significance for the Students**

By this research, the researcher really expect that all of the students can understand how to tell the historical event based on the 2013 Curriculum.

##### **c. Significance for the Teachers**

By this research, the researcher really expect it will help the English teacher to choose the appropriate samples or supplementary materials in teaching learning process especially in historical event based on 2013 Curriculum in the class

d. **Significance for the Institution**

By this research, the researcher expect that this research really might be additional reading resources for students who want to develop their knowledge about historical event materials based on 2013 Curriculum. Afterward, the researcher hopes that the teaching materials can be a product in the manufacture of handbook for the tenth grade of Senior High School as his original desires.

E. ***Research Scope and Delimitation***

The delimitation of this study is focused on developing historical event materials of the tenth grade in SMAN 16 Makassar. Furthermore, this research is only to develop historical event materials based on chapter on the Tenth Grade dealing with 2013 Curriculum.

The content of 3.7,4.7 basic competences is about analyzing social function, text structure, and language text elements on identify exposure according to the its use and analyzing social function, structure, and language text elements in recount text about historical event.

F. ***Operational Definition of Key Terms***

In order to have a better understanding and to avoid missinterpretation about the terms used in this study, they are:

1. **The Development of English Printed Material**

Developing refers to making or designing a new product, ideas, or system. Developing is as the one of key terms because the research design that Researcher uses is Research and Development (R&D). In this research, the researcher develop historical event materials dealing with 2013 curriculum for the tenth grade students.

English material consist of two words. First is English and second is material. English is an important language in the world. As we know, English is an international language which used by people in this world for communication with the other people from the other countries. Not only for communication but also, English is used in educational world such as in textbook for students. While material mean anything which is used to help to teach language learner.

As a conclusion, English material is information or ideas for used in creating a book or anything which is used to help to teach language learner which consist of used English as a language in the book.

## **2. Historical Event**

Historical event is a material based on 3.7 and 4.7 Basic Competence of the 10<sup>th</sup> grade syllabus of 2013 Curriculum. It is about how to tell historical event to others.

In this case, the researcher design effective teaching materials especially for teaching historical event based on 2013 Curriculum. It is designed and developed by the researcher to improve the students' understanding, to give a good sample for the teachers in learning process, and to give one of the references for the institution (school), especially in the tenth grade of SMAN 16 Makassar.

### **1. 2013 Curriculum**

The general plan of instruction that include retelling a series of past events, usually in the order they occurred. The material topics are about let go which is containing ecotourism destination, historical places containing several famous historic buildings, and

waterfall which is containing famous waterfalls known to the majority of students by considering three aspects of characteristics; 1. Based on 2013 curriculum, 2. Need analysis based, 3. Local content.

It is designed to ensure that the students will achieve the purpose of the lesson. Also, it allows for the evaluation of the students' needs. Then, it provides simple procedure to design and develop materials.



## CHAPTER 11

### LITERATURE REVIEW

#### A. Some Previous Related Research Findings

This part, the researcher consists of some previous related research findings and some pertinent idea, some of them are states below :

Yudistiya Utari, Sherly (2014) in her thesis : “ *Pengembangan Media E-Book Pada Mata Pelajaran Bahasa Inggris Kelas X Di SMA Negeri 2 Padang Panjang*”She conclude that on testing the effectiveness of learning, known to the average value obtained by the experimental class is 77.94, this average value is higher than the control class that does not use the media e-book learning but only using English textbooks. the average achieved by the control group was 73.94. thus it can be concluded that the use of e-book media in field trials has met very good categories and fit for use in learning English in SMA Negeri 2 Padang Panjang Grade X<sup>2</sup>.

Ganjarsari (2015) found out from her survey on students of 7B class of SMP Wahid Hasyim Malang that the newest curriculum, 2013Curriculum,which consists of many materials in one chapter make the students are considering to get bored. Therefore, the teacher should provide interesting media and material to the students. By her study, she conducted a research in developing the song to teach language components for the seventh graders of SMP Wahid Hasyim Malang that evidently can support the learning activity and improve students’ mastery in vocabulary, pronunciation, and grammar<sup>3</sup>.

#### 1. Some pertinent ideas

##### a. Concept of material development

---

<sup>2</sup>Sherly Yudistiya Utari, “*Pengembangan media E-book pada mata pelajaran bahasa inggris*”, Thesis (Surakarta:Universitas Sebelas Maret Surakarta, 2014), p. 68.

<sup>3</sup>Ganjarsari. “*Developing The Song To Teach Language Components*”, Thesis (Malang:UniversitasBrawijaya, 2015) h.50.

According to Tomlinson (1998:2), material development is everything made by people (the writers, the teachers, or the learners) to give and utilize information and provide experience of the using language, which is designed to promote language learning. So, in developing materials they need to identify, first, learners' needs and consider the objective of the learning. Then, they can develop the materials by adapting them in order to improve or to make them more suitable to learners' needs. Adaptation can be carried out by reducing, adding, omitting, modifying, and supplementing learning materials.<sup>4</sup>

#### b. Concept of Historical Event

Historical event is one of the materials in 2013 Curriculum syllabus at the first semester of Tenth grade student.

Recount is a kind of genre that has social function to retell event for the purpose of informing or entertaining. The tense that used in recount text is past tense. Social purpose of recount is to reconstruct past experiences by retelling events in original sequence. We can look at the sample of recount in personal letters, police report, insurance claims, and incident reports<sup>5</sup>

#### c. Concept of 2013 Curriculum

English is stated as an adaptive subject that has two major purposes. First is to comprehend the basic knowledge and skill program achieved, and second is to implement those skills and knowledge so that the students can interact well using spoken and written English at the intermediate level (BSNP, Jakarta: 2006). According to the Laws of Education System No. 20 of 2003, a curriculum includes some ways or methods as manual or learning activities in order to achieve some specific educational purposes. The recent

---

<sup>4</sup>Brian, Tomlinson. *Materials Development in Language Teaching*. United Kingdom: Cambridge University Press. 2011.

<sup>5</sup>Ken hyland "Genre and Second Language Writing" (America: The University of Michigan 2004).

curriculum applied in school is curriculum 2013. It points out that the aim of education is to develop three aspects of student's competences which are attitude, knowledge, and skill<sup>6</sup>.

According to Misykat Malik Ibrahim (2014: 28) curriculum development in 2013 is a further step development of competency-based curriculum that has been initiated in 2004 and the KTSP 2006, which includes competency attitudes, knowledge, and skills in an integrated manner<sup>7</sup>

There are four competences for the 2013 Curriculum, according to Misykat Malik Ibrahim 2014: 47 that:

- 1) Kompetensi inti-1 (KI-1) for religious competence
- 2) Kompetensi inti-2 (KI-2) for social competence
- 3) Kompetensi inti-3 (KI-3) for cognitive competence
- 4) Kompetensi inti-4 (KI-4) for skill competence

#### **B. *Theoretical Framework***

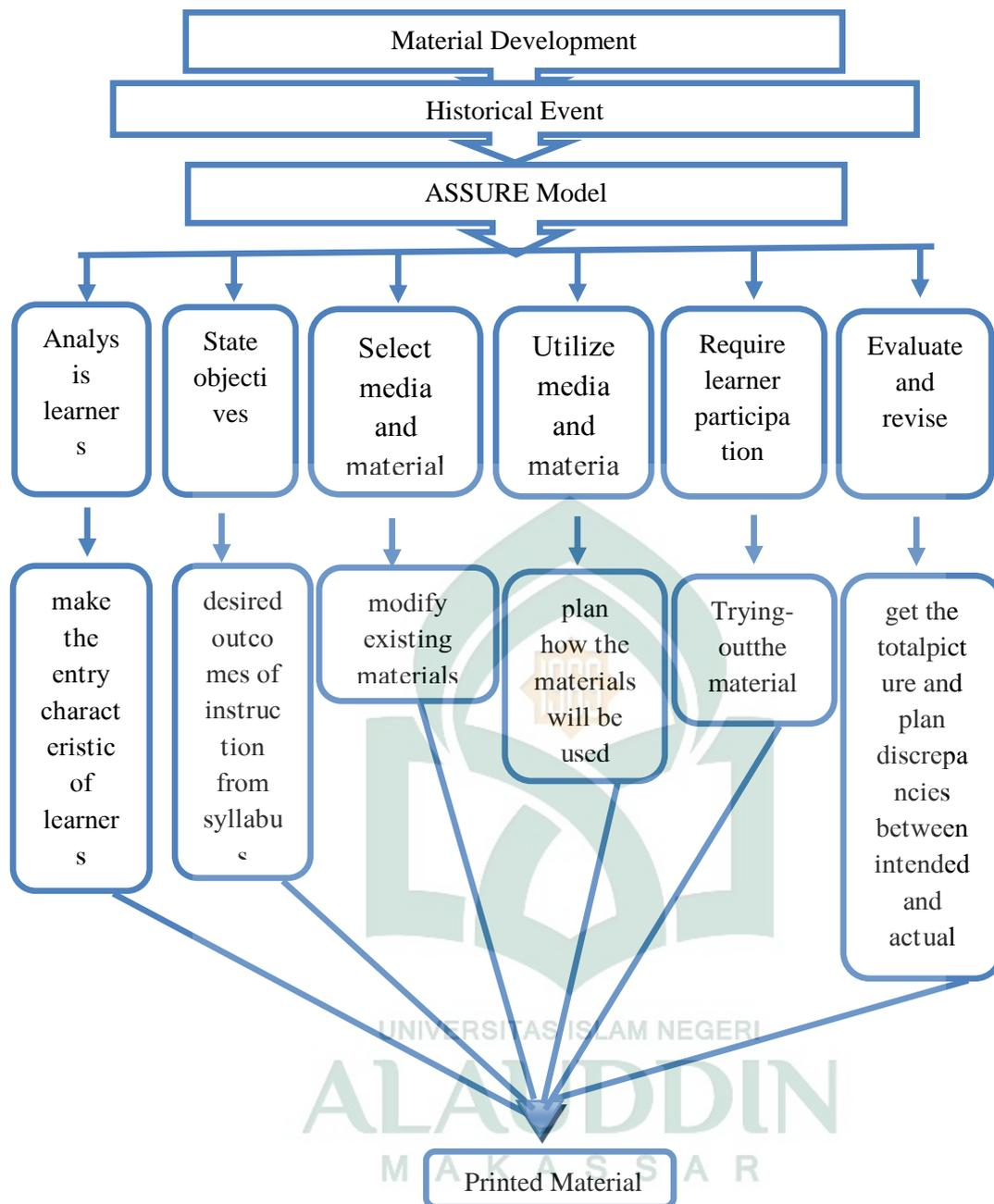
The theoretical framework of the study is summarized in a visual illustration below:

UNIVERSITAS ISLAM NEGERI  
**ALAUDDIN**  
M A K A S S A R

---

<sup>6</sup>Yohana Dian RatnaPurnamasari. "Developing English Learning Materials For Grade Students of Beauty Study Program". Thesis. (Yogyakarta: English Education Department Faculty of Language And Arts State University Of Yogyakarta 2015). p7-8;

<sup>7</sup>Misykat Malik Ibrahim. "implementasikurikulum"(Makassar: Alauddin University Press, 2014), p. 28.



*Figure I: Theoretical Framework*

The study is aimed at developing historical event materials for the tenth grade students of SMAN 16 Makassar. Based on the 2013 Curriculum, teachers as educators and

facilitator should be able to implement the 2013 Curriculum in teaching and learning processes. They have to be productive, creative, innovative in teaching process and be able to develop the students' competence. It is stated that one of the purpose is to make the teachers able to vary the learning and teaching activities in the class so that the students will feel happy and enjoy in learning English.

Since the teacher only uses an English module and a students' handbook that do not vary the learning activities based on 2013 Curriculum in the class. Here, the teacher should provide some kinds of supplementary materials that support the English teaching process. In this time, the students have a strong sense of fun, delight in talking, fantasy, imagination, and movement. Related to these points, the activity in the developed materials especially historical event. The reason why the material needs to be developed is that there were lacks of learning resources that provide enough opportunities for the students to active and to use the objectives of language in daily life. If there were no materials that provide activities for the students, the objective of the English learning process will not be successfully achieved.

The problem needs to be solved. One of the ways to handle this problem is to develop supplementary materials especially the materials stated previously. There are many models in developing teaching materials. One of them is ASSURE, therefore ASSURE model is used in this study. ASSURE model that consists of Analyze learners, State objectives, Select media and materials, Require learner participation, Evaluate and revise<sup>8</sup>.

The reason why the researcher chose ASSURE model in this study because it is suitable with the research. There are some instruments that will be used by the researcher in every phase to measure the rate of quality of the developed materials. In analyze phase, researcher will make the entry characteristic of learners by using questionnaire. Then, state

---

<sup>8</sup> Kent L. Gustafson dan R. M Branch, *Instructional Development Models* (New York: ERIC Clearinghouse on Information & Technology, 2002).

objective phase, researcher will state the desired outcomes of instruction in specific and measurable terms from derived syllabus.

The next phase is select media and material in this phase the researcher will modify existing materials and indicate that original development may sometimes be possible by connecting the first and the second phase. After that is utilize media and materials phase, in this phase the researcher will plan how the materials will be used to implement the methods by preview the materials and practice the implementation, prepare the class and ready the necessary equipment or facilities and conduct the instruction using the utilization techniques described in the chapters, next is require learner participation phase, in this phase the researcher will required learner active mental engagement by trying out the material.

The last is evaluate and revise phase, in evaluate the researcher will assure both learner achievement of the objectives and the feasibility of the instructional process itself to get the total picture. revision is then planed base on discrepancies between intended and actual outcomes and any noted deficiencies of the material by giving rubric to the expert.

If all of the phases are clearly fix, the final product that contains of historical event dealing with 2013 Curriculum can be used as a “printed material” to support the teacher in teaching English in the tenth grade class.

## CHAPTER III

### METHOD OF THE RESEARCH

#### **A. *Research Method***

This research is Research and Development (R&D). It has many models which can be applied by researchers such as ADDIES' model, Borg & Gall model, Dick and Carey model, Kemp model and many others. Based on those models stated previously, the researcher will use ASSURE because this model is allows the use of external resources and technology other than simple teaching using textbooks, focus on step by step instruction for instructor to see the pros and cons of the lesson, provides lesson planning foundation while allowing creativity from the instructors, students can use computer software to make revisions to their homework quick and easy<sup>9</sup>.

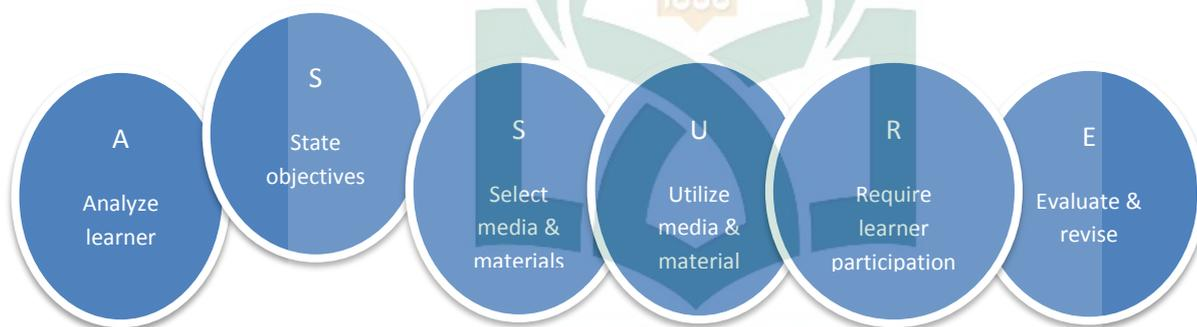


Figure 2, The Assure Model

**ALAUDDIN**  
M A K A S S A R

#### **B. *Development Model***

The procedures in developing Historical Event material with ASSURE model which provides six phases;

##### **1. Analyze learners**

---

<sup>9</sup>Lixinhan. "The ASSURE Model: Integrating Technology into Learning" (University of Victoria) p.09

The A for *analyze learners* acknowledges the importance of determining the entry characteristic of learners. Henich, Molenda, Russel, and Smaldino caution teachers about the feasibility of analyzing all learner attributes. They suggest that only selected “general characteristics” (e.g., grade level, job or position, and cultural and economic factors) and selected specific entry competencies (e.g., knowledge, technical vocabulary, attitudes, and misconceptions) be examined. They also suggest that “learning style” (anxiety, aptitude, visual and auditory preference, and so on) be considered, but acknowledge problems of defining and measuring these characteristics.

## **2. State objectives**

Their second step, S, for *state objectives*, emphasizes the need to state the desired outcomes of instruction in specific and measurable terms. A rationale for stating measurable objectives is presented, including their role strategy and media selection, assessment of learning, and communicating the intent of the instruction to learners. (The ABCD format—representing *audience, behaviors, condition, and degree*—they suggest for writing complete objectives is easy to remember and apply.) The second S in their model, *select media and materials*, recognizes that most teachers have little time for designing and developing their own materials. However, the authors do discuss the option modifying existing materials and indicate the original development may sometimes be possible. The procedures and criteria they present for selecting media and materials provide useful guidelines to teachers and those assisting teachers in that task.

## **3. Select media and materials**

The second S in their model, *select media and materials*, recognizes that most teachers have little time for designing and developing their own materials. However, the authors do discuss the option modifying existing materials and indicate the original development may sometimes be possible. The procedures and criteria they present for

selecting media and materials provide useful guidelines to teachers and those assisting teachers in that task.

#### **4. Utilize media and materials**

The u, or utilize media and materials step, in their model describes how teachers need to plan for utilizing the selected media and materials in the classroom. The practical advice they offer recognize and realities of most American classrooms and the fact that teachers play a central role in delivering most instruction

#### **5. Require learner participation**

The r, require learner participation, step in the assure model emphasizes the importance of keeping learners actively involved. The role of feedback and practice are also described. While one might question why learner participation is singled out over and above other design considerations and elevated to a step in the assure model, Henich, Molenda, Russel and Smaldino consider it to be of primary importance.

#### **6. Evaluate and revise**

The last, e for Evaluate and revise, is in reality two steps; evaluate and revise. They discuss the importance of evaluating the “total picture” to assure both learner achievement of the objectives and the feasibility of the instructional process itself. Revision is then planned based on discrepancies between intended and actual outcomes and any noted deficiencies of the media, methods or materials<sup>10</sup>.

### ***C. Research Subject***

The subject that researcher use in this research is the Tenth grade students of SMAN 16 Makassar. The subject is selected by the researcher because the English teacher

---

<sup>10</sup> Kent L Gustafon & Robert Maribe Branch “*Survei of Instructional Models*” (New York: Syracuse University), p. 22-24;

of the first year students in this school has been using 2013 Curriculum in teaching the materials in the class.

#### **D. *Type of Data***

There are two type of data obtained in this study; qualitative data and quantitative data. Qualitative data are gathered from the experts' and teacher's judgment rubrics, experts' worksheets, and questionnaire of students. From the experts' judgment and worksheets, researcher can obtain some information about the strengths and weaknesses of the developed material. Meanwhile, from the questionnaire, researcher can obtain some information about the general characteristics, entry competencies, and learning styles of the students especially about historical event materials.

#### **E. *Research Instruments***

This research used three kinds of instruments. They are rubric, questionnaire and interview.

The first, rubric is used to evaluate or validate the product. It consists of seventeen (17) criteria to be evaluated in term of *cover design, letter, typing, spacing, layout, organization of materials, instructional objectives, topics, examples, exercises, activities, instruction, coverage of materials, language, summary, and glossary*<sup>11</sup>.

This rubric is addressed to experts, students, and teachers. Experts' judgment rubric is used for formative evaluation whereas rubric for students and teachers are used for summative evaluation.

The second is the questionnaire is given to students for conducting need analysis. The third instrument is interview that given to the teacher.

#### **F. *Data Collecting Procedure***

---

<sup>11</sup> Miftahul Khoir, "Developing English Learning Materials for Young Learners Based on Needs Analysis", *Thesis* (Makassar: School of Graduate Studies, State Islamic University of Alauddin, 2015).

The data collecting procedures in this research begin from the teacher came into to class with bring questionnaire consist of several topics for the students or research subject. The teacher asks to the students to answering the questionnaire during 30 minutes. After that the researcher collected the questionnaire from the students. The result from the students' questionnaire about the topics are the next topics for the next printed material whose developed by the researcher in this research. After determine several topics the researcher develop the printed material through two phases: need analysis and instructional design.

Furthermore, the researcher conduct a pre-validation and past-validation after the researcher conduct the first try-out toward the expert content, the last phases is analyzing the data through formative evaluation to determine the experts' validation and the students' acceptability.

#### **G. *Try Out***

The try-out design of the study is design evaluation. In this case, the product given to the teacher and next the teacher will try this product out to the students in the classroom in order to evaluate the quality of the developed materials. It is beneficial to find out the appropriateness of the product in the real situation later. Furthermore, experts, teacher, and researcher will work together to evaluate the result.

#### **H. *Data Analysis Technique***

In line with the data of this research, there is a kind of technique in analyzing obtained data; qualitative. Depending on the basic philosophical approach of the qualitative researcher, many methods exist for analyzing data.

According to Patton, data analysis is the process of arranging the sequence of data, organized into a pattern, category, and description of the basic unit. Miles and Huberman in

Thomas (1994: 10) stated that qualitative data analysis consists of three concurrent flows of activity: data reduction, data display, and conclusion drawing/verification.

In data reduction phase, the data obtained from the field is quite a lot for it. So, it should be noted carefully and detail. The more longer researchers in the field, the amount of data obtained more and more complex and complicated. So that, it needs to be done analysis of data through data reduction. Data reduction means to summarize, pick things that are the principal focus on things that are important, look for themes and patterns. Thus the reduced data will provide a clearer picture and facilitate researchers to conduct further data collection and search when needed.

In the second phase, after reduction data, the next step is data display. In qualitative research, data presentation can be presented in a brief description, the relationship between categories and the like. The most commonly used for the presentation of qualitative data is the narrative text. With displaying data will make it easier to understand what is happening, to plan further work based on what is understood it.

The last phase, Conclusion drawing / verification, the initial conclusion is temporary and will change if there is not found strong evidence supporting the next phase of data collection. But if the initial conclusion is supported by strong evidence which is valid and consistent when researchers returned to the field to collecting data, the conclusions put forward a credible conclusion<sup>12</sup>

The second technique is quantitative. The researcher use the assessment format in the following ways:

---

<sup>12</sup>HarvitoKaezar. "Teknik Analisis Data." post on 9 February 2016. accessed on 11 November. <http://harvithokzr.blogspot.co.id/2016/02/teknik-analisis-data.html>.2016.

Table 1.1

*The Criteria Score of Expert Rubric*

Criteria Score	
4 Strongly Agree	
3 Agree	
2 Disagree	
1 Strongly Disagree	

After that, find the highest score by:

$$\text{Highest score} = \text{Number of validator} \times \text{Number of indicators} \times \text{Maximum Score}$$

Determination of the value of validity by means

$$\text{Validity value} = \frac{\text{Number of scores obtained}}{\text{Maximum score}} \times 100.$$

Provide the assessment of validity with criteria such as the following:

Table 2.1

*The Validity Criteria of Expert Rubric*

Validity Value (%)	Criteria
90- 100	Very Valid
80- 89	Valid
60- 79	Quite Valid
0- 59	Invalid

Thus, from the percentage formula above, the researcher can conclude the percentage level of validity of her product based on predetermined criteria.

## CHAPTER IV

### FINDINGS AND DISCUSSION

#### A. *Findings*

The result of the research finished based on ASSURE model which had been done on the development. Furthermore, this section presented some results in the developing English Materials for Historical Event. They included the result of needs analysis, the result of product design by utilizing the qualitative method, and the results of validation by analysing the correction and suggestion from experts.

##### 1. **The result of teacher interview related to the English material currently used**

The result of teacher interview, indicated that the teachers currently used single source from textbook only. This textbook is compulsory one textbook provided by school. The next books are designed for fulfillment of 2013 curriculum.

In fact, there are many problems found in the book. As the teacher interview, the researcher identified several weakness in the existing teaching materials. Among them; the material contained in the book does not use local content, thus making it difficult for students to understand because it is not familiar to them. The materials provided also does not fit the needs of students because too many exercises while very few examples, thus making students confused in doing the task.

The teacher said that teaching materials that have been chosen so far is still relying on exercises thus so confusing for learners. When they want to complete the exercises they have difficulties because it is not preceded by the provision of an adequate sample. Additionally, in the book also found the title that is not sync with the contents and also found some error grammar rules. The teacher said that the layout of the book is not interesting. Consequently, the majority of students feel bored. Boredom causes disinterest in the quality of teaching materials that can not be realized properly.

## 2. The result of ASSURE Model

### a. analyse learner of developing learning materials based on the student's questionnaires

The questionnaires consisted of three parts. The first was systematic organization of integrated English materials. The second was systematic English teaching which was appropriate with the learning activities and the third was systematic content of English materials covered the syllabus of the 2013 curriculum. After distributing the questionnaires, in systematic organization of integrated English materials part, then the findings were concluded in this part into a table as shown below;

Table 3.1 Result of questionnaire part A

No.	Characteristics	Answer	Conclusion
1.	<b>Amount of student</b>		
	Male	13	Most of the students are female
	Female	14	
2.	<b>Address/Location</b>		
	City	26	Most of students live in the city
	Gowa	1	
3.	<b>Previous School</b>		
	Good Quality		Most of the students graduated from medium quality school
	Medium		
	Low		
4.	<b>Religion</b>		
	Islam	27	All the students are Muslim
5.	<b>Mother Tongue</b>		
	Bahasa Indonesia	24	Most of the students mother tongue is Bahasa Indonesia
	Bahasa Makassar	6	
6.	<b>Ethnic</b>		
	Bugis	2	Most of the students is Makassar
	Makassar	20	
	Mandar	1	
	Enrekang	2	
	Mixed Ethnic	3	
7.	<b>Personal Gadget</b>		

	Handphone	9	All the students have gadget, Smartphone is the most
	Smartphone	18	
<b>8.</b>	<b>Father Education</b>		
	Elementary School	2	Most of their father are graduate from Senior High School
	Junior High School	2	
	Senior High School	18	
	Bachelor	5	
<b>9.</b>	<b>Mother Education</b>		
	Elementary School	4	Most of their mother are graduate from Senior High School
	Junior High School	1	
	Senior High School	18	
	Bachelor	2	
<b>10.</b>	<b>Parent Income</b>		
	100.000-500.000 K	5	Most of the students from Medium-economic Level
	500.000-1.000.000 M	6	
	1.000.000-2.000.000 M	9	
	2.000.000-5.000.000 M	8	
	5.000.000-20.000.000 M	-	

In part A, consist of 13 male and 14 female, most of them are live in the city and most of them are graduated from medium quality school, all the students are muslim, most of the students mother tongue is bahasa Indonesia of the students ethnic is Makassar, all of the students have gadget but smartphone is the most, most of their father and mother graduate from senior high school, and most of the students from medium economic class level.

Furthermore, part B came into a conclusion as shown in a table below;

Table 4.1 Result of questionnaire part B

No.	Questions	Answer	Conclusion
1.	<b>Common Obstacle in learning English</b>		

	The limitation of Vocabulary	5	
	Lack of knowledge in grammar	3	Most of the student's obstacle in learning English are difficulty in pronunciation and the limitation of vocabulary
	Difficulty in pronunciation	18	
	Other	1	
2.	<b>The most difficult skill</b>		
	Listening	6	Most of the students considered speaking is the most difficult skill
	Speaking	14	
	Reading	4	
	Writing	3	
3.	<b>Join English Course</b>		
	Yes	3	Most of the students not join English course
	No	24	
4.	<b>Knowledge about recount text</b>		
	Really know	2	Most of the students know about Recount Text
	Know	13	
	Not Really	7	
	Not Know	5	
5.	<b>The way of learning Recount Text</b>		
	Individually	5	Most of the students choose learn Recount Text in group
	Pair	7	
	Group	16	
6.	<b>Kinds of personal experience</b>		
	Fun experience	7	Most of the students choose funny experience
	Funny experience	13	
	Sad experience	7	
7.	<b>Familiar Historical Event</b>		

	G/30 SPKI	4	Most of the students familiar about Sumpah Pemuda
	Sumpah Pemuda	17	
	Bandung Lautan Api	6	
8.	Familiar hero's Biography		
	Sultan Hasanuddin	15	The most familiar hero is Sultan Hasanuddin
	R.A Kartini	10	
	Pangeran Diponegoro	2	

From the result of entry competencies question, the researcher conclude that; most of the students's obstacle in learning English are difficulty in pronunciation and the limitation of vocabulary, most of the students considered speaking skill is the most difficult skill, just 1 of 27 students ever join the English course, most of the students ever hear about recount text material, most of the students choose learn recount text in group, most of the students choose funny experience to tell, most of the students familiar about historical event sumpah pemuda, and Sultan Hasanuddin is the most familiar hero they know.

Then, also the part C was found data as shown in the table below;

Table 5.1 Result of questionnaire part C

No.	Characteristics	Answer	Conclusion
1.	<b>Learning Style</b>		
	Audio	12	Most of the students are Audio and Kinestetik
	Visual	7	

	Kinestetik	8	
2.	<b>Learning (Manner)</b>		
	Individual	5	Most the students choose group as the most effective
	Pair	6	
	Group	16	
3.	<b>Enthusiasm</b>		
	The Appearance of Learning Material is Attractive	13	
	The Learning Media is Creative	8	The students enthusiasm with creative media in learning and the appearance of learning material
	The learning model is varied and different from usual	4	
	Other	2	

Part C consisted of 3 questions as conclusion found that the students were liked a learning style with audio and kinestetik style in the learning process. They also liked to do project with a group. And the students enthusiasm with creative media in learning and the appearance of learning material during the learning process.

#### b. State Objective

In this step, emphasizes the need to state the desired outcomes of instruction in specific and measurable terms. A rationale for stating measurable objectives is presented, including their role strategy and media selection, assessment of learning, and communicating the intent of the instruction to learners. And the researcher write down the state objective according to the topic below;

##### a. *Unit 1, My funny Experience*

After studying this unit the students are expected to be able to:

- 1) Identify the content, social function, text structure, and linguistic elements of simple recount text about personal experience
- 2) Explain the contents of the text that tells the personal experience correctly by observing the purpose of communication, text structure and linguistic elements of text recount according to the context of its use
- 3) Tell the personal experience orally write with attention to the social function of the text structure, and the linguistic element of recount text in context

b. *Unit 2, Historical event*

After studying this unit, the students are expected to be able to:

- 1) Identify the purpose of communication, the structure of the text and the language elements of the recount of the historic event of oral and write in the context of its use
- 2) Explain the content of oral and written text that tells historic events correctly with regard to the purpose of communication, text structure, and linguistic elements of text recount according to context of use
- 3) Provide information about historical events orally and write with regard to social functions, text structure, and elements of text recount in context

c. *unit 3, Biography*

After studying this unit, the students are expected to be able to:

- 1) Describes the social function, text structure, and element of recount text of simple oral recount text and write about a person's biography in the context of its use
- 2) Explain the contents of the text that tells the biography of a person orally and write with attention to social functions, text structure, and linguistic elements of recount text in context of its use
- 3) Telling the biography of a person orally and in writing with attention to the social function, text structure, and linguistic elements of recount text in context of its use

c. **The Result of the Select Media and Materials**

a. Content Materials

In the second topic, it covered 3.7 and 4.7 competencies based the syllabus of 2013 Curriculum about recount text The topic leaded 7 meetings from 3 contents as stated before. The content of materials for the fifth meeting was about my funny experience, historical event and biography.

b. Primary Skill

Same with the first topic, in the second and the third topic, speaking, reading and writing was the skill most used as core skill.

c. Scientific Approaches

In the first topic, the teacher asked students to answer the warming up question. Next the teacher ask them to match the vocabulary with the Indonesian equivalent in the box. Next they followed the teacher in pronouncing words on the book. And then they were given opportunity to learn about recount text structure, next they were given opportunity to read the passage about wrong person to answer the question comprehension in the questioning phase. Next the teacher ask the students complete the vocabulary in the column and they are allowed to associate their answer to their friends. In the other time the teacher makes them in the group to match recount text structure in the column, after that the students are asked to analyze the wrong person text based on the recount text structure and they allowed to share their answer with their friends, next they were give opportunity to learn about using past verb by read a passage that using past verb, next the teacher ask the students to arrange the unstructured sentence, then the students are directed to make sentences using past verb in the column, and then they were directed to read the text wrong person again and underline the past verb in the passage, they were allowed to share their answer with their classmate. After that the students are asked to write down their funny

experience and retell in front of class. Furthermore the students were allowed to do the reflection after learn the unit one.

In the second topics, the students observe historical events picture and match the pictures with the titles. Next they were asked to match the correct meaning of the word in the box in bahasa Indonesia, and they were allowed to compare their work with their classmates. Next, they followed the teacher in pronouncing words the book. And then, they were given opportunity to read the passage about The Indonesian Youth Pledge to answer the question comprehension in the questioning phase. After that the teacher asked the students to makes groups and complete the sentences using words in the box, next the students asked to complete the sentences using past continuous, and then the students directed to reread the Indonesian youth pledge text and find the recount text structure and they were allowed to share their answer with other group, after that the students were directed to sit with their group and try to understand the explanation about simple past tense then answer the question comprehension in the questioning phase, then students were directed to arrange the unstructured sentences, and then the teacher read a passage then the teacher ask the students questions, then the students are asked to write a historical event and retell in front of class. After that, the students were allowed to do the reflection after learn the unit two.

In the third topic, the students answer the warming up questions, then they were asked to match the words in the column with their Indonesian equivalent then they compare their work with their classmates, and then the students followed the teacher pronouncing the word on the book. Next the teacher read the passage about Sultan Hasanuddin and then ask the students make the short biography of Sultan Hasanuddin then they answer question in questioning phase, next the students directed to make their father or their mother short biography and they have to to retell in front of class, after that the students allowed to read

passage about Raden Ajeng Kartini and then they answer question in questions phases. Last the students asked to do the reflection phase.

d. Learning Instruction

Type of activity here as stated before were the type of the project or assignment given. It could be self-activity, pair activity, group, etc. Furthermore the first topic include 15 activities, the second topic 14 activities and the last topic was 17 activities.

The last learning instruction, text structure, in the first topic the generic structure about recount text, the second topic is the use of simple pas tense. And the third topic is the use of irregular verb.

In addition, the learning instructions stated previously were designed based on the syllabus of 2013 Curriculum especially in the text structure and activity. Thus, the analyze learners was also been a resources in designing the product especially in type of activity and the appearance of the product.

**d. The Result of Utilize Media & Material**

a. *Reviewing the materials*

In this section, the researcher makes sure that the material completely ready before beginning the lesson.

b. *Preparing the material*

The researcher prepares the material by bringing the full copies of the material to the students.

c. *Preparing the environment*

The researcher checks the classroom condition. The researcher should make some trials before the teaching stage against any possible misfortunes.

d. *Preparing the students*

It is well-known that there is a close relationship between the readiness levels of learners (motivation) and learning. In order to prepare and to attract the notice of the students for the lesson, the researcher and gave general information, such as the objectives of the lesson.

e. *Ensuring a learning experience*

After the preparations and controls were completed, the instructor can start the teaching stage.

e. **The Result of Require Learner Participation**

In this step, the researcher write down the activities according to the product with time allocation each activity.

Topic 1

Table 6.1

<b>Time Allocation</b>	<b>Type of activity</b>	<b>Model of Exercise</b>
<b>10 minutes</b> Warming Up	Big group, Discussion.	Answer the question
<b>10 minutes</b>	Individual practice	Observing about match vocabulary
<b>10 minutes</b> Sound out	Individual practice	Listen and pronounce vocabulary
<b>30 minutes</b> Reading and answer question	Answer Questions	Questioning
<b>10 minutes</b>	Pair	Complete the blank dash
<b>20 minutes</b>	Group	Text structure
<b>15 minutes</b> Grammar review	Individual practice	Understand about using past verb
<b>25 minutes</b>	Group	Questioning
<b>10 minutes</b>	Individual practice	Complete sentence with the word in the box

<b>30 minutes</b> Speaking	Individual practice	Speak in front of the class
<b>10</b>	individual	Self reflection

Topic 2  
Table 6.2

<b>5 minutes</b> Starting up	Group	Observing
<b>15 minutes</b>	Individual practice	Match vocabulary
<b>15 minutes listening</b>	Individual practice	Listen and pronounce vocabulary
<b>30 minutes</b> Reading and question comprehension	Individual	Questioning
<b>15 minutes</b>	group	Fill in the blank
<b>20 minutes</b>	Individual	Text struture
<b>20 minutes</b> Grammar review	Individual	Understand about simple past tense
<b>15 minutes</b>	Pair	questioning
<b>25 minutes</b> <b>Speaking</b>	Group	Communicating
<b>10 minutes</b> Reflection	Individual	reflection

Topic 3  
Table 6.3

<b>15 minutes</b> Starting up	Pair or small group	Observe the picture and answer the question
<b>20 minutes</b> Vocabulary	Pair	Match the word with the Indonesian equivalent
<b>15 minutes</b> Sound out	Individual	Listen and pronounce
<b>20 minutes</b> Reading	Individual	Read Sultan Hasanuddin biography
<b>15 minutes</b>	Group	Make shot bio

15 minutes	Individual	Answer question
20 minutes Vocabulary	Individual	Complete the blank dash
20 minutes Text structure	Group	Complete chart
25 minutes Grammar rview	individual	Make sample of past tense (irregular verb)
25 minutes Role play	individual	Speak in front of class
35 minutes Reading	Individual	Read kartini's biography and answer the question
15 minutes Vocabulary	Individual	Match vocabulary with the meaning
20 minutes Writing	Individual	Make short biography
15 minutes Speaking	Individual	Speak in front of the class

## f. The Result of Evaluate and Revise

### a. *The Result of Development of Rubric for Expert and Teacher.*

This section presented some aspects about descriptive text about describing places. They included the systematic organization of material, systematic of English teaching, and systematic content of English. There is an answer score with criteria based on the Likert Scale as modified as follows;

#### 1. *The Criteria Score of Expert Rubric*

Find the highest score by

$$\begin{aligned}
 \text{Highest score} &= \text{Number of Validator} \times \text{Maximum Score} \\
 &= 3 \times 4 \\
 &= 12
 \end{aligned}$$

#### 2. *Determination of The Value of Validity by Means*

$$\text{Validity value} = \frac{\text{Number of scores obtained}}{\text{Maximum score}} \times 100.$$

In 100%

90-100 = Very Valid

80-89 = Valid

60-79 = Quite Valid

0-59 = Invalid

Provide an assessment of validity value with criteria such as the following:

Criteria	Expert 1	Expert 2	Expert 3	Total score	Validity Value	Validity
1	3	3	4	10	83.333	V
2	4	4	4	12	100	VV
3	4	4	4	12	100	VV
4	4	3	3	10	83.333	V
5	3	3	3	9	75	QV
6	4	4	4	12	100	VV
7	4	3	3	10	83.333	V
8	4	4	4	12	100	VV
9	3	4	3	10	83.333	V
10	3	3	3	9	75	QV
11	3	3	3	9	75	QV
12	4	4	4	12	100	VV
13	4	4	4	12	100	VV
14	4	4	4	12	100	VV
15	4	4	4	12	100	VV
16	3	4	4	11	91.67	VV
17	3	3	3	9	75	QV
18	4	4	4	12	100	VV
19	2	4	3	9	75	QV
20	4	4	4	12	100	VV
21	3	3	3	9	75	QV
22	3	3	3	9	75	QV

23	4	4	4	12	100	VV
24	4	4	4	12	100	VV
25	3	3	4	10	83.333	V
26	3	3	3	9	75	QV
27	4	4	4	12	100	VV
28	4	3	4	11	91.67	V
29	4	4	4	12	100	VV
30	3	3	3	9	75	QV
31	3	3	3	9	75	QV
32	4	4	4	12	100	VV
33	3	4	4	11	91.67	VV
34	3	3	3	9	75	QV
35	3	3	3	9	75	QV
36	3	3	3	9	75	QV
37	4	4	4	12	100	VV

The components of the teaching materials 3.7 and 4.7 competences that developed as a printed material already shown and checked by the expert and again to validate the learning materials expert used the instrument of learning material analysis. The learning material analysis used was the standard one, where there approximately four items marked then the printed material validated.

Moreover, the first item was the suitability of the materials with the standard competencies. Then, the expert her self marked that the learning materials in the printed material already suitable with the standard competencies. The second item was the breadth, depth, up to date, and accuracy of the teaching materials in every single meeting. The expert claimed that all the materials in were accurate and up to date since the source were strong and accurate. Further, the third item that marked was the sample of the learning materials should showed the factual knowledge, conceptual knowledge, as well as its procedure. The

expert claimed that the learning materials already showed what this item was strived for. The last item was the properness of the learning activity in every single meeting. Since the activities in the printed material were cleared and explained the step of the activity by using the scientific approaches, then the expert convinced that all the learning activities were proper. Finally, after all the items marked and resulted goods mark, the printed materials then claimed as valid.

b. *The Result of Development and Expert Judgment Suggestion*

Considering of the teaching materials that developed, the expert found some grammatical errors and misspelling words in the product especially in the instruction. The expert also told the researcher to use the simple language in the content of materials. In addition, the expert asked the researcher to give an example in some exercises. Forward, the expert said that the researcher should consider about the time allocation every activity.

**B. Discussion**

Curriculum is a variable that will significantly impact on decisions about designing materials for teaching. Many teachers are bound by a mandated curriculum defining the contents, skills, and values to be taught. Whether imposed at school or state level, a curriculum outlines the goals and objectives for the learners and the course of study. Whatever the curriculum, it is the teacher's responsibility to ensure that the goals and objectives of the overarching curriculum are kept close at the hand when designing materials (Nunan, 1988).<sup>13</sup> Furthermore, the curriculum in Indonesia already experienced several changes and the latest one was called 2013 Curriculum or abbreviated with K-13.

**1. The obstacles on implementing the K-13**

---

<sup>13</sup>Nunan. Principle in Materials Design. Post on 14 July 2014. Accessed on 27 October 2017. [https://prezi.com/\\_b1a5glfg-ab/principles-in-materials-design-nunan-1988/](https://prezi.com/_b1a5glfg-ab/principles-in-materials-design-nunan-1988/).

The government of the Republic of Indonesia represented by the Ministry of Education and Culture has stipulated that the new curriculum, K-13 should be implemented in all levels of education all over Indonesia starting from 2013-2014 academic year. This change, of course, result in a number of consequences for the stakeholders. One of the stakeholders that directly experience the consequences most is the teacher. Below are several obstacles on implementing the K-13:

- a. The teachers who have begun to feel convenient and be accustomed to with the implementation of the School-Based Curriculum (SBC), suddenly have to shift their mind and teaching practices to this new curriculum. (Abdul Muth'im, 2014)<sup>14</sup>
- b. The central government through Ministry of Education and Culture provided English textbook both for the teacher (teacher's book) and student (student's book) but the materials of the books were difficult to understand by the students.
- c. The main problem is that the teachers have to design the materials for teaching and learning process based on the syllabus that already arranged by the government.

## **2. Designing English Materials for Teaching Descriptive Text dealing with K-13**

In designing English Teaching Materials may range from one-off, single use items to extensive programs of work where the tasks and activities build on each other to create a coherent progression of skills, concepts, and language items. Moreover, in 2013 curriculum or K-13, it was arranged that the components of the materials should apply the syllabus, where core competences must be achieved. Furthermore, this research was done with a product called Module where arranged based on K-13 and based on the students' need.

---

<sup>14</sup>Abdul Muth'im, "Revitalization Of English Teacher Education: An Effort To Improve The Quality Of Students' Learning In English", *Articles* (English Educational Program Lambung Mangkurat University Banjarmasin Indonesia, 2014).

Furthermore, for the research question about need analysis the researcher found in systematic organization of materials that the students wanted materials from conversation and observation, and material with real example.

Ganjarsari found out from her survey on students of 7B class of SMP Wahid Hasyim Malang that the newest curriculum, 2013 Curriculum, which consists of many materials in one chapter that make the students to get bored. By her study, researcher conducted a research in developing the song to teach language components for the seventh graders of SMP Wahid Hasyim Malang that evidently can support the learning activity and improve students' mastery in vocabulary, pronunciation, and grammar.<sup>15</sup>

Moreover, in systematic organization of analyze learners of questionnaire, the researcher indicated that in learning English, particularly in learning adjective and noun materials was well-organized, understandable, full color, and real picture.

In addition, the result of evaluation of student's book analysis instrument by the expert, were well-defined goals. For instance, practice the useful expression, discussions, pairs, small group, and individual. The result from validation of teaching materials showed that the goals of product were clear and understandable. This module was hoped can help both the teachers and students in learning English especially about descriptive text materials.

---

<sup>15</sup>Ganjarsari. *Developing The Song To Teach Language Components for The Sevens Grades of Smp Wahid Hasyim Malang*. Thesis 2015.

## CHAPTER V

### CONCLUSIONS AND SUGGESTIONS

This chapter deal with conclusion of this research and suggestion for some people related to this research.

#### A. *Conclusions*

Product made by the researcher especially for historical event material are consisted of three units. Each activity is made with different time allocations in accordance with the considerations undertaken by the researcher but based on the number of hours that have been set in the existing syllabus.

Now days, the materials used at SMAN 16 Makassar was text book only that provided by the government as their source in teaching and learning process. So that many students found the difficulties in learning English. Therefore, the researcher developed material in this case historical event based on 2013 curriculum as the teaching and learning material for the teacher and students at SMAN 16 Makassar.

The product was developed based on the result of the analysis of the questionnaire that distributed to the students in tenth grade students at SMA Negeri 16 Makassar where the aim of the questionnaire was to know the students' general characteristic, entry competencies, and learning style. Based on try-out, the resercher concludes that the product giving satisfactory. Moreover, the material in the product more variety.

Based on the findings and discussions of the research that has been done, and are associated with the formulation of the research focus, it can be concluded that the systematic organization of developing historical event materials dealing with 2013 Curriculum already checked by the expert in order to validate the whole materials in a printed material and claimed that it was validated by the expert.

## B. *Suggestions*

This part refers to the suggestions for utilization of the product, and dissemination of the product. They were discussed on the following.

### 1. Utilization

This product is developed for Tenth Grade students. It can be used in English Language Teaching Department. Therefore, it is strongly recommended for the teachers who teach English subject to use this product as their primary reference.

### 2. Dissemination

Many ways can be done to disseminate this product. First, publishing for commercial purpose can be the best way to disseminate it because the publisher will work hard to sell it as much as possible. Second, calling a seminar or workshop can also be away to disseminate it. It means that it was promoted to the public who attend to the seminar. Finally, the internet is also one of the best alternatives to disseminate it. It can be uploaded either for commercial or free, and then we share its link to our friends, community, and groups using Facebook, Twitter, E-mail, and other social media.

## Bibliography

- Branch, Robert Maribe & Gustafson, Kent L. 2002. *Survei of Instructional Models*. New York: Syracuse University.
- Dardjowidjojo. *English teaching in Indonesia*. English Australia Journal 18 (1), 2230,2000.<http://karyailmiah.um.ac.id/index.php/disertasi/article/view/1312> (18 November 2016).
- Ganjarsari. *Developing The Song To Teach Language Components For The Seventh Grades of SMP Wahid Hasyim Malang*. Thesis.2015
- Gustafson, KL & Branch, RM 2002, *Instructional Development Models*, edk 4, Printed in the United States of America.
- Han, Lixin. “The use ASSURE model: Integrating Technology into Learning” University of Victoria
- Kaezar, Harvito. “Teknik Analisis Data.” post on 9 February 2016. accessed on 11 November. <http://harvithokzr.blogspot.co.id/2016/02/teknik-analisis-data.html>.2016.
- Khoir, Miftahul. *Developing English Learning Materials for Young Learners Based on Needs Analysis, Thesis*. Makassar: School of Graduate Studies, State Islamic University of Alauddin. 2015.
- Malik Ibrahim, Misykat. *Implementasi Kurikulum 2013 (Rekonstruksi Kompetensi, Revolusi pembelajaran dan Reformasi penilaian )*. Makassar: Alauddin University Press. 2014.
- Mangana, Veronica Alfira. *Developing Personal Introduction and Thing List Materials Dealing with 2013 Curriculum of the Seventh Grade in MTsN Balang-Balang*. Makassar: School of Graduate Studies, State Islamic University of Alauddin. 2016
- Muth'im, Abdul. *Revitalization Of English Teacher Education: An Effort To Improve The Quality Of Students' Learning In English. Articles* (English Educational Program Lambung Mangkurat University Banjarmasin Indonesia, 2014).
- Nunan. Principle in Materials Design. Post on 14 July 2014. Accessed on 27 October 2017. [https://prezi.com/\\_b1a5glfg-ab/principles-in-materials-design-nunan-1988/](https://prezi.com/_b1a5glfg-ab/principles-in-materials-design-nunan-1988/).
- Pengertian bahan ajar cetak, <https://eknologipendidikankita.wordpress.com/2012/09/16/pengertian-bahan-ajar-cetak/>.
- Purnamasari, Yohana Dian Ratna. *Developing English Learning Materials For Grade Students of Beauty Study Program. Thesis*. Yogyakarta: English Education Department Faculty of Language And Arts State University Of Yogyakarta. p7-8. 2015.

Utary, Sherly Yudistiya. *Pengembangan media E-book pada mata pelajaran bahasa inggris kelas X di SMA Negeri 2 padang panjang. Thesis.2014*





## APPENDICIES

UNIVERSITAS ISLAM NEGERI  
**ALAUDDIN**  
M A K A S S A R

## APPENDIX I

## RUBRIC FOR EXPERTS

No	Aspects	Component	Criteria	4	3	2	1
1.	Systematic Organization of Materials	Cover Design	The Cover is informative & attractive to the target learners				
		Font	The font is clear				
			The font types are consistent & readable				
		Spacing	The spacing is appropriate				
			The spacing is consistent				
		Pictures & Illustration	The picture are relevant to the content				
			The picture and Text are well balanced				
			the Illustrations are varied and attractive to learners				
		Organization of materials	The materials are organized attractively				
			The organization of material in the form of units is appropriate				
			The materials are organized in logically ordered tasks				
		Instructional objectives	The instructional objectives are clear				
			The instructional objectives are understandable				
			The instructional objectives ordered appropriately				
The instructional objectives reflect to the topic							
2.	Systematic English Teaching	Activities	The activities are attractive				
			The activities are motivated learners				
			The activities are varied in format				
	Systematic content of English	Example	The example are clear				
			The example are understandable				
			The example are too easy				
			The example are too difficult				
			The example help learners to understand the material				
		Topic	The topic are appropriate with the syllabus				
			The topic are develop attractively				

3.		The topic are relevant with the learners “Analyze learner”				
	Content of materials	The content of the materials is clear				
		The content of the materials is appropriate				
		The content of the materials is understandable				
		The content of the materials matches with the goals of the course				
		The content of the materials is matches the objectives of the course				
		The content of the materials is matches with the Curriculum 2013				
		The content of the materials are well-designed				
		The content of the materials is up-to-date				
		Language	The language used is appropriate with students’ English proficiency			
The language is clear						
The language is understandable						



COMMENT AND SUGGESTION:

.....

.....

.....

.....

TTD

( )

**APPENDIX II**  
**RUBRIC FOR TEACHERS**

No	Aspects	Component	Criteria	4	3	2	1
1.	Systematic Organization of Materials	Cover Design	The Cover is informative & attractive to the target learners				
		Font	The font is clear				
			The font types are consistent & readable				
		Spacing	The spacing is appropriate				
			The spacing is consistent				
		Pictures & Illustration	The picture are relevant to the content				
			The picture and Text are well balanced				
			the Illustrations are varied and attractive to learners				
		Organization of materials	The materials are organized attractively				
			The organization of material in the form of units is appropriate				
			The materials are organized in logically ordered tasks				
		Instructional objectives	The instructional objectives are clear				
			The instructional objectives are understandable				
			The instructional objectives ordered appropriately				
The instructional objectives reflect to the topic							
2.	Systematic English Teaching	Activities	The activities are attractive				
			The activities are motivated learners				
			The activities are varied in format				
	Systematic content of English	Example	The example are clear				
			The example are understandable				
			The example are too easy				
			The example are too difficult				
			The example help learners to understand the material				
		Topic	The topic are appropriate with the syllabus				
			The topic are develop attractively				

3.		The topic are relevant with the learners “Analyze learner”				
	Content of materials	The content of the materials is clear				
		The content of the materials is appropriate				
		The content of the materials is understandable				
		The content of the materials matches with the goals of the course				
		The content of the materials is matches the objectives of the course				
		The content of the materials is matches with the Curriculum 2013				
		The content of the materials are well-designed				
		The content of the materials is up-to-date				
	Language	The language used is appropriate with students’ English proficiency				
The language is clear						
The language is understandable						



COMMENT AND SUGGESTION:

.....

.....

.....

.....

TTD

( )

## APPENDIX III

## RUBRIC FOR THE STUDENTS IN TRY OUT

No	Aspek	Komponen	Kriteria	4	3	2	1
1.	Systematic Organization of Materials	Desain Sampul	Sampul informatif & menarik bagi peserta didik				
		Huruf	Penggunaan jenis huruf jelas				
			Penggunaan ukuran huruf sesuai & terbaca				
		Jarak/Spasi	Spasi tepat				
			Spasi konsisten				
		Gambar& Ilustrasi	Gambar ilustrasi relefan dengan Materi				
			Gambar Ilustrasi & teks seimbang				
			Gambar ilustrasi bervariasi dan menarik bagi peserta didik				
		Organisasi Materi	Organisasi materi menarik				
			Organisasi materi dalam bentuk unit yang sesuai				
			Materi terorganisasi dalam perintah tugas yang logis				
		Tujuan Intruksional	Tujuan instruksional jelas				
			Tujuan instruksional dapat dimengerti				
			Tujuan instruksional memerintahkan secara tepat				
			Tujuan instruksional mencerminkan topik				
		2.	Systematic English Teaching	Kegiatan	Kegiatan menarik		
Kegiatan memotivasi peserta didik							
Format kegiatan bervariasi							
3.	Systematic content of English	Contoh	Contoh yang jelas				
			Contoh dapat dimengerti				
			Contoh terlalu mudah				
			Contoh terlalu sulit				
			Contoh membantu peserta didik untuk memahami materi				
Topik	Topik sesuai dengan silabus						
	Topic dikembangkan dengan menarik						

			Topic dikembangkan sesuai dengan hasil analisa konteks siswa “Analyze Learner”				
		Isi materi	Isi materi jelas				
			Isi materi tepat				
			Isi materi dapat dimengerti				
			Isi materi sesuai dengan sasaran				
			Isi materi sesuai dengan tujuan				
			Isi materi sesuai dengan kurikulum 2013				
			Isi materi dirancang dengan baik				
			Isi materi yang up-to-date				
4.		Bahasa	Bahasa yang di gunakan sesuai dengan kemampuan bahasa inggris siswa				
			Bahasa jelas				
			Bahasa dapat dimengerti				

Adapted from Khoir (2014)



COMMENT AND SUGGESTION:

.....

.....

.....

UNIVERSITAS ISLAM NEGERI

ALAUDDIN

MAKASSAR

TTD

( )

APPENDIX IV  
DOCUMENTATION







### CURRICULUM VITAE



The writer, Nur Alisah was born on November 4<sup>th</sup> 1994 in Bulukumba, South Sulawesi. She is the third child of Adi Putra Darmawan and Jumrah.

In 2000, she started her education in Elementary school, SD No.93 Marana and graduated in 2006, she continued her study in MTS Bingkarongo and graduated in 2009. Then she continued her study in Senior High school, SMAN 10 Bulukumba and graduated in 2013. In the following years, she continued her study at State Islamic University (UIN) Alauddin Makassar. She was majoring in English Education Departement in Tarbiyah and Teaching Science Faculty started 2013 until 2017.

Besides a student at the University, she was also active in some organizations they are United English Forum (UEF), Student's Association of English Departement, and Himpunan Mahasiswa Islam (HmI).